Situation Report #529



2,549.3

148

0

7

59

4

55

COVID-19 Cases attributed to

Variant of Concern (VOC)

Number of samples successfully

sequenced 603

Navajo Nation Dikos Ntsaaígíí-19 (COVID-19)

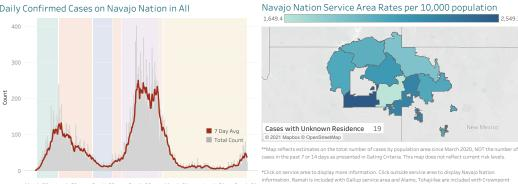
Last Updated: August 23, 2021

## Navajo Nation Residents

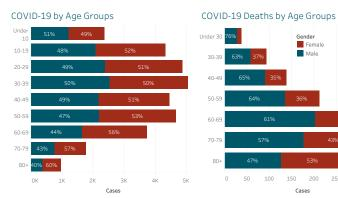
Total Confirmed Cases <sup>1</sup>	Total Recovered <sup>4</sup>	Total Confirmed Deaths <sup>5</sup>							
32,276 New Cases from Last Update: 24	30,539	1,397 Death(s) Reported: 0							
Total Tests Completed <sup>2</sup>	Total Positive Tests <sup>3</sup>	Total Negative Tests							
307,375	41,392	252,045							
Service Area Confirmed Cases									

Bordertown	Chinle	Crownpoint	Fort Defiance	Gallup	Kayenta	Shiprock	Tuba City	Winslow
9,122	5,884	3,102	3,846	5,131	2,867	5,459	3,912	2,056

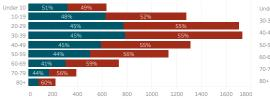




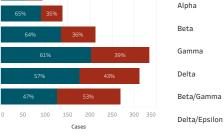
Mar 1, 20 Jun 1, 20 Sep 1, 20 Dec 1, 20 Mar 1, 21 Jun 1, 21 Sep 1, 21 service area.



## Bordertown COVID-19 by Age Groups



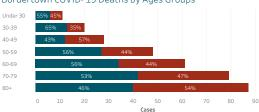
Cases



Gender

Female

Male



Bordertown COVID- 19 Deaths by Ages Groups

19

L multiple tests per lo merod is same monutabas mare used test periodes.
3.Includes bordertown
4.The recovery number has been revised to improve estimates on the number of cases who survived the initial COVID-19 illness and are no longer contagious.
Data is updated Monday- Fridagy
5.COVID deaths are those confirmed cases reported to the State of Arizona, New Maxico and Utah who have a death certificate meeting their case definition for a COVID death and notification can take several months. It is in

80-

Data reflects cases reported of the previous day.

Data is reported by the Navajo Epidemiology Center at different times throughout the we Please note the last updated date.

Cases - Meets confirmatory laboratory evidence

Date is based on notification by states.

In a user a provided bit for endport open unnet to internet to internet of the second of the second