Situation Report #532



2,558.0

59

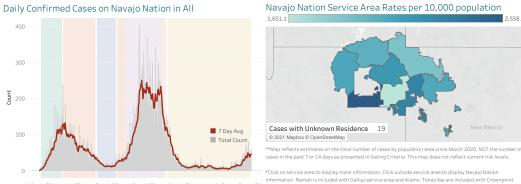
9

187

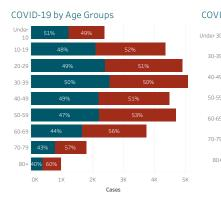
Navajo Nation Dikos Ntsaaígíí-19 (COVID-19)

Last Updated: August 26, 2021 Navajo Nation Residents Total Confirmed Cases<sup>1</sup> Total Recovered Total Confirmed Deaths 32,430 30,633 1,400 55 New Cases from Last Update: Death(s) Reported: 1 Total Tests Completed<sup>2</sup> Total Positive Tests<sup>3</sup> Total Negative Tests 254,804 310,657 41,623 Service Area Confirmed Cases

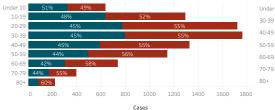
Bordertown	Chinle	Crownpoint	Fort Defiance	Gallup	Kayenta	Shiprock	Tuba City	Winslow
9,232	5,924	3,109	3,850	5,163	2,872	5,487	3,943	2,063

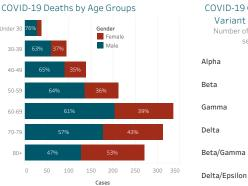


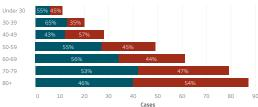
Mar 1, 20 Jun 1, 20 Sep 1, 20 Dec 1, 20 Mar 1, 21 Jun 1, 21 Sep 1, 21 service area.



## Bordertown COVID-19 by Age Groups







3.Includes bordertown 4.The recovery number has been revised Data is updated Monday - Friday 5.COVID deaths are those confirmed cas

50

Data is reported by the Navajo Epidemiology Center at different times throughout the w Please note the last updated date.

Cases - Meets confirmatory laboratory evidence

Date is based on notification by states.

accuracy and reliability of the data, however, the data is provided "as is" without warranty of any kind. NDOH/NEC disclaims any responsibility as to the quality, accuracy, reliability, timeliness, usefulness or completeness or data or information as provided. Data should not be used as advice or be a substitute for specific advice from a professional. Please be aware that the data may contain errors in collection, analysis and representation and ma

## COVID-19 Cases attributed to

Variant of Concern (VOC) Number of samples successfully sequenced 761 155 0 7

## Bordertown COVID- 19 Deaths by Ages Groups