Situation Report #537



2,565.4

0

7

59

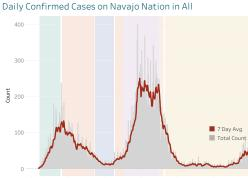
9

Navajo Nation Dikos Ntsaaígíí-19 (COVID-19)

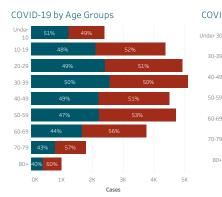
Last Updated: August 31, 2021 Navajo Nation Residents Total Confirmed Cases¹ Total Recovered Total Confirmed Deaths 30,902 32,600 1,403 54 Death(s) Reported: $\mathbf{0}$ New Cases from Last Update: Total Tests Completed² Total Positive Tests³ Total Negative Tests 258,710 314,907 41,923 Service Area Confirmed Cases

Crownpoint Fort Defiance Gallup Tuba City Bordertown Chinle Winslow Kayenta Shiprock 9,369 5,198 2,883 5,520 2,069 5,951 3,129 3,866 3,965

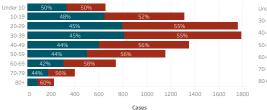
1,657.9



Mar 1, 20 Jun 1, 20 Sep 1, 20 Dec 1, 20 Mar 1, 21 Jun 1, 21

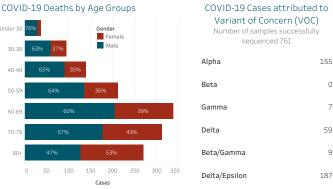


Bordertown COVID-19 by Age Groups





Navajo Nation Service Area Rates per 10,000 population



Under 30 55% 45% 30-39 40-49 50-59 60-69 70-79 20 30 40 50 60 70 80 90 Cases

Bordertown COVID- 19 Deaths by Ages Groups

80

2. Moltiple tests per formed on sam 3. Includes bordertown 4. The recovery number has been re Data is updated Monday - Friday 5.COVID deaths are those confirme

Data is reported by the Navajo Epidemiology Center at different times throughout the v Please note the last updated date.

Cases - Meets confirmatory laboratory evidence

Date is based on notification by states.

accuracy and reliability of the data, however, the data is provided "as is" without warranty of any kind. NDOH/NEC disclaims any responsibility as to the quality, accuracy, reliability, timeliness, usefulness or completeness or data or information as provided. Data should not be used as advice or be a substitute for specific advice from a professional. Please be aware that the data may contain errors in collection, analysis and representation and ma