Situation Report #545



Navajo Nation Dikos Ntsaaígíí-19 (COVID-19)

Last Updated: September 8, 2021

Navajo Nation Residents

Total Confirmed Cases ¹	Total Recovered ⁴	Total Confirmed Deaths ⁵						
33,055 New Cases from Last Update: 45	31,271	1,417 Death(s) Reported: 3						
Total Tests Completed ²	Total Positive Tests ³	Total Negative Tests						
321,986	42,451	264,541						
Service Area Confirmed Cases								

Bordertown	Chinle	Crownpoint	Fort Defiance	Gallup	Kayenta	Shiprock	Tuba City	Winslow
9,751	6,031	3,193	3,963	5,261	2,912	5,575	4,020	2,081





Navajo Nation Service Area Rates per 10,000 population 2,580.3 1,699.5



*Click on service area to display more information. Click outside service area to display Navajo Nation information. Ramah is included with Gallup service area and Alamo, Tohajiilee are included with Crownpoint Sep 1, 21 service area.

COVID-19 Cases attributed to

Variant of Concern (VOC)

Number of samples successfully

sequenced 952

155

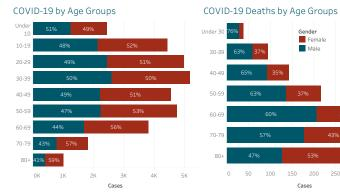
0

8

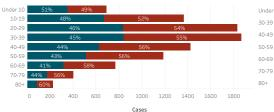
287

6

142



Bordertown COVID-19 by Age Groups



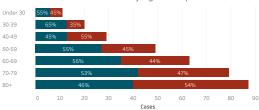


50 100 150 200 250 300 350 Delta/Epsilon Cases

Gender

Female

Male



Alpha

Beta

Gamma

Bordertown COVID- 19 Deaths by Ages Groups

L multiple tests per lo meet of same monutains mere test per location and test per lo

Data is reported by the Navajo Epidemiology Center at different times throughout the we Please note the last updated date.

Cases - Meets confirmatory laboratory evidence

Date is based on notification by states.

In a user a provided bit ty of the data is provided of as is servided as a provided of a set of the set of the