Situation Report #547



2,083

2,582.8

155

0

8

287

6

142

Navajo Nation Dikos Ntsaaígíí-19 (COVID-19)

Last Updated: September 10, 2021

Navajo Nation Residents

Total Confirmed Cases ¹			Total Recovered ⁴			Total Confirmed Deaths ⁵		
	33,146 om Last Update:	41		31,368		De	1,418 eath(s) Reported: 0	
Total Tests Completed ²			Total Positive Tests ³			Total Negative Tests		
324,588			42,606			266,563		
Service Area Confirmed Cases								
Bordertown	Chinle	Crownpoint	Fort Defiance	Gallup	Kayenta	Shiprock	Tuba City	Winslow

1,702.1

Gender

Female

Male

Cases

9,899 6.043 3,208 3,969 5,272 2,916



Navajo Nation Service Area Rates per 10,000 population

5,603

4.033

COVID-19 Cases attributed to

Variant of Concern (VOC)

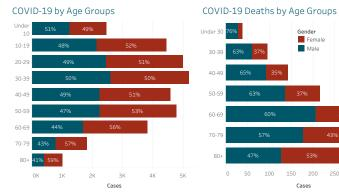
Number of samples successfully

sequenced 952

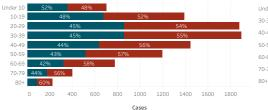


*Click on service area to display more information. Click outside service area to display Navajo Nation information. Ramah is included with Gallup service area and Alamo, Tohajiilee are included with Crownpoint

Sep 1, 21 service area



Bordertown COVID-19 by Age Groups





Alpha

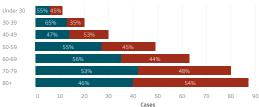
Beta

Gamma

Delta/Epsilon

Bordertown COVID- 19 Deaths by Ages Groups

200 250 300 350



80-

50 100 150

A. Michigan execution of the original and the originand and the original and the original and the original and the origi

Data is reported by the Navajo Epidemiology Center at different times throughout the w Please note the last updated date.

Cases - Meets confirmatory laboratory evidence

Date is based on notification by states.

accuracy and reliability of the data, however, the data is provided "as is" without warranty of any kind. NDDH/NEC disclaims any responsibility as to the quality, accuracy, reliability, timeliness, usefulness or completeness of data or information as provided. Data should not be used as advice or be a substitute for specific advice from a professional. Please be aware that the data may contain errors in collection, analysis and representation and ma