

Situation Report #548

Navajo Nation Dikos Ntsaaígíí-19 (COVID-19)



Last Updated: September 11, 2021

Navajo Nation Residents

Total Confirmed Cases ¹	Total Recovered ⁴	Total Confirmed Deaths ⁵		
33,199 New Cases from Last Update: 42	31,423	1,419 Death(s) Reported: 1		
Total Tests Completed ²	Total Positive Tests ³	Total Negative Tests		
324,588	42,606	266,563		
	Service Area Confirmed Cases			

Bordertown	Chinle	Crownpoint	Fort Defiance	Gallup	Kayenta	Shiprock	Tuba City	Winslow	
9.931	6.047	3.214	3.970	5.279	2.919	5.619	4.048	2.084	

COVID-19 Deaths by Age Groups

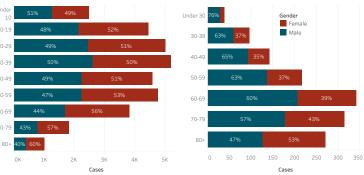
Daily Confirmed Cases on Navajo Nation in All 400 200 Cases with Unknown Residence 19 7 Day Avg 100 Mar 1, 20 Jun 1, 20 Sep 1, 20 Dec 1, 20 Mar 1, 21 Jun 1, 21 Sep 1, 21



**Map reflects estimates on the total number of cases by population area since March 2020, NOT the number of cases in the past 7 or 14 days as presented in Gating Criteria. This map does not reflect current risk levels.


*Click on service area to display more information. Click outside service area to display Navajo Nation information. Ramah is included with Gallup service area and Alamo, Tohajiilee are included with Crownpoint

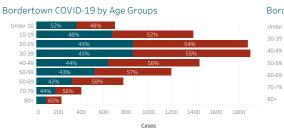
COVID-19 by Age Groups

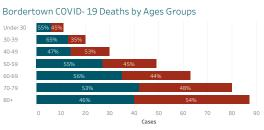


COVID-19 Cases attributed to Variant of Concern (VOC) Number of samples successfully

sequenced 952







Cases - Meets confirmatory laboratory evidence