

Situation Report #551

Navajo Nation Dikos Ntsaaígíí-19 (COVID-19)



Last Updated: September 14, 2021

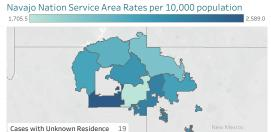
Navajo Nation Residents

Total Confirmed Cases ¹	Total Recovered ⁴	Total Confirmed Deaths ⁵
33,290 New Cases from Last Update: 50	31,579	1,421 Death(s) Reported: 2
Total Tests Completed ²	Total Positive Tests ³	Total Negative Tests
327,744	42,876	269,631

Service Area Confirmed Cases

Bordertown	Chinle	Crownpoint	Fort Defiance	Gallup	Kayenta	Shiprock	Tuba City	Winslow	
10.066	6.057	3.242	3.977	5.283	2.927	5.636	4.061	2.088	

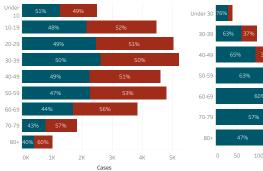
Daily Confirmed Cases on Navajo Nation in All 400 200 7 Day Avg Mar 1, 20 Jun 1, 20 Dec 1, 20 Mar 1, 21 Jun 1, 21



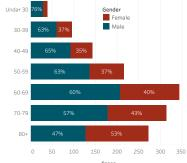
**Map reflects estimates on the total number of cases by population area since March 2020, NOT the number of cases in the past 7 or 14 days as presented in Gating Criteria. This map does not reflect current risk levels.

*Click on service area to display more information. Click outside service area to display Navajo Nation information. Ramah is included with Gallup service area and Alamo, Tohajiilee are included with Crownpoint

COVID-19 by Age Groups



COVID-19 Deaths by Age Groups

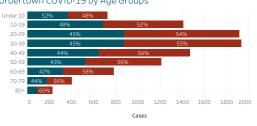


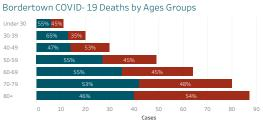
COVID-19 Cases attributed to Variant of Concern (VOC)

Number of samples successfully sequenced 1073



Bordertown COVID-19 by Age Groups





Cases - Meets confirmatory laboratory evidence