

Situation Report #552

Navajo Nation Dikos Ntsaaígíí-19 (COVID-19)



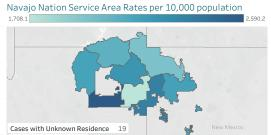
Last Updated: September 15, 2021

Navajo Nation Residents

Total Confirmed Cases ¹	Total Recovered ⁴	Total Confirmed Deaths 5		
33,338 New Cases from Last Update: 45	31,574	1,426 Death(s) Reported: 5 Total Negative Tests		
Total Tests Completed ²	Total Positive Tests ³			
328,584	42,937	270,122		
	Service Area Confirmed Cases			

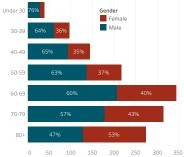
Bordertown	Chinle	Crownpoint	Fort Defiance	Gallup	Kayenta	Shiprock	Tuba City	Winslow
10,079	6,065	3,245	3,983	5,290	2,930	5,644	4,073	2,089

Daily Confirmed Cases on Navajo Nation in All 400 200 7 Day Avg Mar 1, 20 Jun 1, 20 Sep 1, 20 Dec 1, 20 Mar 1, 21 Jun 1, 21



**Map reflects estimates on the total number of cases by population area since March 2020, NOT the number of cases in the past 7 or 14 days as presented in Gating Criteria. This map does not reflect current risk levels.


*Click on service area to display more information. Click outside service area to display Navajo Nation information. Ramah is included with Gallup service area and Alamo, Tohajiilee are included with Crownpoint



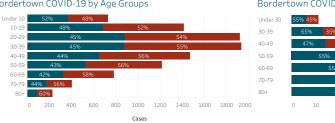
COVID-19 Deaths by Age Groups

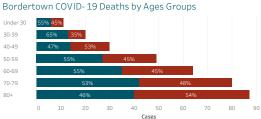
COVID-19 Cases attributed to Variant of Concern (VOC)

Number of samples successfully sequenced 1073



Bordertown COVID-19 by Age Groups





COVID-19 by Age Groups

Cases - Meets confirmatory laboratory evidence