Situation Report #558



## Navajo Nation Dikos Ntsaaígíí-19 (COVID-19)

Last Updated: September 21, 2021

## Navajo Nation Residents

Total Confirmed Cases <sup>1</sup>	Total Recovered <sup>4</sup>	Total Confirmed Deaths <sup>5</sup>						
33,584 New Cases from Last Update: 36	31,842	1,431 Death(s) Reported: 0						
Total Tests Completed <sup>2</sup>	Total Positive Tests <sup>3</sup>	Total Negative Tests						
331,569	43,270	272,709						
Service Area Confirmed Cases								

Bordertown	Chinle	Crownpoint	Fort Defiance	Gallup	Kayenta	Shiprock	Tuba City	Winslow
10,268	6,120	3,275	3,990	5,342	2,942	5,691	4,098	2,107

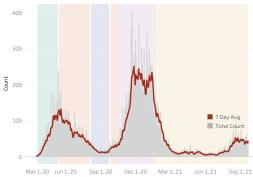
Gender

Female

150 200 250 300

Male







\*Click on service area to display more information. Click outside service area to display Navajo Nation information. Ramah is included with Gallup service area and Alamo, Tohajiilee are included with Crownpoint service area.

Alpha

Beta

Gamma

Delta

Beta/Gamma

Delta/Epsilon

COVID-19 Cases attributed to

Variant of Concern (VOC)

Number of samples successfully

sequenced 1073

156

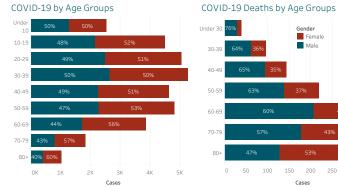
0

8

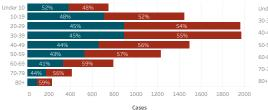
398

6

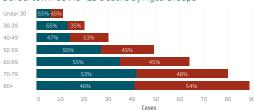
142



## Bordertown COVID-19 by Age Groups



## 350 Cases Bordertown COVID- 19 Deaths by Ages Groups



L multiple tests per lo meet of same monutains mere test per location and test per lo

80-

50 100

Data reflects cases reported of the previous day.

Data is reported by the Navajo Epidemiology Center at different times throughout the we Please note the last updated date.

Cases - Meets confirmatory laboratory evidence

Date is based on notification by states.

In a user a provided bit ty of the data is provided of as is servided as a provided of a set of the set of the