

### Situation Report #560

# Navajo Nation Dikos Ntsaaígíí-19 (COVID-19)



Last Updated: September 23, 2021

## Navajo Nation Residents

Total Confirmed Cases <sup>1</sup>	Total Recovered <sup>4</sup>	Total Confirmed Deaths⁵		
33,682 New Cases from Last Update: 45	31,852	1,437 Death(s) Reported: 1		
Total Tests Completed <sup>2</sup>	Total Positive Tests <sup>3</sup>	Total Negative Tests		
333,852	43,459	274,334		

### Service Area Confirmed Cases

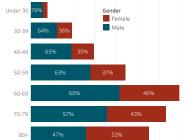
Bordertown	Chinle	Crownpoint	Fort Defiance	Gallup	Kayenta	Shiprock	Tuba City	Winslow
10,311	6,135	3,286	3,994	5,352	2,951	5,704	4,131	2,110

# Daily Confirmed Cases on Navajo Nation in All 400 200 7 Day Avg Mar1,20 Jun1,20 Sep 1, 20 Dec 1, 20 Mar 1, 21 Jun 1, 21 Sep 1, 21



\*\*Map reflects estimates on the total number of cases by population area since March 2020, NOT the number of cases in the past 7 or 14 days as presented in Gating Criteria. This map does not reflect current risk levels.

\*Click on service area to display more information. Click outside service area to display Navajo Nation information. Ramah is included with Gallup service area and Alamo, Tohajiilee are included with Crownpoint



200 250 300

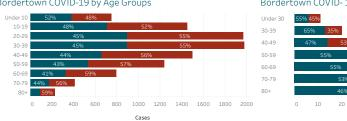
COVID-19 Deaths by Age Groups

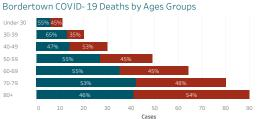
100 150



Alpha 156 Beta Gamma 8 406 Delta Beta/Gamma 6 Delta/Epsilon 142







COVID-19 by Age Groups

Cases - Meets confirmatory laboratory evidence