Situation Report #561



2,621.2

156

0

8

406

6

142

Navajo Nation Dikos Ntsaaígíí-19 (COVID-19)

Last Updated: September 24, 2021

Navajo Nation Residents

Total Confirmed Cases ¹	Total Recovered ⁴	Total Confirmed Deaths⁵						
33,722 New Cases from Last Update: 40	31,928	1,439 Death(s) Reported: 2						
Total Tests Completed ²	Total Positive Tests ³	Total Negative Tests						
334,605	43,527	274,941						
Service Area Confirmed Cases								

Bordertown	Chinle	Crownpoint	Fort Defiance	Gallup	Kayenta	Shiprock	Tuba City	Winslow
10,322	6,143	3,292	4,001	5,354	2,954	5,712	4,133	2,114



Navajo Nation Service Area Rates per 10,000 population





service area.

Alpha

Beta

Gamma

Delta

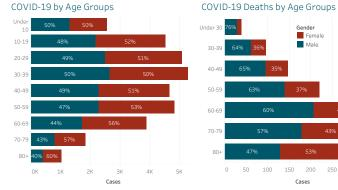
Delta/Epsilon

COVID-19 Cases attributed to

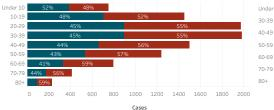
Variant of Concern (VOC)

Number of samples successfully

sequenced 1082



Bordertown COVID-19 by Age Groups



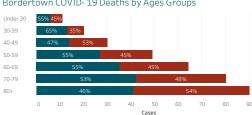


50 100 150 200 250 300 350 Cases

Gender

Female

Male



Bordertown COVID- 19 Deaths by Ages Groups

L multiple tests per lo meet of same monutains mere test per location and test per lo

80-

Data reflects cases reported of the previous day.

Data is reported by the Navajo Epidemiology Center at different times throughout the we Please note the last updated date.

Cases - Meets confirmatory laboratory evidence

Date is based on notification by states.

In a user as provided by the webpy degen unnet to intern to internet on the second of the second of