

Situation Report #562

Navajo Nation Dikos Ntsaaígíí-19 (COVID-19)



Last Updated: September 25, 2021

Navajo Nation Residents

Total Confirmed Cases ¹	Total Recovered ⁴	Total Confirmed Deaths ⁵		
33,744 New Cases from Last Update: 22	31,972	1,439 Death(s) Reported: 0		
Total Tests Completed ²	Total Positive Tests ³	Total Negative Tests		
334,605	43,527	274,941		

Service Area Confirmed Cases

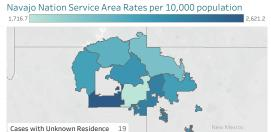
Bordertown	Chinle	Crownpoint	Fort Defiance	Gallup	Kayenta	Shiprock	Tuba City	Winslow
10,325	6,144	3,298	4,003	5,360	2,956	5,714	4,136	2,114

Daily Confirmed Cases on Navajo Nation in All 400 200 7 Day Avg

Dec 1, 20

Mar 1, 21

Sep 1, 20

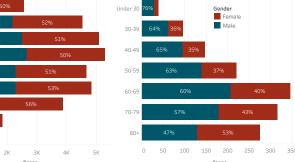


**Map reflects estimates on the total number of cases by population area since March 2020, NOT the number of cases in the past 7 or 14 days as presented in Gating Criteria. This map does not reflect current risk levels.

*Click on service area to display more information. Click outside service area to display Navajo Nation information. Ramah is included with Gallup service area and Alamo, Tohajiilee are included with Crownpoint

COVID-19 by Age Groups

Mar1,20 Jun1,20



Sep 1, 21

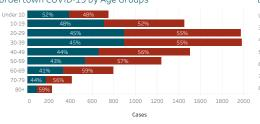
COVID-19 Deaths by Age Groups

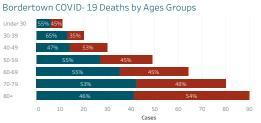
COVID-19 Cases attributed to Variant of Concern (VOC)

Number of samples successfully sequenced 1082



Bordertown COVID-19 by Age Groups





Cases - Meets confirmatory laboratory evidence