Situation Report #565



Navajo Nation Dikos Ntsaaígíí-19 (COVID-19)

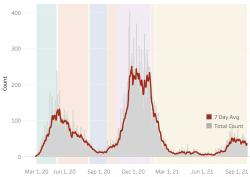
Last Updated: September 28, 2021

Navajo Nation Residents

Total Confirmed Cases ¹	Total Recovered ⁴	Total Confirmed Deaths ⁵					
33,840 New Cases from Last Update: 37	32,121	1,442 Death(s) Reported: 0					
Total Tests Completed ²	Total Positive Tests ³	Total Negative Tests					
336,735	43,772	276,859					
Service Area Confirmed Cases							

Bordertown	Chinle	Crownpoint	Fort Defiance	Gallup	Kayenta	Shiprock	Tuba City	Winslow
10,343	6,156	3,304	4,021	5,368	2,963	5,740	4,150	2,119





2,627.4 1,724.4

Navajo Nation Service Area Rates per 10,000 population



COVID-19 Cases attributed to

156

0

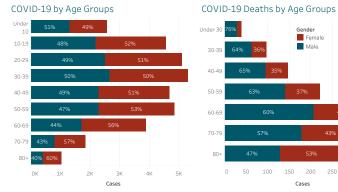
8

406

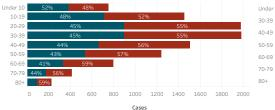
6

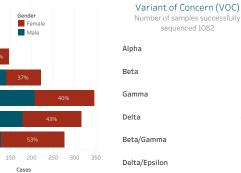
142

*Click on service area to display more information. Click outside service area to display Navajo Nation information. Ramah is included with Gallup service area and Alamo, Tohajiilee are included with Crownpoint service area.

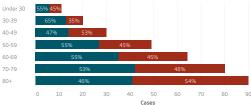


Bordertown COVID-19 by Age Groups





Bordertown COVID- 19 Deaths by Ages Groups



L multiple tests per lo merod is same monutabas mare used test periodes.
3.Includes bordertown
4.The recovery number has been revised to improve estimates on the number of cases who survived the initial COVID-19 illness and are no longer contagious.
Data is updated Monday- Fridagy
5.COVID deaths are those confirmed cases reported to the State of Arizona, New Maxico and Utah who have a death certificate meeting their case definition for a COVID death and notification can take several months. It is in

50 100

Data is reported by the Navajo Epidemiology Center at different times throughout the we Please note the last updated date.

Cases - Meets confirmatory laboratory evidence

Date is based on notification by states.

In a user a provided bit ty of the data is provided of as is servided as a provided of a set of the set of the