

# **COVID-19 Contact Tracing**

Reporting Period: December 13-19

## **Contact Tracing Program Performance**

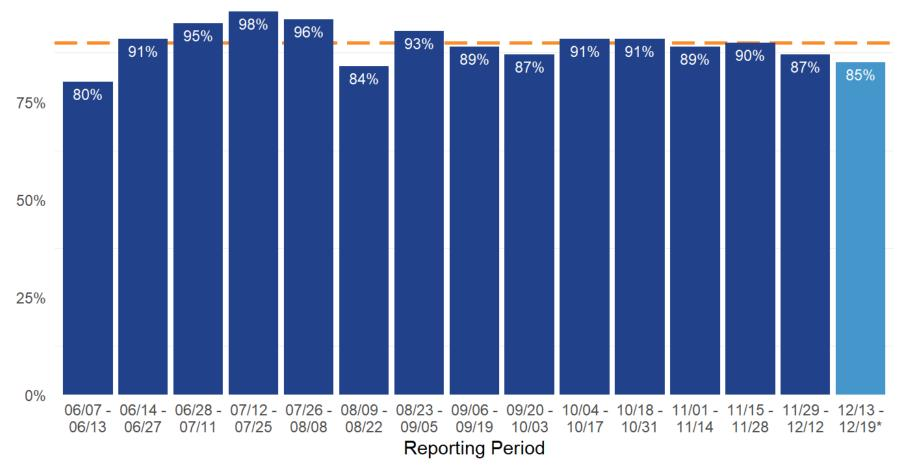
Program Goals	Cumulative Results	This Reporting Period
90%	88%	85.2%
of all cases reached	of all cases reached	of all cases reached
75%	76%	76.8%
of all cases complete intake	of all cases complete intake	of all cases complete intake
75%	63%	62.7%
of all contacts complete intake	of all contacts complete intake	of all contacts complete intake





#### **Cases Reached**

Goal: >90%

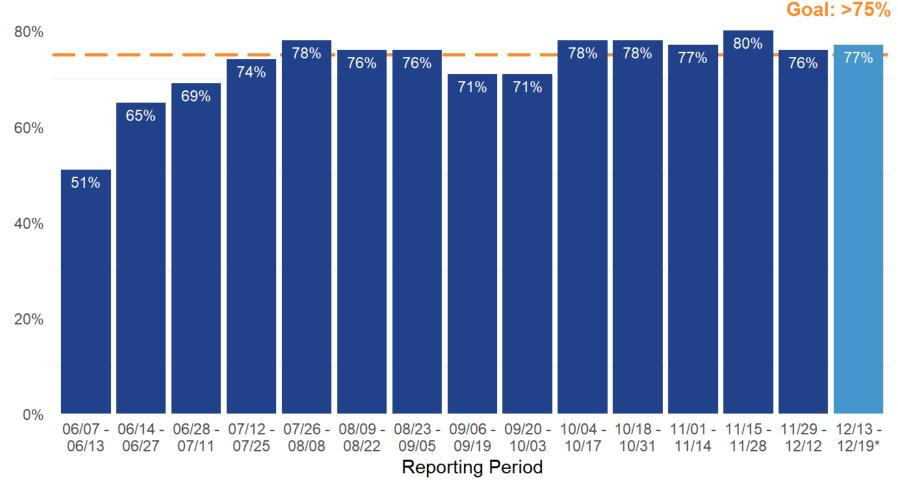


Includes symptomatic cases in reported total cases number \*One-week reporting period





### **Cases Completing Intake**



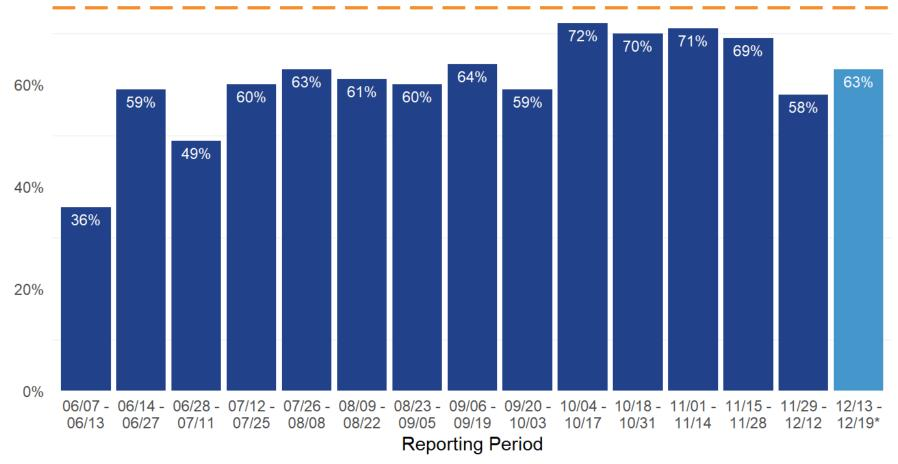
Includes symptomatic cases in reported total cases number \*One-week reporting period





## **Contacts Completing Intake**

Goal: >75%



Contacts include only close contacts collected during the Contact Tracing process \*One-week reporting period





#### **Isolation and Quarantine Compliance**

98%

97%

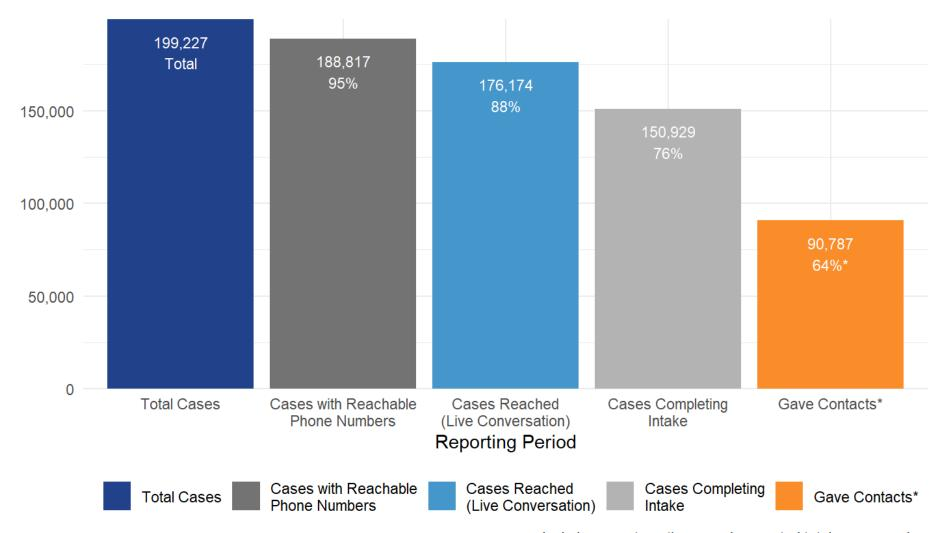
Cases who report having NOT left their home since last time they spoke with us

Contacts who report having NOT left their home since last time they spoke with us





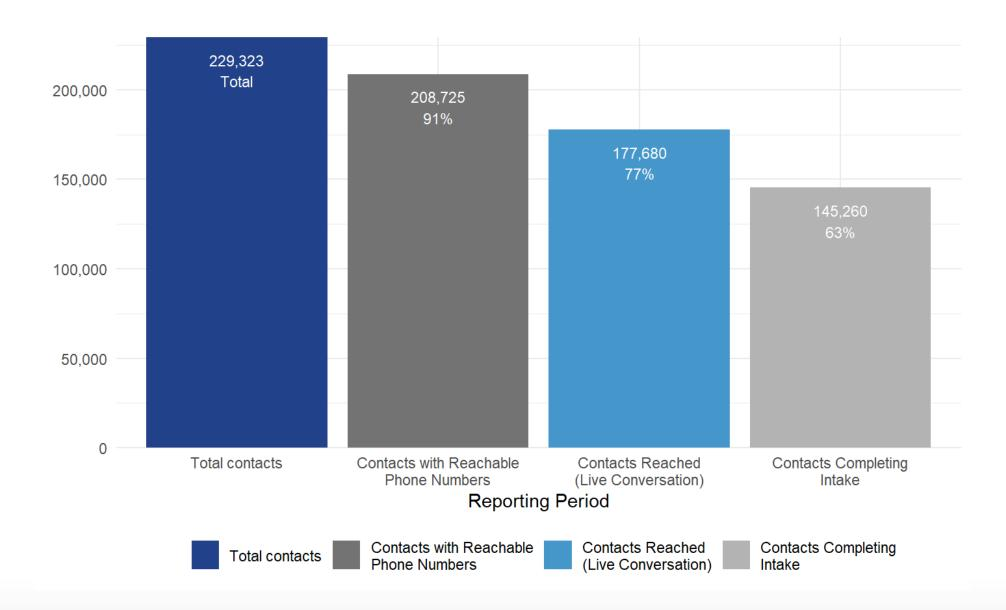
#### Cumulative Progress: COVID-19 Cases







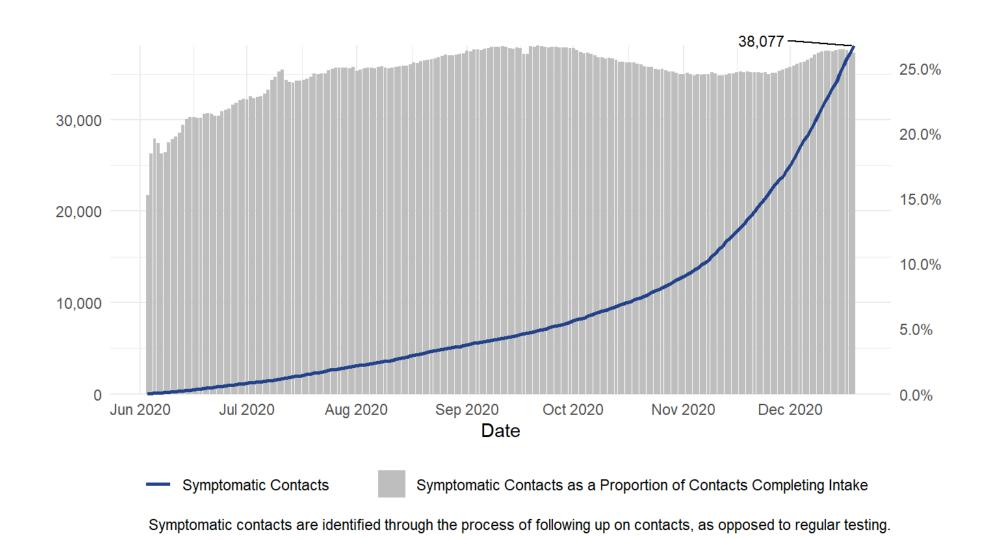
#### **Cumulative Progress: Contacts**







#### **Cumulative Symptomatic Contacts**







### Resource Navigator Referrals

93,115

85,406

Referrals Received

Referrals Completed

From 6/1 to 12/19. A completed referral indicates that we reached the person and connected them to services. A referral is marked not completed if we were unable to reach them after three attempts. A person may be referred to Resource Navigators more than once.



#### **Hotel Guests**



Total number of individuals from all sources who have safely separated in the hotel program, 6/1-12/19.

