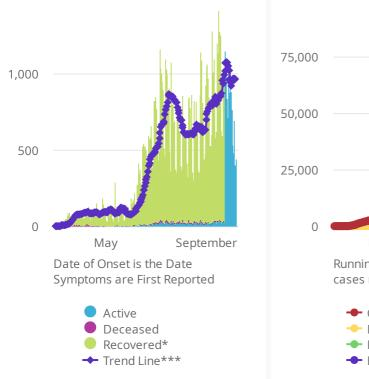
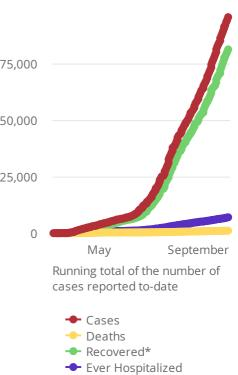
COVID-19 Cases - Main Page

OK Summ Cases Updat 2020-10-08 Source: OK G	↑ 1,21	1,085 ↑ 10 _{DoD*}	↑ 124 D	81,2 ↑ 1,0
		0.9% do		
US Summ Cases Updat 2020-10-07 Source: John	↑ 50,3	US Deaths 211,8 ↑ 915 d 0.4% do	↑ 1,92	2,99 ↑ 47,

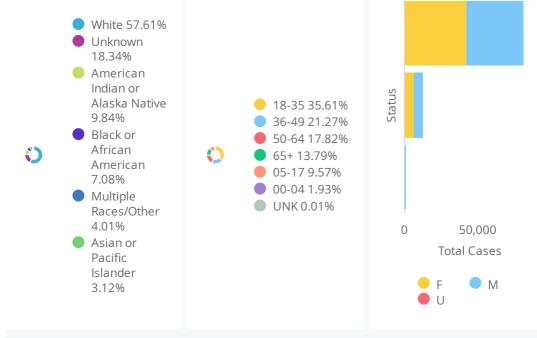
Oklahoma Case Status by ...





Oklahoma Cumulative Cas...

Oklahoma Total ... Oklahoma Total ... Oklahoma Total ...



View Data by County	View Data by City	View Data by Zip
View Data for Cases	View Data for Deaths	View Data for Recoveries
Symptom Tracker	Personal Protective and Hospital Equipment	OSDH District Breakout
View Data by County and Duration Filters	View Data Downloads	

DoD* indicate the delta († \downarrow) or rate of change (%) over the past 24 hours only.

**Data shown are preliminary and subject to change as additional information is obtained.

Race/Ethnicity containing missing data is bucketed into the unknown category.

*Recovered: currently not hospitalized or deceased and 14 days after onset/report. Recoveries calculated beginning on 4/6/2020.

Trend Line*** is a 7 day rolling average of the number of the cases by date of symptom onset or positive test result for asymptomatic cases.

A 7 day lag has been applied to the trend line based on information collected to-date for the week of 5/3 and 5/9 where within 7 days of onset date 90% of the cases had been reported.

**** The purpose of publishing aggregated statistical COVID-19 data through the OSDH Dashboard, the Everything Order Papert and the Weakly Epidemiology and Support is to support the