

Search

<u>Colorado COVID-19 Updates</u> > Case data

Case data

| Home | |
|--------------------------------------|---|
| About COVID-19 | > |
| Do you have symptoms? | > |
| Stay home except for essential needs | > |
| Prevention & community spread | > |
| Schools, workplaces & the community | |
| LPHAs and health care providers | > |
| General Questions and Answers | |
| Communication resources | > |
| Laboratory services (external link) | |
| State recovery & assistance | > |
| Blog | |
| Data | > |

Data is updated daily by about 4 p.m. and includes cases reported through the previous day. This reporting gap gives our epidemiologists time to review the data and improve the accuracy. Due to this delay, our numbers may be different than what is being reported by local public health departments. As cases continue to be investigated the data in this report is subject to change.

Colorado Case Summary (Updated 4/6/20 at 4:00 p.m.)

Note: This summary only includes data through 4/5 and does not reflect cases since then.

5,172 cases* 994 hospitalized 54 counties 26,875 people tested** 150 deaths 41 outbreaks at residential and non-hospital health care facilities

*The number of cases includes people who have had a test that indicated they were positive for COVID-19. The number of cases also includes epidemiologically-linked cases -- or cases where public health epidemiologists have determined that infection is highly likely because a person exhibited symptoms and had close contact with someone who tested positive. The number of epidemiologically-linked cases represents a very small portion of the reported cases.

**The total number of people tested may not include all negative results.

Due to high traffic, it may take a little longer to load. If this page remains blank or the data doesn't match, please try hitting the refresh button on your browser. Thank you for your patience.

Find Colorado COVID-19 Data on CDPHE's Open Data Portal

Access the case summary data files


| | ID - 19 | | do Cas | e Sumr | nary |
|--|---|----------------|--------------------------------------|---------------|------------------|
| 5,172 Cases | 994 Hospitalized | 54 Counties | 26,875 [.] People Tested | 150 Deaths | 41 ** Outbrea |
| * May not include all nega ** At residential and non- | ative results hospital healthcare facilitie: | 5. | | | |


Colorado Case Counts by County


| Adams | 367 | La Plata | 32 |
|-------------|-----|------------|-----|
| Alamosa | 4 | Lake | 3 |
| Arapahoe | 652 | Larimer | 158 |
| Archuleta | 6 | Las Animas | 1 |
| Baca | 9 | Lincoln | 1 |
| Bent | 0 | Logan | 11 |
| Boulder | 189 | Mesa | 25 |
| Broomfield | 50 | Mineral | 2 |
| Chaffee | 22 | Moffat | 3 |
| Cheyenne | 0 | Montezuma | 8 |
| Clear Creek | 6 | Montrose | 34 |
| Conejos | 0 | Morgan | 19 |
| Costilla | 3 | Otero | 4 |
| Crowley | 1 | Ouray | 2 |


Cases in Colorado by Age Group


| 0-9 | 0.99% |
|---------|--------|
| 10-19 | 1.84% |
| 20-29 | 13.73% |
| 30-39 | 16.30% |
| 40-49 | 15.85% |
| 50-59 | 18.41% |
| 60-69 | 14.87% |
| 70-79 | 10.36% |
| 80+ | 7.33% |
| Unknown | 0.33% |











Colorado cases & deaths by county

*People who tested positive for COVID-19 in Colorado while visiting are included in the county where they were identified

(Updated at 4 p.m. on 4/6/20)

| County | Positive cases | Deaths |
|-------------|-------------------|--------|
| Adams | 367 | 12 |
| Alamosa | 4 | |
| Arapahoe | 652 | 15 |
| Archuleta | 6 | |
| Васа | 9 | |
| Boulder | 189 | 3 |
| Broomfield | 50 | 2 |
| Chaffee | 22 | 2 |
| Clear Creek | 6 | |
| Costilla | 3 | |
| Crowley | 1 | 1 |
| Custer | 2 | |
| Delta | 5 | |
| Denver | 847 | 15 |
| Douglas | 227 | 3 |
| Eagle | 355 | 5 |
| El Paso | 441 | 28 |
| Elbert | 9 | 1 |
| Fremont | 3 | |
| Garfield | 47 | 1 |
| Grand | 4 | |
| Gunnison | 95 | 1 |

| Hinsdale | 1 | |
|------------|-----|----|
| Huerfano | 1 | |
| Jefferson | 540 | 18 |
| Kit Carson | 5 | |
| La Plata | 32 | |
| Lake | 3 | |
| Larimer | 158 | 8 |
| Las Animas | 1 | |
| Lincoln | 1 | |
| Logan | 11 | |
| Mesa | 25 | |
| Mineral | 2 | |
| Moffat | 3 | |
| Montezuma | 8 | 1 |
| Montrose | 34 | 2 |
| Morgan | 19 | |
| Otero | 4 | |
| Ouray | 2 | |
| Park | 5 | |
| Philips | 3 | |
| Pitkin | 39 | 2 |
| Pueblo | 42 | 2 |
| Rio Blanco | 1 | |
| Rio Grande | 5 | |
| Routt | 29 | |
| Saguache | 3 | |
| San Miguel | 10 | |
| Summit | 47 | |
| Teller | 11 | 1 |
| Washington | 1 | |
| Weld | 504 | 26 |
| | | |

| Yuma | 2 | |
|------------------------|-------|-----|
| *Unknown or pending | 276 | |
| Out of state | | 1 |
| Total | 5,172 | 150 |

| | m | ta | \mathbf{c} |
|----|------|-----|--------------|
| 0. | - 11 | 666 | 66 |

Colorado Crisis Services

We provide free, confidential, professional and immediate support for any mental health, substance use or emotional concern, 24/7/365.

Call 1-844-493-TALK (8255) or text TALK to 38255 to speak to a trained professional.

211 Colorado

2-1-1 is a confidential and multilingual service connecting people to vital resources across the state.

Call 2-11 or (866) 760-6489 **I Text** your **ZIP CODE** to 898-211

CO-HELP

Colorado's call line for general questions about the novel coronavirus (COVID-19), providing answers in many languages including English, Spanish (Español), Mandarin (普通话) and more.

Resources & info Media line (for media only): 303-900-2849 **CDPHE main website** Colorado Emergency Management Register to volunteer Help Colorado Now Request a website change If you have symptoms and think you have been exposed, call a health care provider. Follow us CDPHE f Y 0 Colorado Emergency Management f Available languages Español (Spanish) | <u>Tiếng Việt</u> (Vietnamese) <u>Somali</u> | <u>中文</u> (Simplified Chinese)





