

Search

Q

Colorado COVID-19 Updates > Case data

Case data

| Home | |
|---|---|
| About COVID-19 | > |
| Do you have symptoms? | > |
| Prevent the spread of COVID-19 | |
| Isolation & quarantine | > |
| Public health & executive orders | > |
| Health Equity Response Team | > |
| Reducing fear and stress | > |
| Guidance for schools, workplaces, & communities | |
| LPHAs and health care providers | > |
| General Questions and Answers | |
| Communication resources | > |
| Laboratory services (external link) | |
| State recovery & assistance | > |
| Blog | |
| Data | > |

Data is updated daily by about 4 p.m. and includes cases reported through the previous day. This reporting gap gives our epidemiologists time to review the data and improve the accuracy. Due to this delay, our numbers may be different than what is being reported by local public health departments. As cases continue to be investigated the data in this report is subject to change.

| 12,256 Cases* | | |
|------------------------|--|--|
| 2,366 Hospitalized | | |
| 56 Counties | | |
| 56,789 People tested** | | |
| 134 Outbreaks | | |
| 674 Deaths | | |

Last update: April 24, 2020 | 4 p.m.

Note: This summary only includes data through April 23 and does not reflect cases since then.

*The number of cases includes people who have had a test that indicated they were positive for COVID-19. The number of cases also includes epidemiologically-linked cases -- or cases where public health epidemiologists have determined that infection is highly likely because a person exhibited symptoms and had close contact with someone who tested positive. The number of epidemiologically-linked cases represents a very small portion of the reported cases.

**The total number of people tested may not include all negative results.

0

13

0

3

2

2

26

0

414

506

052

2,385

Cheyenne

Conejos

Costilla

Crowley

Custer

Delta

Denver

Dolores

Douglas

Eagle

Clear Creek

Find Colorado COVID-19 Data on CDPHE's Open Data Portal

Access the case summary data files

Learn more about our data

View our outbreak data

Case data

About the graphs

COVID - 19 Colorado Case Summar dated daily by about 4 p.m. and includes cases reported through the previous day 12,255 56,789 * 674 2,366 56 13 Cases Hospitalized Counties People Tested Deaths Outbr * May not include all negative results Colorado Case Counts by County COVID-19 in Colorado by Age (1,252 56 Adams La Plata Cases Deaths Alamosa 10 Lake 12 0-9 0.00% 1.13% 2,030 291 Arapahoe Larimer 10-19 2.60% 0.15% 8 3 Archuleta Las Animas 3 Baca 10 Lincoln 13.33% 0.59% 20-29 31 Bent 0 Logan 30-39 16.16% 0.59% Boulder 470 37 Mesa 40-49 16.65% 3.26% Broomfield 126 Mineral 2 Chaffee 66 Moffat 6 50-59 17.59% 5.34%

15

83

232

8

5

7

5

59

116

1

1

Montezuma

Montrose

Morgan

Otero

Ouray

Phillips

Prowers

Pueblo

Rio Blanco

Dia Cranda

Pitkin

Park

COVID-19 in Colorado by Race Ethnicity

13.73%

9.34%

9.09%

0.38%

Cases D

12.17%

25.07%

52.82%

0.00%


American Indian or Alaska


60-69


70-79


Unknown

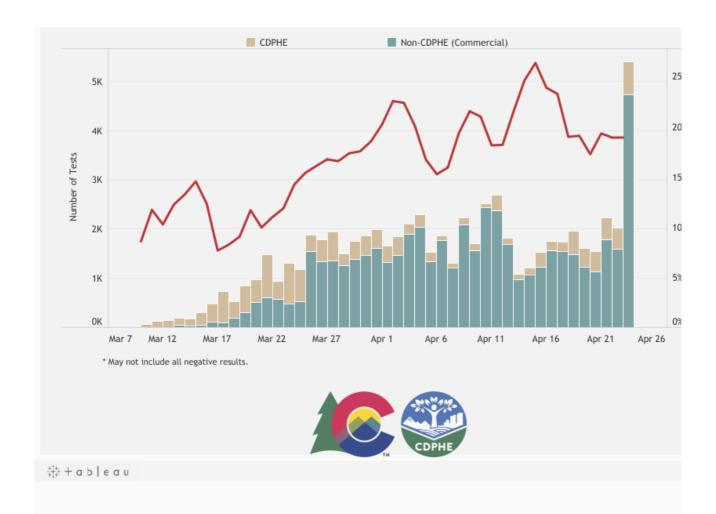
+08











Colorado cases & deaths by county

*People who tested positive for COVID-19 in Colorado while visiting are included in the county where they were identified

(Updated at 4 p.m. on 4/24)

| County | Positive cases | Deaths |
|---------|----------------|--------|
| Adams | 1,252 | 57 |
| Alamosa | 10 | 2 |

| Arapahoe | 2,030 | 125 |
|-------------|-------|-----|
| Archuleta | 8 | |
| Baca | 10 | |
| Boulder | 470 | 28 |
| Broomfield | 126 | 5 |
| Chaffee | 66 | 13 |
| Clear Creek | 13 | 1 |
| Costilla | 3 | |
| Crowley | 2 | 1 |
| Custer | 2 | |
| Delta | 26 | 1 |
| Denver | 2,385 | 128 |
| Douglas | 414 | 19 |
| Eagle | 506 | 7 |
| El Paso | 853 | 72 |
| Elbert | 27 | 1 |
| Fremont | 19 | |
| Garfield | 81 | 2 |
| Gilpin | 1 | |
| Grand | 5 | |
| Gunnison | 123 | 4 |
| Hinsdale | 3 | |
| Huerfano | 1 | |
| Jefferson | 1,157 | 61 |
| Kit Carson | 19 | 2 |
| La Plata | 56 | |
| Lake | 12 | |
| Larimer | 291 | 18 |
| Las Animas | 3 | |
| Lincoln | 3 | |
| Logan | 31 | 1 |
| | | |

| Mesa | 37 | |
|---------------------|--------|-----|
| Mineral | 2 | |
| Moffat | 6 | |
| Montezuma | 15 | 2 |
| Montrose | 83 | 9 |
| Morgan | 232 | 8 |
| Otero | 8 | 1 |
| Ouray | 5 | 1 |
| Park | 7 | |
| Philips | 5 | |
| Pitkin | 59 | 3 |
| Prowers | 1 | |
| Pueblo | 117 | 9 |
| Rio Blanco | 1 | |
| Rio Grande | 7 | |
| Routt | 52 | 4 |
| Saguache | 3 | |
| San Miguel | 17 | |
| Summit | 97 | 1 |
| Teller | 26 | 2 |
| Washington | 6 | |
| Weld | 1,353 | 82 |
| Yuma | 6 | |
| *Unknown or pending | 103 | 2 |
| Out of state | | 2 |
| Total | 12,256 | 674 |

| C | | | |
|---|--|--|--|
| | | | |

Questions, comments, concerns?

Colorado Crisis Services

We provide free, confidential, professional and immediate support for any mental health, substance use or emotional concern, 24/7/365.

Call 1-844-493-TALK (8255) or text TALK to 38255 to speak to a trained professional.

211 Colorado

2-1-1 is a confidential and multilingual service connecting people to vital resources across the state.

CO-HELP

Colorado's call line for general questions about the novel coronavirus (COVID-19), providing answers in many languages including English, Spanish (Español), Mandarin (普通话) and more.

(*) Call 303-389-1687 or (877) 462-2911

Resources & info

Media line (for media only): 303-900-2849

CDPHE main website

Colorado Emergency Management

Stay at home Colorado guide

Help Colorado Now - Volunteer, donate, contribute, apply for funding.

State resource for COVID-19 information

<u>OnwardCO.org</u> - One-stop resource for Coloradans impacted by job loss to connect with life essentials, training, and jobs.

Request a website change

If you have symptoms and think you have been exposed, call a health care provider.

