

Search

Q

Colorado COVID-19 Updates > Case data

Case data

Home	
About COVID-19	>
Do you have symptoms?	>
Prevent the spread of COVID-19	
Isolation & quarantine	>
Public health & executive orders	>
Health Equity Response Team	>
Reducing fear and stress	>
Guidance for schools, workplaces, & communities	
LPHAs and health care providers	>
General Questions and Answers	
Communication resources	>
Laboratory services (external link)	
State recovery & assistance	>
Blog	
Data	>

Data is updated daily by about 4 p.m. and includes cases reported through the previous day. This reporting gap gives our epidemiologists time to review the data and improve the accuracy. Due to this delay, our numbers may be different than what is being reported by local public health departments. As cases continue to be investigated the data in this report is subject to change.

12,968 Cases*	
2,410 Hospitalized	
57 Counties	
59,791 People tested**	
141 Outbreaks	
672* Deaths	

Last update: April 25, 2020 | 4 p.m.

*You may notice that the cumulative number of deaths went from 674 on April 24th, to 672 on April 25th. This is due to the fact that a portion of "probable deaths" gathered from death certificate data were entered as duplicates. There were about 29 duplicates and they have been removed today.

Note: This summary only includes data through April 24 and does not reflect cases since then.

*The number of cases includes people who have had a test that indicated they were positive for COVID-19. The number of cases also includes epidemiologically-linked cases -- or cases where public health epidemiologists have determined that infection is highly likely because a person exhibited symptoms and had close contact with someone who tested positive. The number of epidemiologically-linked cases represents a very small portion of the reported cases.

**The total number of people tested may not include all negative results.

Find Colorado COVID-19 Data on CDPHE's Open Data Portal

Access the case summary data files

Learn more about our data

View our outbreak data

Case data

About the graphs

Boulder

Chaffee

Conejos

Costilla

Crowley

Custer

Delta

Denver

Dolores

Douglas

Eagle

Cheyenne

Clear Creek

Broomfield

497

135

65

0

13

0

3

2

2

26

0

425

512

042

2,487

Mesa

Mineral

Moffat

Montezuma

Montrose

Morgan

Otero

Ouray

Phillips

Prowers

Pueblo

Rio Blanco

Pitkin

Park

COVID - 19 Colorado Case Summar dated daily by about 4 p.m. and includes cases reported through the previous day 12,968 2,410 57 59,791 . 672 Cases Hospitalized Counties People Tested Deaths Outbr * May not include all negative results Colorado Case Counts by County COVID-19 in Colorado by Age (59 1,302 Adams La Plata Cases Deaths Alamosa 10 Lake 16 0-9 0.00% 1.15% 2,083 303 Arapahoe Larimer 10-19 2.63% 0.15% 8 3 Archuleta Las Animas Baca 10 Lincoln 4 13.65% 20-29 0.60% 213 Bent 0 Logan 30-39 16.49% 0.60%

38

2

6

15

87

249

8

5

7

5

59

121

1

1

COVID-19 in Colorado by Race Ethnicity

16.79%

17.53%

13.56%

8.99%

8.83%

0.39%

2.98%

4.91%

12.80%

25.00%

52.83%

0.15%

American Indian or Alaska

40-49


50-59


60-69


70-79


Unknown

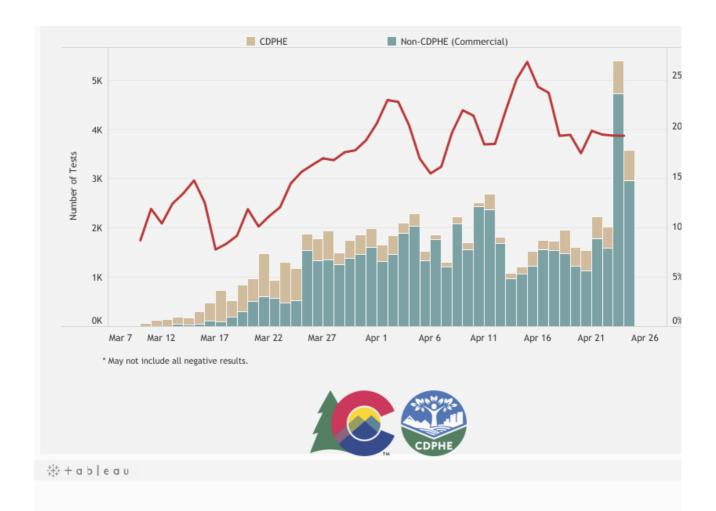
+08











Colorado cases & deaths by county

*People who tested positive for COVID-19 in Colorado while visiting are included in the county where they were identified

(Updated at 4 p.m. on 4/24)

County	Positive cases	Deaths
Adams	1,302	57
Alamosa	10	2

Arapahoe	2,083	127
Archuleta	8	
Baca	10	
Boulder	497 29	
Broomfield	135	5
Chaffee	65	12
Clear Creek	13	1
Costilla	3	
Crowley	2	1
Custer	2	
Delta	26	1
Denver	2,487	132
Douglas	425	19
Eagle	512	7
El Paso	862	66
Elbert	27	1
Fremont	20	
Garfield	83	2
Gilpin	1	
Grand	5	
Gunnison	151	4
Hinsdale	3	
Huerfano	2	
Jefferson	1,236	61
Kit Carson	19	2
La Plata	59	
Lake	16	
Larimer	303	18
Las Animas	3	
Lincoln	4	
Logan	213	1

Mesa	38	
Mineral	2	
Moffat	6	
Montezuma	15 2	
Montrose	87	9
Morgan	249	11
Otero	8	1
Ouray	5	1
Park	7	
Philips	5	
Pitkin	59	2
Prowers	1	
Pueblo	121	9
Rio Blanco	1	
Rio Grande	7	
Routt	52	4
Saguache	3	
San Juan	1	
San Miguel	17	
Summit	97	1
Teller	27 2	
Washington	6	
Weld	1,430 78	
Yuma	6	
*Unknown or pending	131	2
Out of state		2
Total	12,968	672

0					
C	0	ì	н	а	rei

COVID-19-related issues & concerns

Colorado Crisis Services

We provide free, confidential, professional and immediate support for any mental health, substance use or emotional concern, 24/7/365.

Call 1-844-493-TALK (8255) or text TALK to 38255 to speak to a trained professional.

211 Colorado

2-1-1 is a confidential and multilingual service connecting people to vital resources across the state.

CO-HELP

Colorado's call line for general questions about the novel coronavirus (COVID-19), providing answers in many languages including English, Spanish (Español), Mandarin (普通话) and more.

(*) Call 303-389-1687 or (877) 462-2911

Resources & info

Media line (for media only): 303-900-2849

CDPHE main website

Colorado Emergency Management

Stay at home Colorado guide

Help Colorado Now - Volunteer, donate, contribute, apply for funding.

State resource for COVID-19 information

<u>OnwardCO.org</u> - One-stop resource for Coloradans impacted by job loss to connect with life essentials, training, and jobs.

Request a website change

If you have symptoms and think you have been exposed, call a health care provider.



