

<u>Colorado COVID-19 Updates</u> > Case data

Case data

| About COVID-19>Do you have symptoms?>Prevent the spread of COVID-19>Isolation & quarantine>Safer at Home>Public health & executive orders>Public health & executive orders>Health Equity Response Team>Reducing fear and stress>Guidance for schools, workplaces, & communities>LPHAs and health care providers>General Questions and Answers> |
|--|
| Prevent the spread of COVID-19>Isolation & quarantine>Safer at Home>Public health & executive orders>Public health & executive orders>Health Equity Response Team>Reducing fear and stress>Guidance for schools, workplaces, & communities>LPHAs and health care providers> |
| Isolation & quarantine>Safer at Home>Public health & executive orders>Public health & executive orders>Health Equity Response Team>Reducing fear and stress>Guidance for schools, workplaces, & communities>LPHAs and health care providers> |
| Safer at Home>Public health & executive orders>Health Equity Response Team>Reducing fear and stress>Guidance for schools, workplaces, & communities>LPHAs and health care providers> |
| Public health & executive orders>Health Equity Response Team>Reducing fear and stress>Guidance for schools, workplaces, & communities>LPHAs and health care providers> |
| Health Equity Response Team>Reducing fear and stress>Guidance for schools, workplaces, & communities>LPHAs and health care providers> |
| Reducing fear and stress > Guidance for schools, workplaces, & communities |
| Guidance for schools, workplaces, & communities LPHAs and health care providers |
| LPHAs and health care providers |
| |
| General Ouestions and Answers |
| |
| Communication resources > |
| Laboratory services (external link) |
| State recovery & assistance |
| Blog |
| Data > |

Data is updated daily by about 4 p.m. and includes cases reported through the previous day. This reporting gap gives our epidemiologists time to review the data and improve the accuracy. Due to this delay, our numbers may be different than what is being reported by local public health departments. As cases continue to be investigated the data in this report is subject to change.

13,879

Cases*

2,485

Hospitalized

56

Counties

66,341

People tested**

144

Outbreaks

706* Deaths

Last update: April 27, 2020 | 4 p.m.

*You may notice that the cumulative number of deaths went from 674 on April 24th, to 672 on April 25th. This is due to the fact that a portion of "probable deaths" gathered from death certificate data were entered as duplicates. There were about 29 duplicates and they have been removed today.

Note: This summary only includes data through April 26 and does not reflect cases since then.

*The number of cases includes people who have had a test that indicated they were positive for COVID-19. The number of cases also includes epidemiologically-linked cases -- or cases where public health epidemiologists have determined that infection is highly likely because a person exhibited symptoms and had close contact with someone who tested positive. The number of epidemiologically-linked cases represents a very small portion of the reported cases.

**The total number of people tested may not include all negative results.

Find Colorado COVID-19 Data on CDPHE's Open Data Portal

Access the case summary data files

Learn more about our data

View our outbreak data

Case data About t

About the graphs

| | D - 19 | | do Cas | e Sumr | nar |
|--------|--------------|----------|---------------|--------|-----|
| 13,879 | 2,485 | 56 | 66,341* | 706 | Out |
| Cases | Hospitalized | Counties | People Tested | Deaths | |


* May not include all negative results


Colorado Case Counts by County


| Adams | 1,391 | Kit Carson | 20 |
|-------------|-------|------------|-----|
| Alamosa | 10 | La Plata | 59 |
| Arapahoe | 2,252 | Lake | 17 |
| Archuleta | 8 | Larimer | 321 |
| Baca | 10 | Las Animas | 3 |
| Bent | 0 | Lincoln | 3 |
| Boulder | 515 | Logan | 259 |
| Broomfield | 141 | Mesa | 40 |
| Chaffee | 66 | Mineral | 2 |
| Cheyenne | 0 | Moffat | 6 |
| Clear Creek | 13 | Montezuma | 15 |
| Conejos | 0 | Montrose | 92 |
| Costilla | 3 | Morgan | 298 |
| Crowley | 2 | Otero | 8 |
| Custer | 2 | Ouray | 5 |
| Delta | 33 | Park | 7 |


COVID-19 in Colorado by Age (


| | Cases | Deat |
|---------|--------|------|
| 0-9 | 1.17% | 0.00 |
| 10-19 | 2.91% | 0.14 |
| 20-29 | 13.88% | 0.57 |
| 30-39 | 16.52% | 0.57 |
| 40-49 | 16.80% | 2.83 |
| 50-59 | 17.46% | 4.82 |
| 60-69 | 13.37% | 13.0 |
| 70-79 | 8.76% | 25.0 |
| 80+ | 8.77% | 52.8 |
| Unknown | 0.36% | 0.14 |











Colorado cases & deaths by county

*People who tested positive for COVID-19 in Colorado while visiting are included in the county where they were identified

(Updated at 4 p.m. on 4/27)

| County | Positive cases | Deaths |
|-------------|-------------------|--------|
| Adams | 1,391 | 60 |
| Alamosa | 10 | 2 |
| Arapahoe | 2,252 | 130 |
| Archuleta | 8 | |
| Васа | 10 | |
| Boulder | 515 | 33 |
| Broomfield | 141 | 5 |
| Chaffee | 66 | 12 |
| Clear Creek | 13 | 1 |
| Costilla | 3 | |
| Crowley | 2 | 1 |
| Custer | 2 | |
| Delta | 33 | 1 |
| Denver | 2,682 | 135 |

| Douglas | 449 | 19 |
|------------|-------|----|
| Eagle | 535 | 7 |
| El Paso | 879 | 68 |
| Elbert | 27 | 1 |
| Fremont | 22 | |
| Garfield | 88 | 2 |
| Gilpin | 1 | |
| Grand | 5 | |
| Gunnison | 158 | 4 |
| Hinsdale | 3 | |
| Huerfano | 2 | |
| Jefferson | 1,276 | 65 |
| Kit Carson | 20 | 2 |
| La Plata | 59 | |
| Lake | 17 | |
| Larimer | 321 | 19 |
| Las Animas | 3 | |
| Lincoln | 3 | |
| Logan | 259 | 1 |
| Mesa | 40 | |
| Mineral | 2 | |
| Moffat | 6 | |
| Montezuma | 15 | 2 |
| Montrose | 92 | 10 |
| Morgan | 298 | 15 |
| Otero | 8 | 1 |
| Ouray | 5 | 1 |
| Park | 7 | |
| Philips | 6 | |
| Pitkin | 61 | 2 |
| Prowers | 1 | |
| | | |

| Pueblo | 134 | 9 |
|------------------------|--------|-----|
| Rio Blanco | 1 | |
| Rio Grande | 7 | |
| Routt | 54 | 4 |
| Saguache | 3 | |
| San Miguel | 19 | |
| Summit | 106 | 1 |
| Teller | 27 | 2 |
| Washington | 6 | |
| Weld | 1,544 | 87 |
| Yuma | 6 | |
| *Unknown or pending | 176 | 2 |
| Out of state | | 2 |
| Total | 13,879 | 706 |

Contact

COVID-19-related issues & concerns

Colorado Crisis Services

We provide free, confidential, professional and immediate support for any mental health, substance use or emotional concern, 24/7/365.

Call 1-844-493-TALK (8255) or text TALK to 38255 to speak to a trained professional.

211 Colorado

2-1-1 is a confidential and multilingual service connecting people to vital resources across the state.

Call 2-11 or (866) 760-6489 **Text** your **ZIP CODE** to 898-211

<u>CO-HELP</u>

Colorado's call line for general questions about the novel coronavirus (COVID-19), providing answers in many languages including English, Spanish (Español), Mandarin (普通话) and more.

Call 303-389-1687 or (877) 462-2911

Media line (for media only): 303-900-2849

CDPHE main website

Colorado Emergency Management

Stay at home Colorado guide

Help Colorado Now - Volunteer, donate, contribute, apply for funding.

State resource for COVID-19 information

<u>OnwardCO.org</u> - One-stop resource for Coloradans impacted by job loss to connect with life essentials, training, and jobs.

Request a website change

Follow us

If you have symptoms and think you have been exposed, call a health care provider.

CDPHE f f Colorado Emergency Management f Available languages Ecoañol (Spanish) | Tiống Việt (Vietnamerec) |

<u>Español</u> (Spanish) | <u>Tiếng Việt</u> (Vietnamese) | <u>Soomaali</u> (Somali) | 中文 (Simplified Chinese) | (Arabic) العربية | नेपाली (Nepali)

© 2020 State of Colorado |

<u>Transparency</u> <u>Online</u>





Official State Web Portal

| Accessibility | Privacy Statement | Security Statement