

Current Situation in Hawaii

There have been 442 cases of COVID-19 identified in Hawaii. Of those cases, 10% have required hospitalization, and over 80% were residents returning from other areas.

Update: COVID-19 is spreading globally, nationally, and now locally. While the majority of cases identified in Hawaii have been introduced into our state by travelers, especially Hawaii residents, we all need to practice social distancing (i.e., maintaining at least 6 ft distance or 2 arm's length from others) as well as other important infection prevention measures (e.g., wash hands, clean surfaces regularly) to prevent widespread community transmission. Social distancing *can* reduce the spread of disease, prevent our healthcare system from being overburdened, and protect the most vulnerable members in our community from infection. If you get sick, please stay home—get rest and drink plenty of fluids. If you are older or have an underlying medical condition and become ill, call your doctor.

Novel Coronavirus in Hawaii COVID-19 Positive* Cases Cumulative totals as of 12:00 noon on April 9, 2020	
	Total
Statewide	
Total Cases	442 (7 newly reported)
Released from Isolation†	251
Required Hospitalization	42
Deaths	6
BY COUNTY	
	Total
Hawaii County	
Total Cases	28
Released from Isolation†	21
Required Hospitalization	0

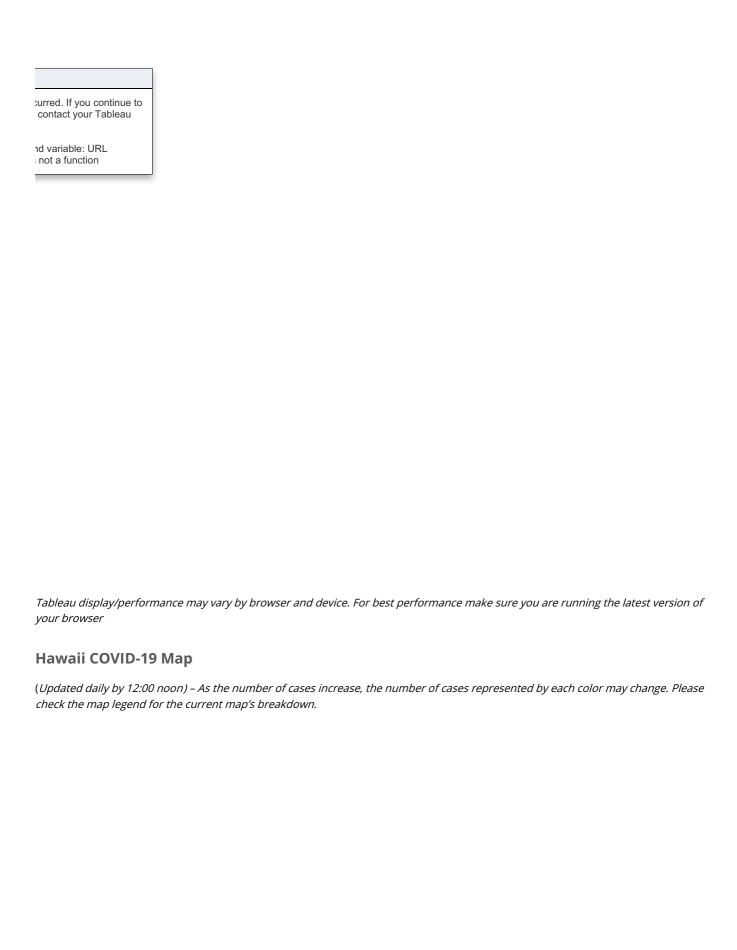
Deaths	0
Honolulu County	
Total Cases	334
Released from Isolation†	188
Required Hospitalization	36
Deaths	4
Kauai County	
Total Cases	18
Released from Isolation†	11
Required Hospitalization	1
Deaths	0
Maui County	
Total Cases	57
Released from Isolation†	31
Required Hospitalization	5
Deaths	2
HI Residents diagnosed outside of HI	2
County Pending	3
*includes presumptive and confirmed cases, data are prelim	inary and subject to change:

^{*}includes presumptive and confirmed cases, data are preliminary and subject to change; note that CDC provides case counts according to states of residence.

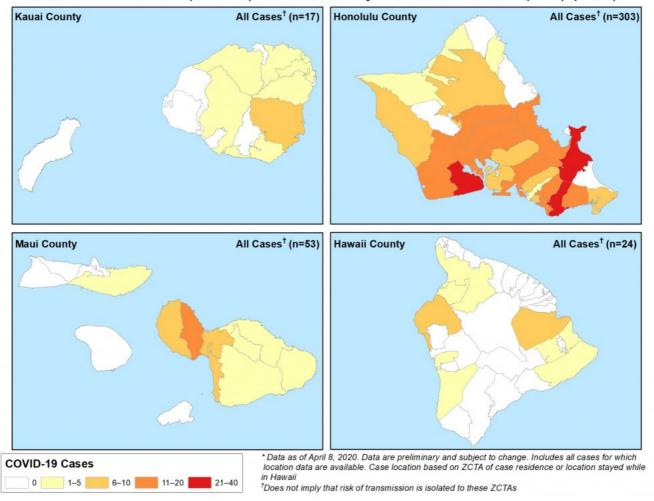
†Isolation should be maintained until at least 3 days (72 hours) after resolution of fever and myalgia without the use of antipyretics OR at least 7 days have passed since symptom onset, whichever is longer.

Hawaii COVID-19 Epi Curve

(Updated daily by 12:00 noon)



Coronavirus Disease 2019 (COVID-19) Confirmed Cases by ZIP Code Tabulation Area (ZCTA)* (N=397)



Hawaii COVID-19 Confirmed Cases by Age Group

(Updated daily by 12:00 noon)

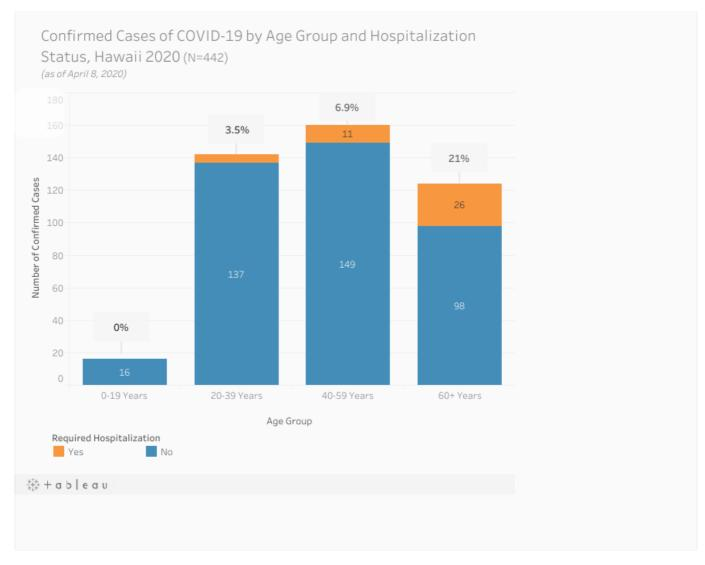


Tableau display/performance may vary by browser and device. For best performance make sure you are running the latest version of your browser

Hawaii COVID-19 Cumulative Number of Reported Lab Tests

(Updated daily by 12:00 noon)

