

COVID-19 MENU ≡

What You Should Know

Get the Facts about COVID-19

Current Situation in Hawaii

There have been 584 cases of COVID-19 identified in Hawaii. Of those cases, 9% have required hospitalization, and over 80% were residents returning from other areas.

Update: COVID-19 is spreading globally, nationally, and now locally. While the majority of cases identified in Hawaii have been introduced into our state by travelers, especially Hawaii residents, we all need to practice social distancing (i.e., maintaining at least 6 ft distance or 2 arm's length from others) as well as other important infection prevention measures (e.g., wash hands, clean surfaces regularly) to prevent widespread community transmission. Social distancing *can* reduce the spread of disease, prevent our healthcare system from being overburdened, and protect the most vulnerable members in our community from infection. If you get sick, please stay home—get rest and drink plenty of fluids. If you are older or have an underlying medical condition and become ill, call your doctor.

Hawaii COVID-19 Cases

Cumulative totals as of 12:00 noon on April 20, 2020

STATEWIDE

COVID-19 Positive* Cases

Total Cases	584 (4 newly reported)
Released from Isolation†	423
Required Hospitalization	55
Deaths	10

BY COUNTY

COVID-19 Positive* Cases

HAWAII COUNTY Total Cases Q

HAWAII COUNTY	
Released from Isolation†	38
Required Hospitalization	0
Deaths	0

HONOLULU COUNTY		
Total Cases	385 total	
Released from Isolation†	312	
Required Hospitalization	47	
Deaths	6	

RAUAI COUNTY	
Total Cases	21 total
Released from Isolation†	16
Required Hospitalization	1
Deaths	0

MAUI COUNTY	
Total Cases	108 total
Released from Isolation†	57
Required Hospitalization	7
Deaths	4

County Pending	0 total

6 total

*includes presumptive and confirmed cases, data are preliminary and subject to change; note that CDC provides case counts according to states of residence.

+Isolation should be maintained until at least 3 days (72 hours) after resolution of fever and myalgia without the use of antipyretics OR at least 7 days have passed since symptom onset, whichever is longer.

HAWAII COVID-19 EPI CURVE

HI Residents diagnosed outside of HI

(Updated daily by 12:00 noon)

Tableau display/performance may vary by browser and device. For best performance make sure you are running the latest version of your browser

contact your Tableau

nd variable: URL not a function

HAWAII COVID-19 MAP

(Updated daily by 12:00 noon) – As the number of cases increase, the number of cases represented by each color may change. Please check the map legend for the current map's breakdown.

HAWAII COVID-19 CONFIRMED CASES BY AGE GROUP

(Updated daily by 12:00 noon)

contact your Tableau

nd variable: URL not a function

HAWAII COVID-19 CUMULATIVE NUMBER OF REPORTED LAB TESTS

(Updated daily by 12:00 noon)

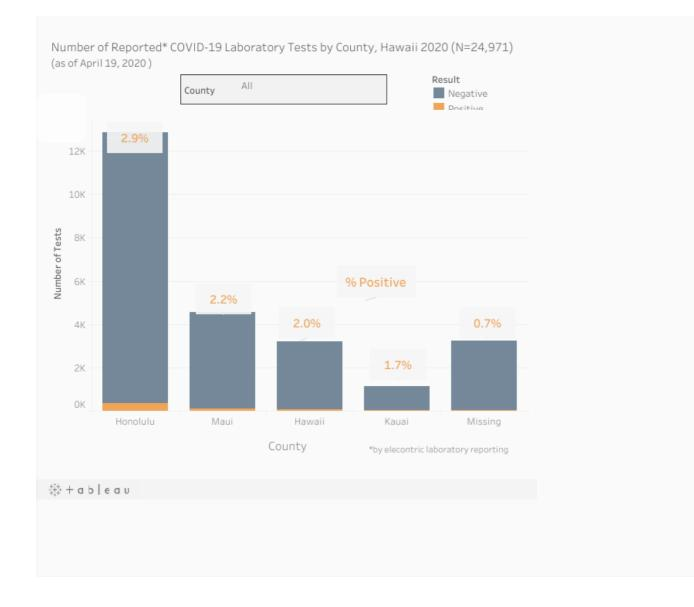
curred. If you continue to contact your Tableau

nd variable: URL not a function

Τ

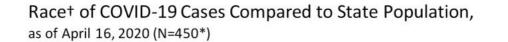
HAWAII COVID-19 LAB TESTING BY COUNTY

(Updated daily by 12:00 noon)

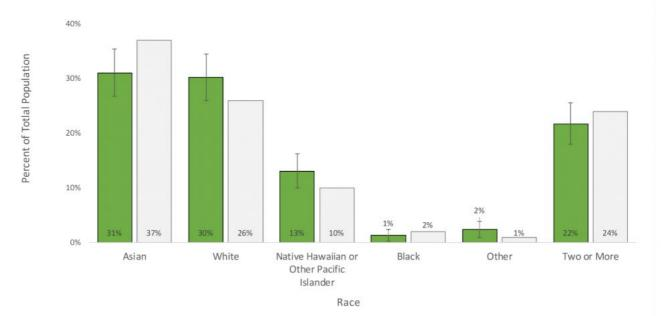


HAWAII COVID-19 CASES RACE COMPARED TO STATE POPULATION

(Updated weekly on Friday)







*Race alone, persons reporting multiple races represented by "Two or More" *Race missing for n=103 (19%) of cases Error bars indicate 95% confidence limits

Official website for the State of Hawaii Department of Health, Disease Outbreak Control Division (DOCD) coronavirus COVID-19 response. Provides information including regular updates, Hawaii daily case counts, symptoms of disease, and prevention messaging.

Powered by *@hawaii.gov*

Copyright $\ensuremath{\mathbb{C}}$ 2020, State of Hawaii. All rights reserved.