

Current Situation in Hawaii

There have been 606 cases of COVID-19 identified in Hawaii. Of those cases, 11% have required hospitalization, and over 80% were residents.

Update: COVID-19 is spreading globally, nationally, and now locally. While the majority of cases identified in Hawaii have been introduced into our state by travelers, especially Hawaii residents, we all need to practice social distancing (i.e., maintaining at least 6 ft distance or 2 arm's length from others) as well as other important infection prevention measures (e.g., wash hands, clean surfaces regularly) to prevent widespread community transmission. Social distancing *can* reduce the spread of disease, prevent our healthcare system from being overburdened, and protect the most vulnerable members in our community from infection. If you get sick, please stay home—get rest and drink plenty of fluids. If you are older or have an underlying medical condition and become ill, call your doctor.

Contents

| County Tables |
|---------------------|
| Laboratory Tests |
| Map of Cases |
| County Testing |
| Epidemic Curve |
| Race Data |
| Age/Hospitalization |

HAWAII COVID-19 CASES

Cumulative totals as of 12:00 noon on April 26, 2020

Statewide

COVID-19 Positive* Cases

| Total Cases | 606 (2 newly reported) | | | | | |
|--------------------------|-------------------------------|--|--|--|--|--|
| Released from Isolation† | 488 | | | | | |
| Required Hospitalization | 68 | | | | | |
| Deaths | 14 | | | | | |

By County

COVID-19 Positive* Cases

| HAWAII COUNTY | |
|--------------------------|----------|
| Total Cases | 70 total |
| Released from Isolation† | 49 |
| Required Hospitalization | 1 |
| Deaths | 0 |

| HONOLULU COUNTY | |
|--------------------------|-----------|
| Total Cases | 396 total |
| Released from Isolation† | 346 |
| Required Hospitalization | 53 |
| Deaths | 9 |

| KAUAI COUNTY | |
|--------------------------|----------|
| Total Cases | 21 total |
| Released from Isolation† | 19 |
| Required Hospitalization | 1 |
| Deaths | 0 |

| MAUI COUNTY | |
|--------------------------|-----------|
| Total Cases | 112 total |
| Released from Isolation† | 74 |
| Required Hospitalization | 13 |
| Deaths | 5 |

| HI Residents diagnosed outside of HI | 7 total |
|--------------------------------------|---------|
| | |
| County Pending | 0 total |

^{*}includes presumptive and confirmed cases, data are preliminary and subject to change; note that CDC provides case counts according to states of residence.

†Isolation should be maintained until at least 3 days (72 hours) after resolution of fever and myalgia without the use of antipyretics OR at least 7 days have passed since symptom onset, whichever is longer.

| L | ŧ. | Δ | \/ | 1 | Δ | П | | 1 | 1 | D- | 1 | a | Λ | / | Δ | D |
|---|-----|-----------------------|----|----|---|---|-----|---|---|-----|---|---|------|----|------------------|---|
| г | 11/ | $\boldsymbol{\vdash}$ | v | v. | ▭ | | L J | v | | 17- | | 7 | - 11 | VΙ | \boldsymbol{H} | |

(Updated daily by 12:00 noon) ^Back to top

As the number of cases increase, the number of cases represented by each color may change. Please check the map legend for the current map's breakdown.

▶ Click here for embed code

HAWAII COVID-19 EPI CURVE

(Updated daily by 12:00 noon) ^Back to top

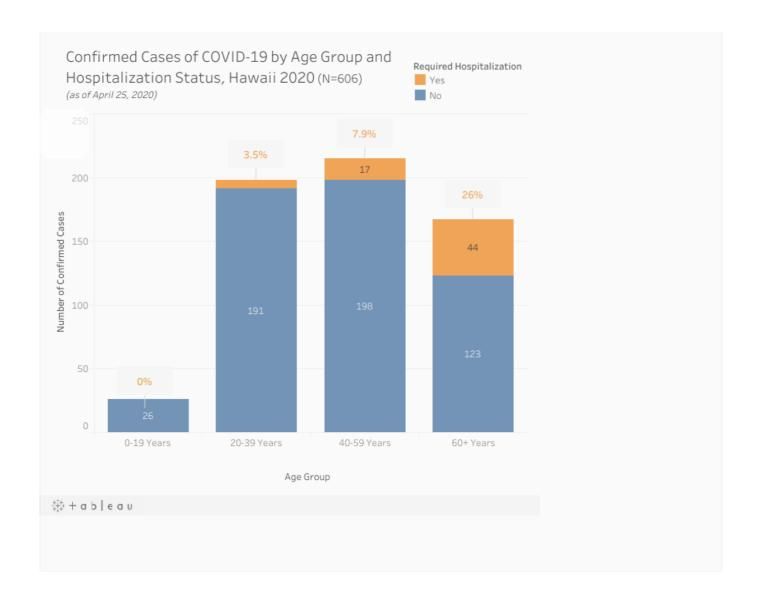
Tableau display/performance may vary by browser and device. For best performance make sure you are running the latest version of your browser

curred. If you continue to contact your Tableau

nd variable: URL not a function

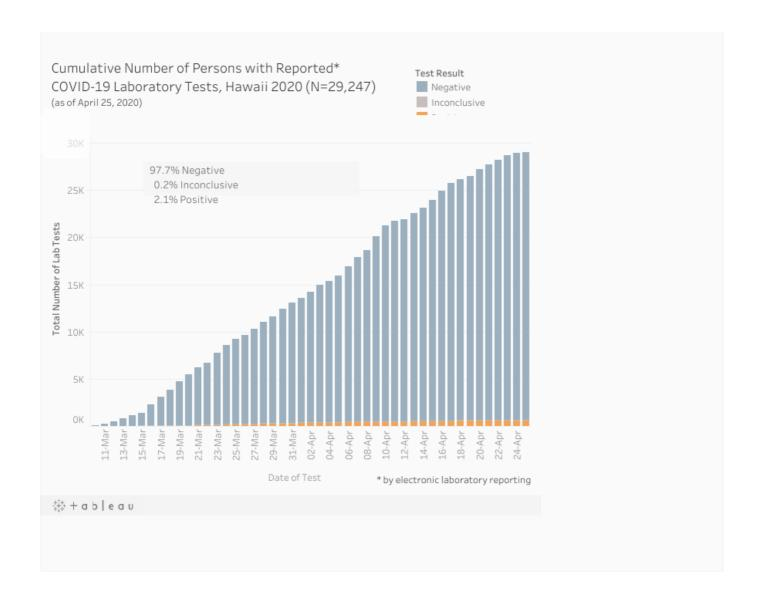
HAWAII COVID-19 CONFIRMED CASES BY AGE GROUP

(Updated daily by 12:00 noon) ^Back to top



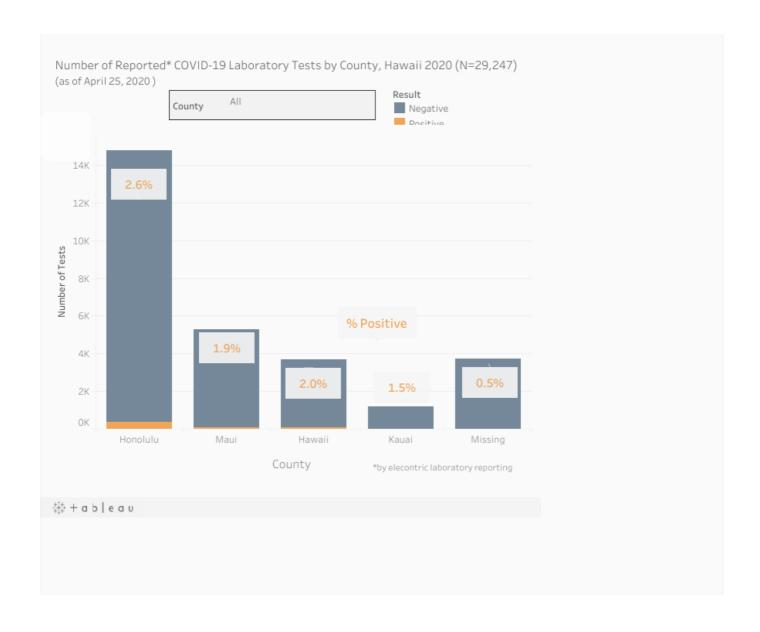
HAWAII COVID-19 CUMULATIVE NUMBER OF REPORTED LAB TESTS

(Updated daily by 12:00 noon) ^Back to top



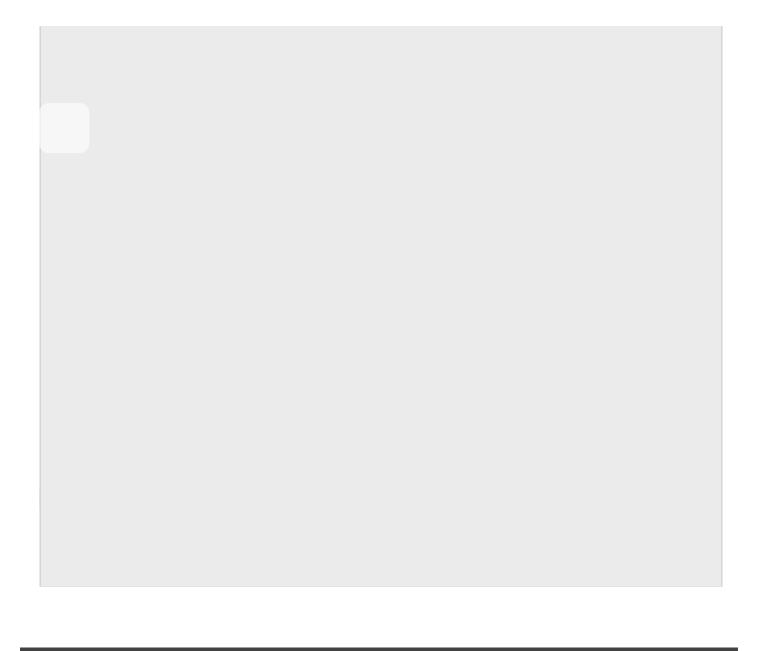
HAWAII COVID-19 LAB TESTING BY COUNTY

(Updated daily by 12:00 noon) ^Back to top



HAWAII COVID-19 CASES' RACE COMPARED TO STATE POPULATION

(Updated weekly on Friday) ^Back to top



Official website for the State of Hawaii Department of Health, Disease Outbreak Control Division (DOCD) coronavirus COVID-19 response. Provides information including regular updates, Hawaii daily case counts, symptoms of disease, and prevention messaging.

Powered by **@hawaii.gov**

Copyright © 2020, State of Hawaii. All rights reserved.