

Current Situation in Hawaii

There have been 613 cases of COVID-19 identified in Hawaii. Of those cases, 11% have required hospitalization, and over 80% were residents.

Update: COVID-19 is spreading globally, nationally, and now locally. While the majority of cases identified in Hawaii have been introduced into our state by travelers, especially Hawaii residents, we all need to practice social distancing (i.e., maintaining at least 6 ft distance or 2 arm's length from others) as well as other important infection prevention measures (e.g., wash hands, clean surfaces regularly) to prevent widespread community transmission. Social distancing *can* reduce the spread of disease, prevent our healthcare system from being overburdened, and protect the most vulnerable members in our community from infection. If you get sick, please stay home—get rest and drink plenty of fluids. If you are older or have an underlying medical condition and become ill, call your doctor.

Contents

County Tables
Laboratory Tests
Map of Cases
County Testing
Epidemic Curve
Race Data
Age/Hospitalization

HAWAII COVID-19 CASES

Cumulative totals as of 12:00 noon on April 29, 2020

Statewide

COVID-19 Positive* Cases

Total Cases	613 (4 newly reported)
Released from Isolation†	516
Required Hospitalization	69
Deaths	16

By County

COVID-19 Positive* Cases

HAWAII COUNTY	
Total Cases	70 total
Released from Isolation†	53
Required Hospitalization	1
Deaths	0

HONOLULU COUNTY	
Total Cases	399 total
Released from Isolation†	360
Required Hospitalization	53
Deaths	11

KAUAI COUNTY	
Total Cases	21 total
Released from Isolation†	20
Required Hospitalization	1
Deaths	0

MAUI COUNTY	
Total Cases	115፥ total
Released from Isolation†	83
Required Hospitalization	14
Deaths	5

HI Residents diagnosed outside of HI	8 total
County Pending	0 total

^{*}includes presumptive and confirmed cases, data are preliminary and subject to change; note that CDC provides case counts according to states of residence.

†Isolation should be maintained until at least 3 days (72 hours) after resolution of fever and myalgia without the use of antipyretics OR at least 7 days have passed since symptom onset, whichever is longer.

<u>^Back to top</u>
HAWAII COVID-19 MAP
(Updated daily by 12:00 noon) <u>ABack to top</u> As the number of cases increase, the number of cases represented by each color may change. Please check the map legend for the current map's breakdown.
➤ Click here for embed code
HAWAII COVID-19 EPI CURVE
(Updated daily by 12:00 noon) ^Back to top

Tableau display/performance may vary by browser and device. For best performance make sure you are running the latest version of your

browser

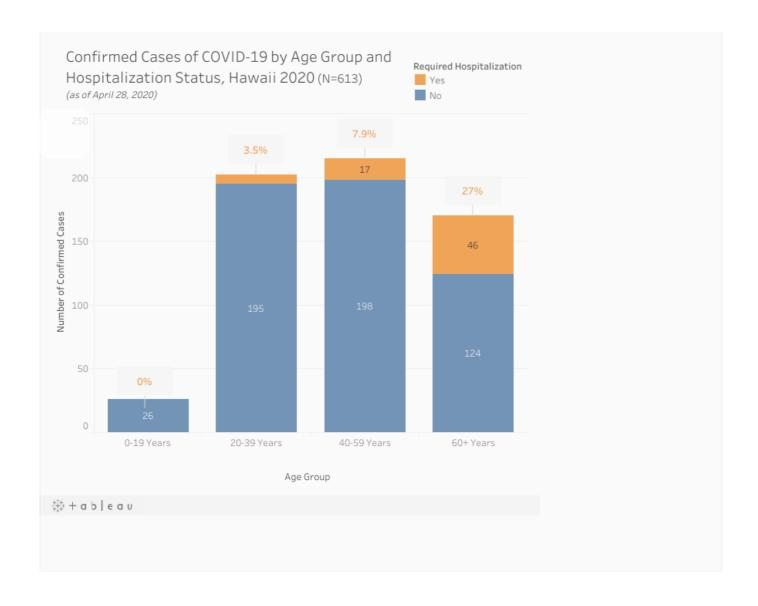
+One case is a Lanai resident who's exposure is on Maui Island and who will be remaining on Maui Island for the interim.

curred. If you continue to contact your Tableau

nd variable: URL not a function

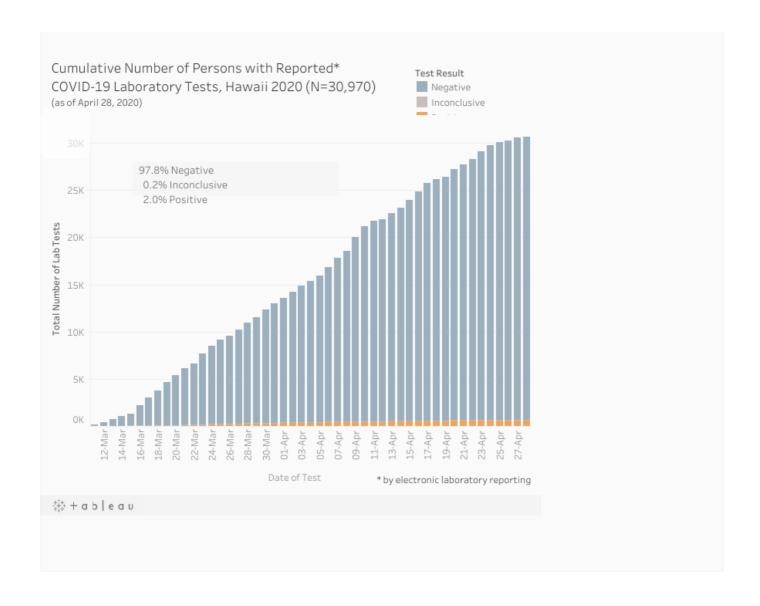
HAWAII COVID-19 CONFIRMED CASES BY AGE GROUP

(Updated daily by 12:00 noon) ^Back to top



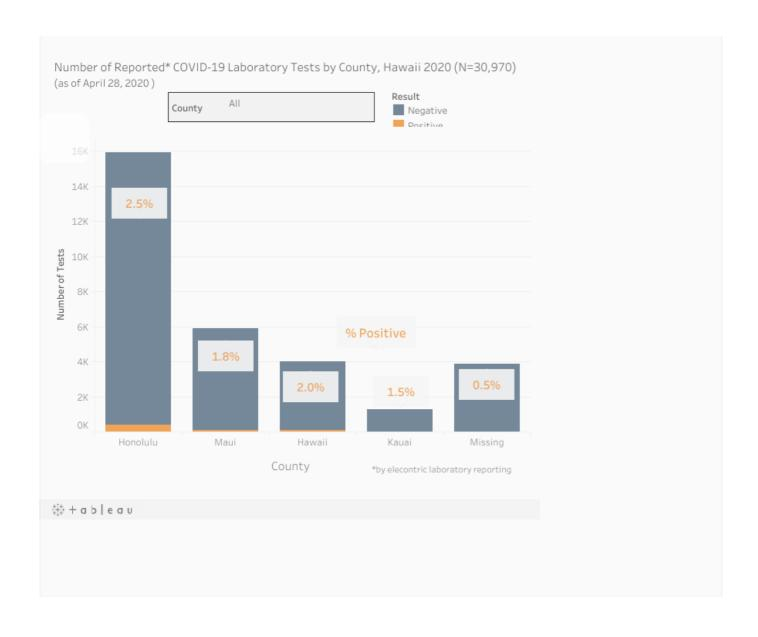
HAWAII COVID-19 CUMULATIVE NUMBER OF REPORTED LAB TESTS

(Updated daily by 12:00 noon) ^Back to top



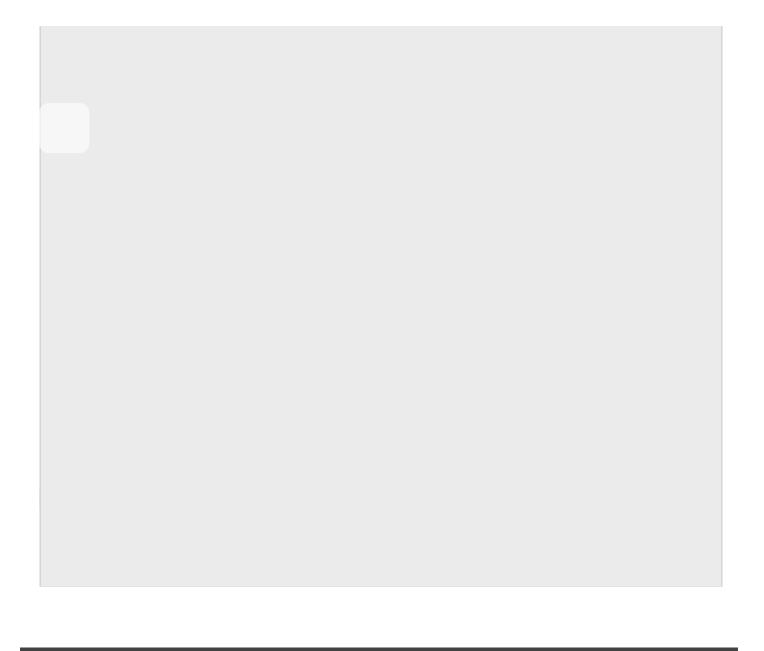
HAWAII COVID-19 LAB TESTING BY COUNTY

(Updated daily by 12:00 noon) ^Back to top



HAWAII COVID-19 CASES' RACE COMPARED TO STATE POPULATION

(Updated weekly on Friday) ^Back to top



Official website for the State of Hawaii Department of Health, Disease Outbreak Control Division (DOCD) coronavirus COVID-19 response. Provides information including regular updates, Hawaii daily case counts, symptoms of disease, and prevention messaging.

Powered by **@hawaii.gov**

Copyright © 2020, State of Hawaii. All rights reserved.