

#### **Current Situation in Hawaii**

There have been 618 cases of COVID-19 identified in Hawaii. Of those cases, 11% have required hospitalization, and over 80% were residents.

**Update:** COVID-19 is spreading globally, nationally, and now locally. While the majority of cases identified in Hawaii have been introduced into our state by travelers, especially Hawaii residents, we all need to practice social distancing (i.e., maintaining at least 6 ft distance or 2 arm's length from others) as well as other important infection prevention measures (e.g., wash hands, clean surfaces regularly) to prevent widespread community transmission. Social distancing *can* reduce the spread of disease, prevent our healthcare system from being overburdened, and protect the most vulnerable members in our community from infection. If you get sick, please stay home—get rest and drink plenty of fluids. If you are older or have an underlying medical condition and become ill, call your doctor.

#### **Contents**

County Tables
Laboratory Tests
Map of Cases
County Testing
Epidemic Curve
Race Data
Age/Hospitalization

#### **HAWAII COVID-19 CASES**

Cumulative totals as of 12:00 noon on April 30, 2020

#### **Statewide**

COVID-19 Positive\* Cases

Total Cases	<b>618</b> (5 newly reported)
Released from Isolation†	526
Required Hospitalization	70
Deaths	16

## **By County**

COVID-19 Positive\* Cases

HAWAII COUNTY	
Total Cases	73 total
Released from Isolation†	58
Required Hospitalization	1
Deaths	0

HONOLULU COUNTY	
Total Cases	399 total
Released from Isolation†	364
Required Hospitalization	53
Deaths	11

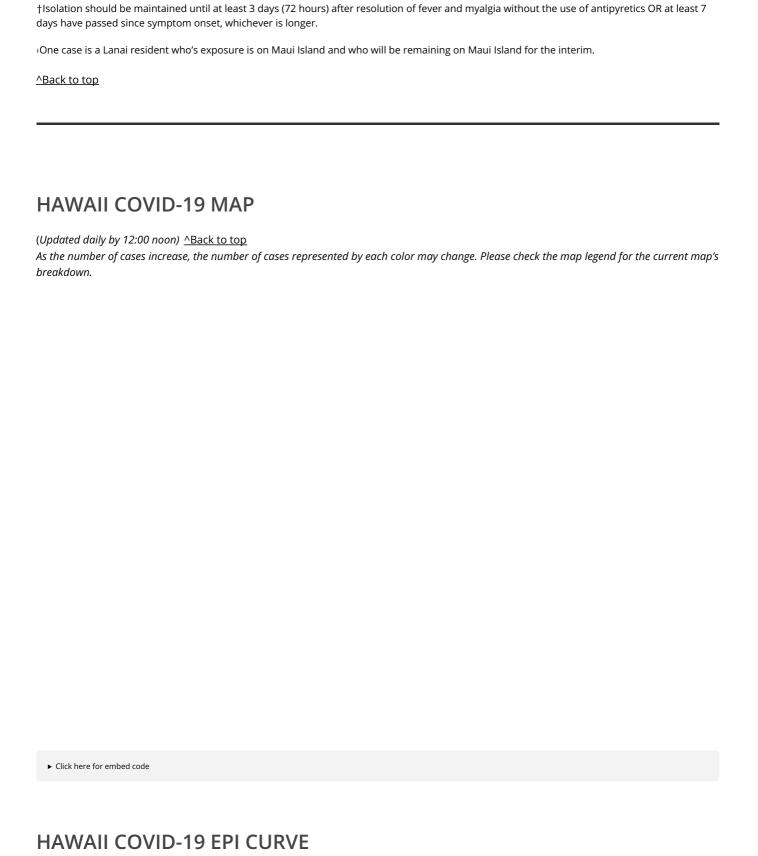
KAUAI COUNTY	
Total Cases	21 total
Released from Isolation†	20
Required Hospitalization	1
Deaths	0

MAUI COUNTY	
Total Cases	116+ total
Released from Isolation†	84
Required Hospitalization	14
Deaths	5

HI Residents diagnosed outside of HI	9 total
Required Hospitalization	1

County Pending	0 total

<sup>\*</sup>includes presumptive and confirmed cases, data are preliminary and subject to change; note that CDC provides case counts according to states of residence.



(Updated daily by 12:00 noon) <u>^Back to top</u>
Tableau display/performance may vary by browser and device. For best performance make sure you are running the latest version of your browser

curred. If you continue to contact your Tableau

nd variable: URL not a function

# HAWAII COVID-19 CONFIRMED CASES BY AGE GROUP

(Updated daily by 12:00 noon) ^Back to top

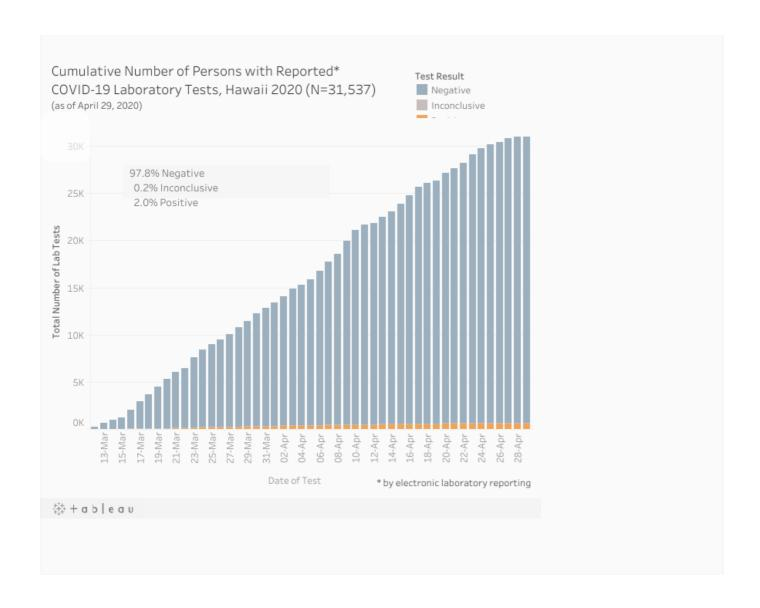
curred. If you continue to contact your Tableau

Individual variable: URL

In or a function

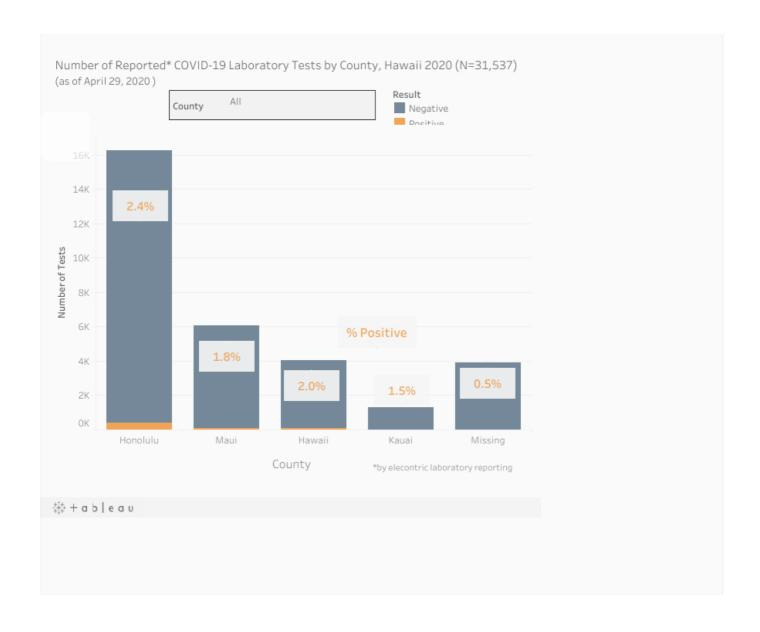
# HAWAII COVID-19 CUMULATIVE NUMBER OF REPORTED LAB TESTS

(Updated daily by 12:00 noon) ^Back to top



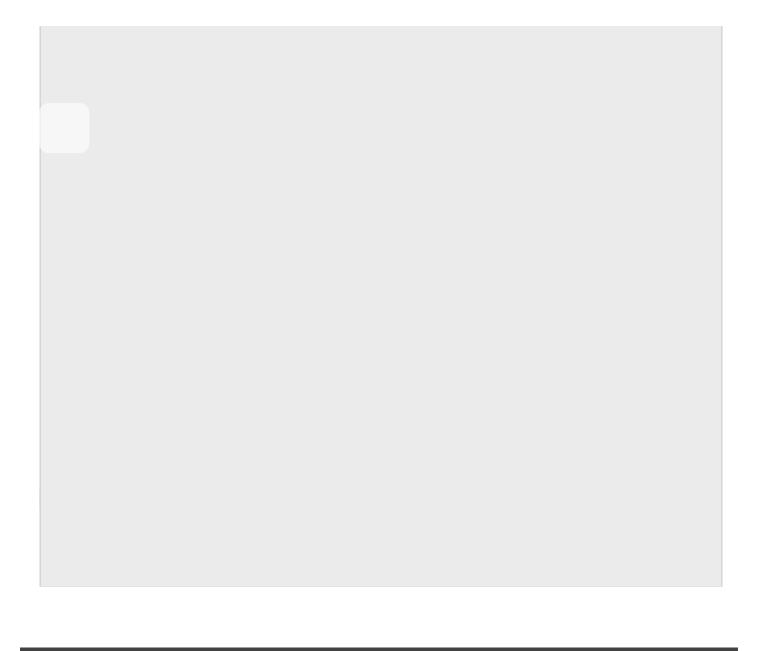
## HAWAII COVID-19 LAB TESTING BY COUNTY

(Updated daily by 12:00 noon) ^Back to top



### HAWAII COVID-19 CASES' RACE COMPARED TO STATE POPULATION

(Updated weekly on Friday) ^Back to top



Official website for the State of Hawaii Department of Health, Disease Outbreak Control Division (DOCD) coronavirus COVID-19 response. Provides information including regular updates, Hawaii daily case counts, symptoms of disease, and prevention messaging.

Powered by **@hawaii.gov** 

Copyright © 2020, State of Hawaii. All rights reserved.