



HOME

TOPICS →

ABOUT US

Subscribe: COVID-19 updates

Sign up to receive email or mobile alerts when this data is updated, as well as other periodic COVID-19 updates.

Not all cases of COVID-19 are tested, so it is not representative of the total number of people in Minnesota who have or had COVID-19.

Data is for cases that were tested and returned positive. Numbers are cumulative since Jan. 20, 2020. All data are preliminary and may change as cases are investigated.

Updated March 31, 2020

Testing

Total approximate number of completed tests: 19,780

- Total approximate number of completed tests from the MDH Public Health Lab: 8,104
- Total approximate number of completed tests from external laboratories: 11,676

Minnesota Case Information

- Total positive: 629
 - Patients who no longer need to be isolated: 288
 - Deaths: 12

Guidance Library

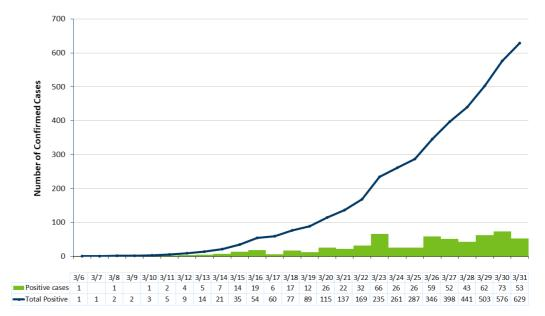
Related Topics

Behavioral Health ar

COVID-19

Infectious Respirator

Illness



(Hmong)

Hospitalization

Koronafayraska Cusı ee 2019

Total cases requiring hospitalization: 112

(Somali)

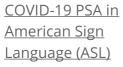
Hospitalized as of today: 56

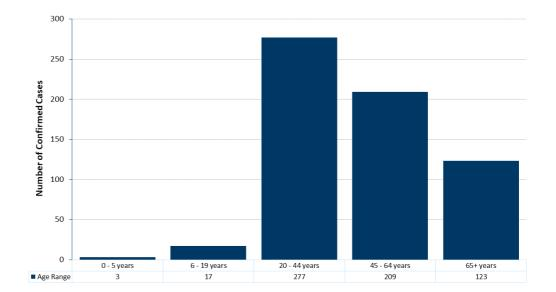
Enfermedad del Coronavirus 2019 (COVID-19)

Hospitalized in ICU as of today: 26

(Spanish)

Demographics





Median Age

62

86

Age Range

33 - 95 years

58 - 95 years

101,400,00

COVID-19 Hotlines

Interpreters available

Health questions: 651-201-3920 or 1-80 657-3903 7 a.m. to 7 p.m.

Schools and child car questions:

651-297-1304 or 1-80

657-3504

7 a.m. to 7 p.m.

	All Cases	40	4 monuns - 104 years
Contact us:	Non-hospitalized cases	42	4 months - 104 years
If you have questions or comments about this page	Hospitalized cases	63	6 - 95 years
comments about this pag	1		1

use our IDEPC Comment F Hospitalized cases in ICU or call 651-201-5414 for th MDH Infectious Disease Epidemiology, Prevention Control Division.

Deaths

•	Gender:	52%	female	e, 48%	male,	0%	other
---	---------	-----	--------	--------	-------	----	-------

Cases by County of Residence

County of residence is confirmed during the case interview. At the time of this posting not all interviews have been completed. The data on this map may not equal the total number of reported positive cases.

County	Cases		
Anoka	23		
Beltrami	4		
Benton	1		
Big Stone	1		
Blue Earth	9		
Brown	2		
Carlton	1		
Carver	10		
Cass	1		
Chisago	3		
Clay	6		
Clearwater	2		
Cottonwood	2		
Dakota	47		
Dodge	8		
Douglas	1		
Faribault	2		
Fillmore	8		
Goodhue	3		
Hennepin	204		
Isanti	2		
Itasca	1		
Jackson	1		
Kandiyohi	2		
Lac qui Parle	1		
Le Sueur	15		
Lincoln	1		
Lyon	1		

Mahnomen	1
Martin	25
Meeker	1
Mower	13
Nicollet	3
Olmsted	53
Otter Tail	1
Ramsey	56
Renville	1
Rice	3
Scott	10
Sherburne	8
Sibley	1
St. Louis	12
Stearns	5
Steele	6
Traverse	2
Wabasha	6
Waseca	3
Washington	39
Watonwan	1
Wilkin	1
Winona	10
Wright	6

We will not release specific locations for any patients being tested in order to protect patient privacy.

Choosing a county on the interactive map above will provide the case count, the legend is located in the upper left. This map will not work if your browser is in compatibility mode.

Health professionals evaluating a patient for suspected coronavirus disease 2019 (COVID-19), should follow guidance for <u>Evaluating and Testing for Coronavirus Disease 2019 (COVID-19)</u>.

2020 News Releases

For more information about the outbreak, potential risks, and protective recommendations, see <u>CDC</u>: <u>Coronavirus Disease 2019 (COVID-19)</u>.

Individual & Family Health

Health Care Facilities, Providers

& Insurance

Data, Statistics and Legislation

Diseases & Conditions

Healthy Communities, Environment

& Workplaces

About MDH

Locations & Directions

Comments & Questions

Privacy Statement & Disclaimer

Equal Opportunity

651-201-5000 Phone 888-345-0823 Toll-free

Information on this website is available in alternative formats upon request.





Updated Tuesday, 31-Mar-2020 14:42:43 CDT