



HOME

TOPICS →

ABOUT US

Subscribe: COVID-19 updates

Sign up to receive email or mobile alerts when this data is updated, as well as other periodic COVID-19 updates.

Not all cases of COVID-19 are tested, so it is not representative of the total number of people in Minnesota who have or had COVID-19.

Data is for cases that were tested and returned positive. Numbers are cumulative since Jan. 20, 2020. All data are preliminary and may change as cases are investigated.

Updated April 2, 2020

Updated daily at 11 a.m., with data current as of 4 p.m. the previous day.

Testing

Total approximate number of completed tests: 22,394

- Total approximate number of completed tests from the MDH Public Health Lab: 8,580
- Total approximate number of completed tests from external laboratories: 13,814

Minnesota Case Information

Total positive: 742

Deaths: 18

Patients who no longer need to be isolated: 373

Guidance Library

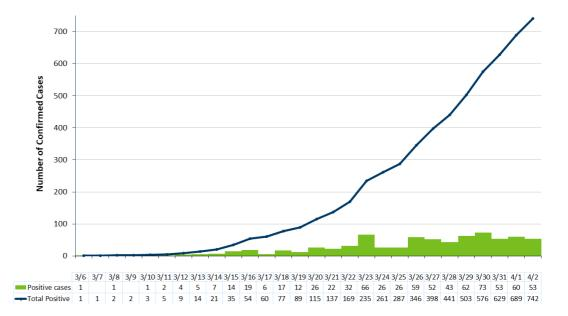
Related Topics

Behavioral Health ar

COVID-19

Infectious Respirator

Illness

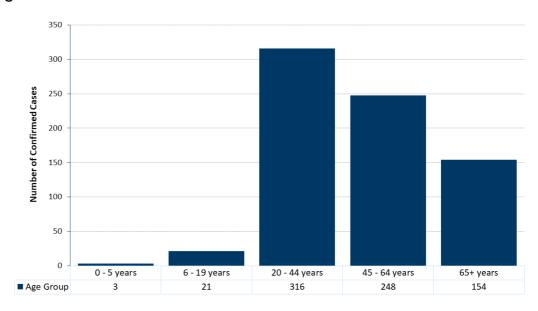


Hospitalization

- Total cases requiring hospitalization: 138
 - Hospitalized as of today: 75
 - Hospitalized in ICU as of today: 38

Demographics

Age

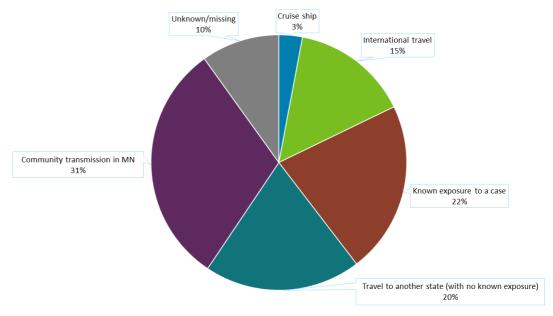


	Median Age	Age Range
All cases	47	4 months - 104 years
Non-hospitalized cases	42	4 months - 104 years
Hospitalized cases	64	6 - 98 years
Hospitalized cases in ICU	63	25 - 98 years
Deaths	83	58 - 95 years

Gender

• 52% female, 48% male, 0% other

Likely Exposure



	Percent of Cases
Cruise ship	3%
International travel	15%
Known exposure to a case	22%
Travel to another state (with no known exposure)	20%
Community transmission in MN	31%
Unknown/missing	10%

Cases by County of Residence

County of residence is confirmed during the case interview. At the time of this posting not all interviews have been completed. The data on this map may not equal the total number of reported positive cases.

County	Cases
Anoka	30

Beltrami	4
	1
Benton	
Big Stone	1
Blue Earth	10
Brown	2
Carlton	3
Carver	10
Cass	1
Chisago	3
Clay	8
Clearwater	2
Cottonwood	5
Crow Wing	2
Dakota	52
Dodge	10
Douglas	1
Faribault	2
Fillmore	9
Freeborn	5
Goodhue	4
Hennepin	235
Isanti	2
Itasca	2
Jackson	1
Kandiyohi	2
Koochiching	1
Lac qui Parle	1
Le Sueur	18
Lincoln	1
Lyon	3
Mahnomen	1
Martin	29
Meeker	1
Mower	15
Nicollet	3
Olmsted	66
Otter Tail	1
Ramsey	67
Renville	2
Rice	3
Scott	10
Sherburne	8
Sibley	1
St. Louis	13
Jr. Louis	١٦

Stearns	5
Steele	6
Traverse	2
Wabasha	6
Waseca	3
Washington	46
Watonwan	3
Wilkin	1
Winona	11
Wright	7
Yellow Medicine	1

We will not release specific locations for any patients being tested in order to protect patient privacy.

Choosing a county on the interactive map above will provide the case count, the legend is located in the upper left. This map will not work if your browser is in compatibility mode.

Health professionals evaluating a patient for suspected coronavirus disease 2019 (COVID-19), should follow guidance for <u>Evaluating and Testing for Coronavirus Disease 2019 (COVID-19)</u>.

2020 News Releases

For more information about the outbreak, potential risks, and protective recommendations, see CDC: Coronavirus Disease 2019 (COVID-19).

2019 Novel Coronavirus

(Hmong)

Koronafayraska Cusub ee 2019

(Somali)

Enfermedad del Coronavirus 2019 (COVID-19)

(Spanish)

<u>American Sign</u> <u>Language (ASL) Videos</u>

COVID-19 Hotlines:

Interpreters available

Health questions: 651-201-3920 or 1-800-657-3903 7 a.m. to 7 p.m. Schools and child care questions: 651-297-1304 or 1-800-657-3504 7 a.m. to 7 p.m.

Contact us:

If you have questions or comments about this page, use our <u>IDEPC Comment Form</u> or call 651-201-5414 for the MDH <u>Infectious Disease</u> <u>Epidemiology, Prevention and Control Division</u>.



Updated Thursday, 02-Apr-2020 11:17:49 CDT