

COVID-19 updates.

Data is for cases that were tested and returned positive. Numbers are cumulative since Jan. 20, 2020. All data are preliminary and may change as cases are investigated.

Not all suspected cases of COVID-19 are tested, so this data is not representative of the total number of people in Minnesota who have or had COVID-19.

Updated April 5, 2020 Updated daily at 11 a.m., with data current as of 4 p.m. the previous day.

Dates provided are those when the case, hospitalization, or death was first posted in this situation report.

# Testing

Total approximate number of completed tests: 26,777

- Total approximate number of completed tests from the MDH Public Health Lab: 8,846
- Total approximate number of completed tests from external laboratories: 17,931

## Minnesota Case Information

- Total positive: 935
  - Patients who no longer need to be isolated: 451

#### Guidance Library

#### **Related Topics**

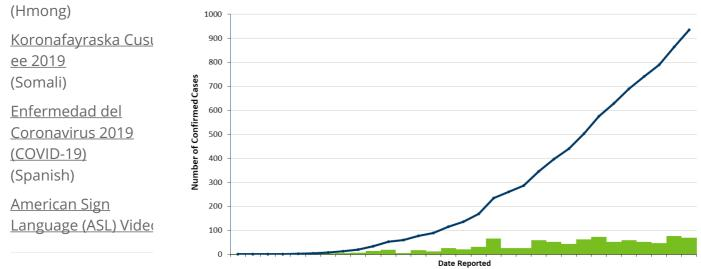
Behavioral Health ar

COVID-19

Infectious Respirator

Illness

2019 Novel Coronavi



**COVID-19 Hotline:** 

Interpreters available

Health questions: 651-201-3920 or 1-8(Deaths 657-3903 7 a.m. to 7 p.m.

Schools and child cai questions: 651-297-1304 or 1-8( 657-3504 7 a.m. to 7 p.m.

### Contact us:

If you have questions or comments about this page use our IDEPC Comment F or call 651-201-5414 for th MDH Infectious Disease Epidemiology, Prevention Control Division.

Total deaths: 29

Positive cases

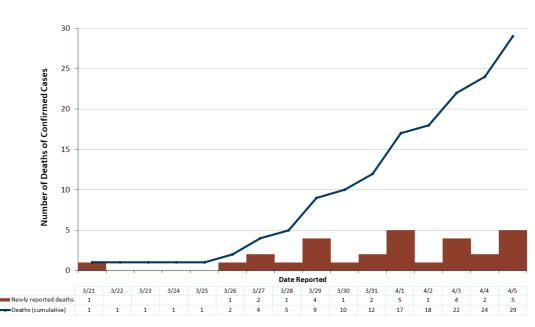
-Total Positive 1 1

3/6 3/7

1 2 2 1

3

1



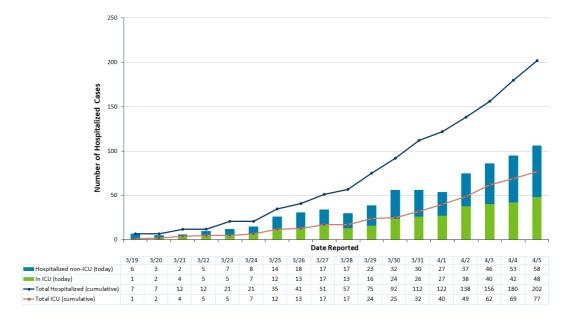
3/8 3/9 3/103/113/123/133/143/153/163/173/183/193/203/213/223/233/243/253/263/273/283/293/303/31 4/1 4/2 4/3 4/4 4/5

 2
 4
 5
 7
 14
 19
 6
 17
 12
 26
 22
 32
 66
 26
 59
 52
 43
 62
 73
 53
 60
 53
 47
 76
 70

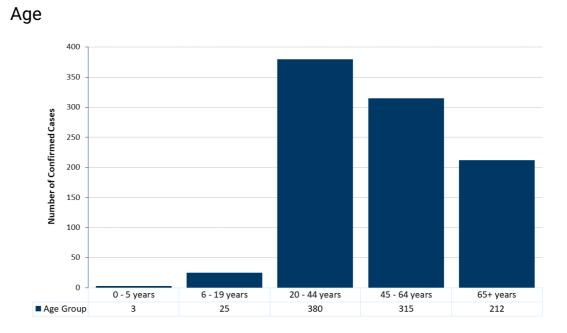
 5
 9
 14
 21
 35
 54
 60
 77
 89
 115
 137
 169
 25
 261
 287
 36
 398
 441
 503
 576
 59
 58
 74
 78
 865
 955

### Hospitalization

- Total cases requiring hospitalization: 202
  - Hospitalized as of today: 106
    - Hospitalized in ICU as of today: 48



### Demographics

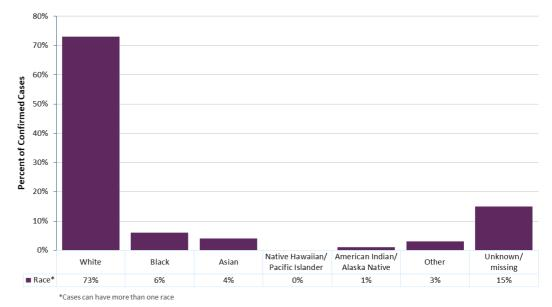


	Median Age	Age Range
All cases	49	4 months - 104 years
Non-hospitalized cases	42	4 months - 104 years
Hospitalized cases	63	6 - 98 years
Hospitalized cases in ICU	63	25 - 95 years
Deaths	86	58 - 100 years

### Gender

51% female, 49% male, 0% other

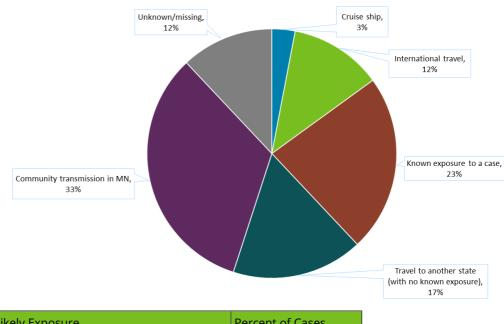
Race



Race	Percent of Cases
White	73%
Black	6%
Asian	4%
Native Hawaiian/ Pacific Islander	0%
American Indian/ Alaska Native	1%
Other	3%
Unknown/missing	15%

Cases can have more than one race.

### Likely Exposure



Likely Exposure	Percent of Cases
Cruise ship	3%
International travel	12%
Known exposure to a case	23%

Travel to another state (with no known exposure)	17%
Community transmission in MN	33%
Unknown/missing	12%

## Cases by County of Residence

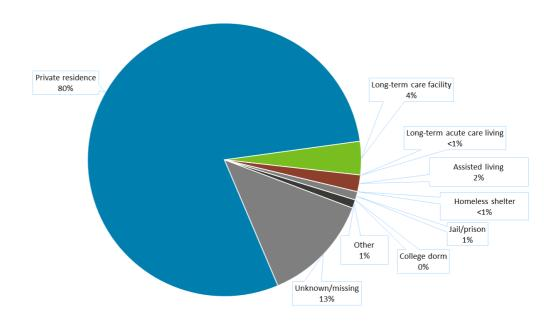
County of residence is confirmed during the case interview. At the time of this posting not all interviews have been completed. The data on this map may not equal the total number of reported positive cases.

County	Cases
Anoka	36
Beltrami	6
Benton	1
Big Stone	1
Blue Earth	15
Brown	3
Carlton	8
Carver	10
Cass	1
Chisago	4
Clay	13
Clearwater	2
Cottonwood	5
Crow Wing	6
Dakota	63
Dodge	10
Douglas	1

Faribault	3
Fillmore	10
Freeborn	10
Goodhue	10
Hennepin	267
Houston	1
Isanti	4
Itasca	2
Jackson	1
Kandiyohi	2
Koochiching	1
Lac qui Parle	1
Le Sueur	20
Lincoln	1
Lyon	3
Mahnomen	1
Martin	32
McLeod	1
Meeker	1
Mower	17
Nicollet	4
Olmsted	95
Otter Tail	1
Pipestone	1
Polk	1
Ramsey	91
Renville	2
Rice	4
Scott	13
Sherburne	10
Sibley	1
St. Louis	15
Stearns	6
Steele	8
Traverse	2
Wabasha	6
Waseca	3
Washington	62
Watonwan	4
Wilkin	2
Winona	14
Wright	9
Yellow Medicine	1

We will not release specific locations for any patients being tested in order to protect patient privacy.

Choosing a county on the interactive map above will provide the case count, the legend is located in the upper left. This map will not work if your browser is in compatibility mode.



### Residence Type

Residence Type	Percent of Cases
Private residence	80%
Long-term care facility	4%
Long-term acute living	<1%
Assisted living	2%
Homeless shelter	0%
Jail/prison	1%
College dorm	0
Other	1%
Unknown/missing	13%

### Long-term Care Facilities with Outbreaks, by County

Outbreak is defined as 1 or more resident(s) or staff with laboratory-confirmed COVID-19. Only facilities with 10 or more residents will be listed.

County	Facility
Anoka	Anoka Rehabilitation and Living Center
Clay	Eventide Lutheran Home
Crow Wing	Minnesota Teen Challenge
Dakota	Brookdale West St. Paul
Dakota	Inverwood Senior Living
Faribault	Friendship Court
Freeborn	Fountain Centers
Hennepin	Catholic Eldercare on Main

Hennepin	Heritage of Edina Inc
Hennepin	Presbyterian Homes of Bloomington
Hennepin	Shalom Home West
Hennepin	Sunrise of Edina
Hennepin	The Glenn Minnetonka
Hennepin	The Sanctuary at Brooklyn Center
Hennepin	The Villa at Bryn Mawr
Hennepin	The Waters of Edina
Hennepin	Vernon Terrace
Hennepin	Walker Methodist Health Center
Martin	Temperance Lake Ridge
Olmsted	Rochester East Health Services
Olmsted	Rochester Rehabilitation and Living Center
Ramsey	Cherrywood Pointe of Roseville LLC
Ramsey	Presbyterian Homes of Arden Hills
Ramsey	The Estates at Roseville LLC
Ramsey	The Waters of White Bear Lake
St. Louis	Superior View Apartments
Washington	Saint Therese of Woodbury
Washington	Stonecrest
Washington	The Encore at Mahtomedi
Washington	The Gables of Boutwells Landing
Wilkin	St. Francis Home
Winona	Sauer Health Care

- Minnesota COVID-19 Public Dashboard
- Minnesota's COVID-19 Response and Preparation Capacity
- CDC: Coronavirus Disease 2019 (COVID-19) Cases in the U.S.

#### Individual & Family Health

Health Care Facilities, Providers & Insurance

Data, Statistics and Legislation

Diseases & Conditions

Healthy Communities, Environment & Workplaces

About MDH

Locations & Directions

Comments & Questions

Privacy Statement & Disclaimer

**Equal Opportunity** 

651-201-5000 Phone 888-345-0823 Toll-free

Information on this website is available in alternative formats upon request.



Updated Sunday, 05-Apr-2020 13:15:21 CDT