



HOME

TOPICS -

**ABOUT US** 

#### Subscribe: COVID-19 updates

Sign up to receive email or mobile alerts when this data is updated, as well as other periodic COVID-19 updates.

Data is for cases that were tested and returned positive. Numbers are cumulative since Jan. 20, 2020. All data are preliminary and may change as cases are investigated.

Not all suspected cases of COVID-19 are tested, so this data is not representative of the total number of people in Minnesota who have or had COVID-19.

Updated April 9, 2020

Updated daily at 11 a.m., with data current as of 4 p.m. the previous day.

Dates provided are those when the case, hospitalization, or death was first posted in this situation report.

# **Testing**

Total approximate number of completed tests: 32,294

- Total approximate number of completed tests from the MDH Public Health Lab: 9,092
- Total approximate number of completed tests from external laboratories: 23,202

#### Minnesota Case Information

- Total positive: 1,242
  - Patients who no longer need to be isolated: 675

**Guidance Library** 

#### **Related Topics**

Behavioral Health ar

COVID-19

Infectious Respirator

Illness



# COVID-19 information in oth languages:

2019 Novel Coronavi (Hmong)

Koronafayraska Cusi ee 2019

(Somali)

Enfermedad del

Coronavirus 2019

(COVID-19)

(Spanish)

American Sign

Language (ASL) Video

#### **COVID-19 Hotline:**

Interpreters available

Health questions: 651-201-3920 or 1-80 657-3903

7 a.m. to 7 p.m.

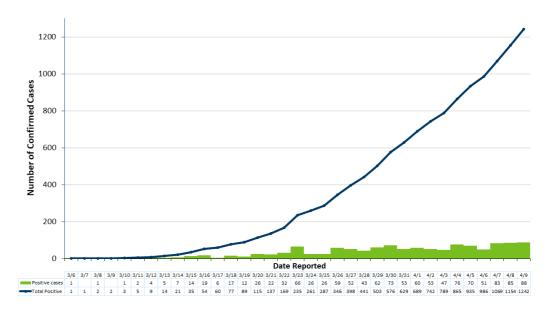
Schools and child calquestions:

651-297-1304 or 1-80 657-3504

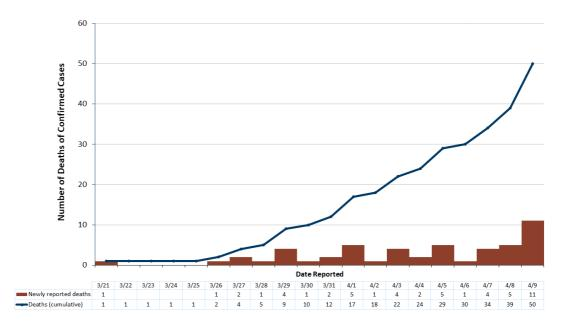
7 a.m. to 7 p.m.

#### Contact us:

If you have questions or comments about this page use our <u>IDEPC Comment F</u> or call 651-201-5414 for th MDH <u>Infectious Disease</u> <u>Epidemiology, Prevention Control Division</u>.



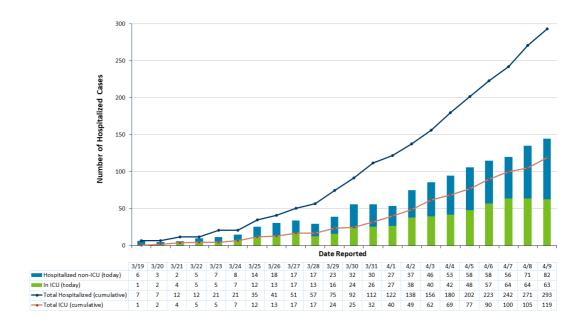
Total deaths: 50



## Hospitalization

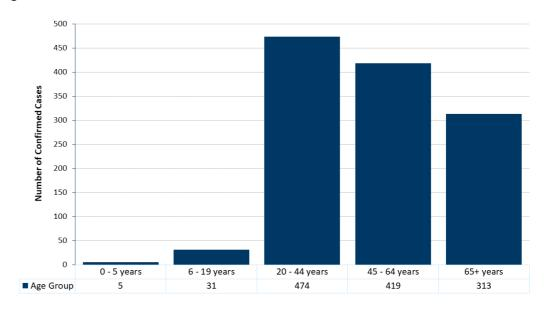
Total cases requiring hospitalization: 293

- Hospitalized as of today: 145
  - Hospitalized in ICU as of today: 63



# **Demographics**

### Age

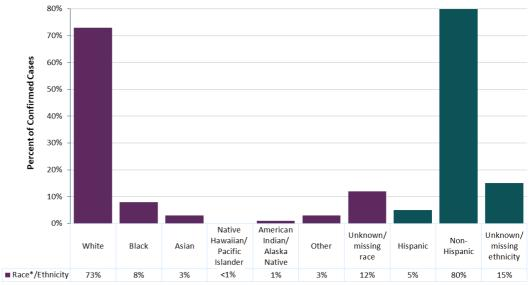


	Median Age	Age Range
All cases	51	4 months - 104 years
Non-hospitalized cases	43	4 months - 104 years
Hospitalized cases	64	6 - 98 years
Hospitalized cases in ICU	63	25 - 95 years
Deaths	87	56 - 100 years

#### Gender

• 52% female, 48% male, 0% other

#### Race & Ethnicity

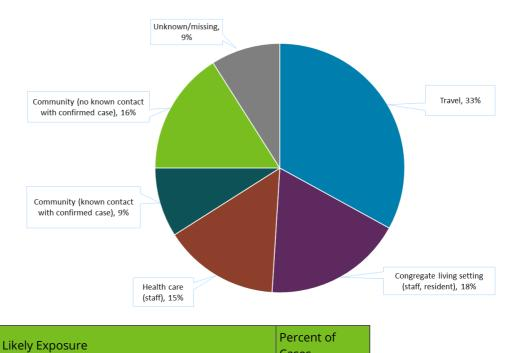


\*Cases can have more than one race

Race	Percent of Cases	Percent of Deaths
White	73%	88%
Black	8%	2%
Asian	3%	2%
Native Hawaiian/ Pacific Islander	<1%	2%
American Indian/ Alaska Native	1%	0%
Other	3%	0%
Unknown/missing	12%	6%
Ethnicity	Percent of Cases	Percent of Deaths
Hispanic	5%	2%
Non-Hispanic	80%	92%
Unknown/missing	15%	6%

Cases can have more than one race.

# Likely Exposure



Cases

Travel	33%
Congregate Living Setting (staff or resident)	18%
Health Care (staff)	15%
Community (known contact with confirmed case)	9%
Community (no known contact with confirmed case)	16%
Unknown/missing	9%

# Cases by County of Residence

County of residence is confirmed during the case interview. At the time of this posting not all interviews have been completed. The data on this map may not equal the total number of reported positive cases.

County	Cases	Deaths
Anoka	53	0
Beltrami	5	0
Benton	1	0
Big Stone	1	0
Blue Earth	22	0
Brown	7	0
Carlton	15	0
Carver	10	0
Cass	3	0
Chisago	5	1
Clay	23	0
Clearwater	2	0
Cottonwood	5	0
Crow Wing	13	0
Dakota	79	3

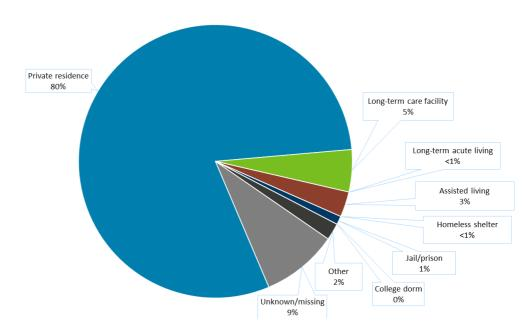
Dodge	13	0
Douglas	1	0
Faribault	4	0
Fillmore	10	0
Freeborn	20	0
Goodhue	14	0
Hennepin	375	25
Houston	1	0
Isanti	4	0
Itasca	2	0
Jackson	1	0
Kandiyohi	2	0
Koochiching	1	0
Lac qui Parle	1	0
Le Sueur	20	0
Lincoln	2	0
Lyon	5	0
Mahnomen	1	0
Martin	35	4
McLeod	2	0
Meeker	2	0
Mower	20	0
Murray	1	0
Nicollet	5	0
Olmsted	114	2
Otter Tail	3	0
Pine	2	0
Pipestone	1	0
Polk	1	0
Ramsey	121	5
Redwood	1	0
Renville	2	0
Rice	4	0
Roseau	1	0
Scott	19	1
	9	
Sherburne		0
Sibley	1	0
St. Louis	33	1
Stearns	7	0
Steele	8	0
Swift	1	0
Traverse	2	0
Wabasha	6	0
Waseca	3	0

Washington	72	2
Watonwan	4	0
Wilkin	5	1
Winona	20	5
Wright	12	0
Yellow Medicine	2	0

We will not release specific locations for any patients being tested in order to protect patient privacy.

Choosing a county on the interactive map above will provide the case count, the legend is located in the upper left. This map will not work if your browser is in compatibility mode.

# Residence Type



Residence Type	Percent of Cases
Private residence	80%
Long-term care facility	5%
Long-term acute living	<1%
Assisted living	3%
Homeless shelter	<1%
Jail/prison	1%
College dorm	0%
Other	2%
Unknown/missing	9%

# Congregate Care Facilities with Outbreaks, by County

Outbreak is defined as 1 or more resident(s) or staff with laboratory-confirmed COVID-19.

County	Facility
Anoka	Homestead at Anoka
Anoka	Select Senior Living of Coon Rapids

Brown	St. John Lutheran Home
Clay	Eventide Lutheran Home
Clay	Moorhead Rehab and HCC
Crow Wing	Minnesota Teen Challenge
Dakota	Brookdale West St. Paul
Dakota	Inverwood Senior Living
Dakota	Vista Prairie at River Heights
Faribault	Friendship Court
Freeborn	Fountain Centers
Hennepin	Benedictine Health Center of Minneapolis
Hennepin	Catholic Eldercare on Main
Hennepin	Cedars at St. Louis Park A Villa
Hennepin	Copperfield Hill - The Lodge
Hennepin	Heritage of Edina Inc
Hennepin	Homeward Bound Inc. Brooklyn Park
Hennepin	Mount Olivet Careview Home
Hennepin	North Ridge Health and Rehab
Hennepin	Parkshore Senior Campus LLC
Hennepin	Presbyterian Homes of Bloomington
Hennepin	Sholom Home West
Hennepin	Saint Terese of New Hope
Hennepin	Sunrise of Edina
Hennepin	The Glenn Minnetonka
Hennepin	The Sanctuary at Brooklyn Center
Hennepin	The Villa at Bryn Mawr
Hennepin	The Waters of Edina
Hennepin	Vernon Terrace
Hennepin	Walker Methodist Health Center
Koochiching	Good Samaritan Society -International Falls
Martin	Temperance Lake Ridge
Nicollet	Oak Terrace Assisted Living
Olmsted	Rochester East Health Services
Olmsted	Rochester Rehabilitation and Living Center
Ramsey	Cherrywood Pointe of Roseville (on Cleveland) LLC
Ramsey	Galtier A Villa Center
Ramsey	New Brighton A Villa Center
Ramsey	New Brighton Care Center
Ramsey	Presbyterian Homes of Arden Hills
Ramsey	Rose of Sharon A Villa Center
Ramsey	The Estates at Roseville LLC
Ramsey	The Waters of White Bear Lake
St. Louis	Saint Ann's Residence
St. Louis	Superior View Apartments
Washington	Saint Therese of Woodbury

Washington	Stonecrest
Washington	The Encore at Mahtomedi
Washington	The Gables of Boutwells Landing
Wilkin	St. Francis Home
Winona	Sauer Health Care
Wright	Riverview Landing
Wright	The Estates at Delano LLC

Facilities with a total resident capacity of less than 10 beds will not be listed.

- Minnesota COVID-19 Public Dashboard
- Minnesota's COVID-19 Response and Preparation Capacity
- CDC: Coronavirus Disease 2019 (COVID-19) Cases in the U.S.

