



HOME

TOPICS ▼

ABOUT US

Situation Update for Coronavirus Disease 2019 (COVID-19)

Subscribe: COVID-19 updates

Sign up to receive email or mobile alerts when this data is updated, as well as other periodic COVID-19 updates.

Data is for cases that were tested and returned positive. Numbers are cumulative since Jan. 20, 2020. All data are preliminary and may change as cases are investigated.

Not all suspected cases of COVID-19 are tested, so this data is not representative of the total number of people in Minnesota who have or had COVID-19.

Updated April 10, 2020

Updated daily at 11 a.m., with data current as of 4 p.m. the previous day.

Dates provided are those when the case, hospitalization, or death was first posted in this situation report.

On this page:

Testing

Minnesota Case Overview

Hospitalization

Case Demographics

Care Facilities

Testing

Total approximate number of completed tests: 33,894

- Total approximate number of completed tests from the MDH Public Health Lab: 9,185
- Total approximate number of completed tests from external laboratories: 24,709

Infectious Respirator

Illness



COVID-19 information in oth languages:

2019 Novel Coronavi (Hmong)

Koronafayraska Cusi ee 2019

(Somali)

Enfermedad del

Coronavirus 2019

(COVID-19)

(Spanish)

American Sign

Language (ASL) Video

COVID-19 Hotline:

Interpreters available

Health questions: 651-201-3920 or 1-80 657-3903 7 a.m. to 7 p.m.

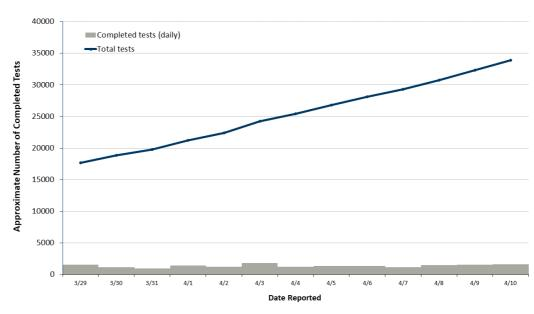
Schools and child car questions:

651-297-1304 or 1-80 657-3504

7 a.m. to 7 p.m.

Contact us:

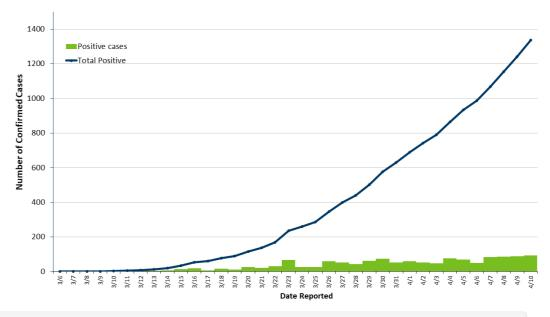
If you have questions or comments about this page use our <u>IDEPC Comment F</u> or call 651-201-5414 for th MDH <u>Infectious Disease</u> <u>Epidemiology, Prevention Control Division</u>.



Testing data table

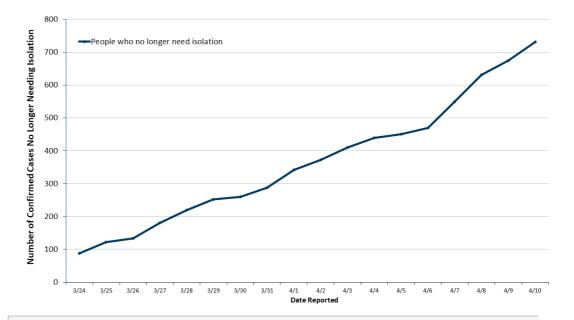
Minnesota Case Overview

Total positive: 1,336



Positive case data table

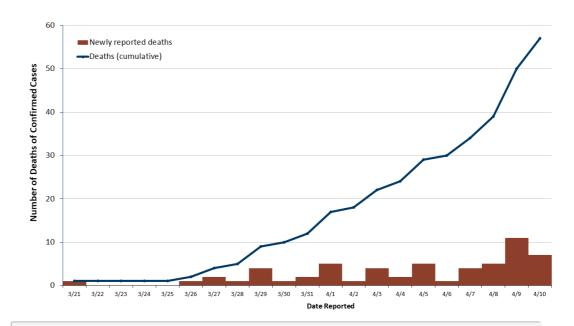
Patients no longer needing isolation: 732



No longer needing isolation data table



Deaths: 57



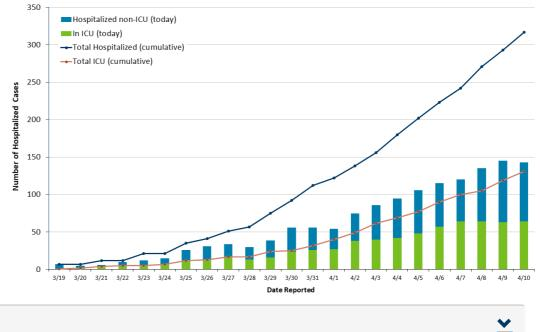
Deaths data table



Hospitalization

Total cases requiring hospitalization: 317

- Hospitalized as of today: 143
 - Hospitalized in ICU as of today: 64

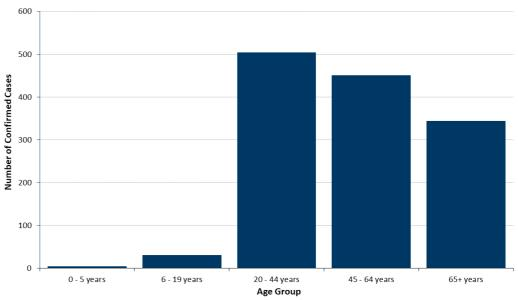


Hospitalization data table



Case Demographics

Age

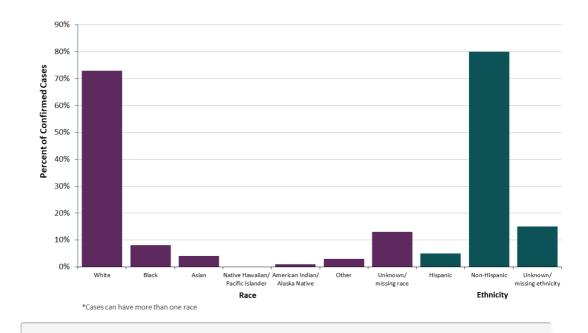


Age group data table More age data: Age median and range (all cases, non-hospitalized, hospitalized and deaths)

Gender

52% female, 48% male, 0% other

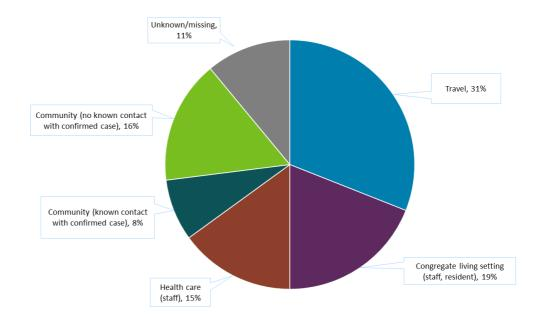
Race & Ethnicity



Race and ethnicity data table:
Including race and ethnicity of deaths

Cases can have more than one race.

Likely Exposure



Likely exposure data table

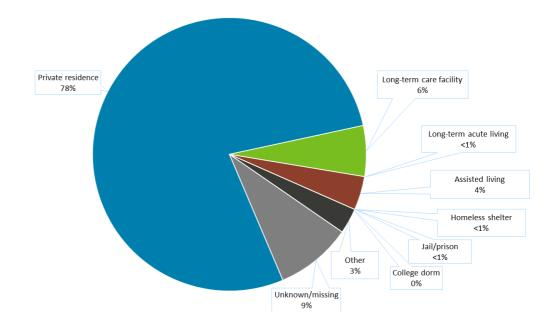


Cases by County of Residence

County of residence is confirmed during the case interview. At the time of this posting not all interviews have been completed. The data on this map may not equal the total number of reported positive cases.



Residence Type



Residence type data table



Care Facilities

Congregate Care Facilities with Exposures, by County



- Minnesota COVID-19 Public Dashboard
- Minnesota's COVID-19 Response and Preparation Capacity
- CDC: Coronavirus Disease 2019 (COVID-19) Cases in the U.S.

Individual & Family Health

Health Care Facilities, Providers

& Insurance

Data, Statistics and Legislation

Diseases & Conditions

Healthy Communities, Environment

& Workplaces

About MDH

Locations & Directions

Comments & Questions

Privacy Statement & Disclaimer

Equal Opportunity

651-201-5000 Phone 888-345-0823 Toll-free

Information on this website is available in alternative formats upon request.





Friday, 10-Apr-2020 11:37:11 CDT