



HOME

TOPICS -

ABOUT US

Subscribe: COVID-19 updates

Sign up to receive email or mobile alerts when this data is updated, as well as other periodic COVID-19 updates.

Data is for cases that were tested and returned positive. Numbers are cumulative since Jan. 20, 2020. All data are preliminary and may change as cases are investigated.

Not all suspected cases of COVID-19 are tested, so this data is not representative of the total number of people in Minnesota who have or had COVID-19.

Updated April 15, 2020.

Updated daily at 11 a.m., with data current as of 4 p.m. the previous day. Data for April 12 was as of 8 p.m. the previous day.

Dates provided are those when the case, hospitalization, or death was first posted in this situation report.

On this page:

Testing

Minnesota Case Overview

laboratories: 30,634

Hospitalization

Case Demographics

Care Facilities

Expand All Contract All

Testing

Total approximate number of completed tests: 40,242

Total approximate number of completed tests from the MDH Public Health Lab: 9,608

Total approximate number of completed tests from external

Guidance Library

Related Topics

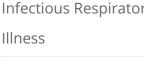
Disaster

Mental/Behavioral

Health and COVID-19

COVID-19 Research

Studies in Minnesota





COVID-19 information in oth languages:

2019 Novel Coronavi

(Hmong)

Koronafayraska Cusi

ee 2019

(Somali)

Testing data table

Minnesota Case Overview

Enfermedad del

Coronavirus 2019

(COVID-19)

(Spanish)

American Sign

Language (ASL) Video

COVID-19 Hotline:

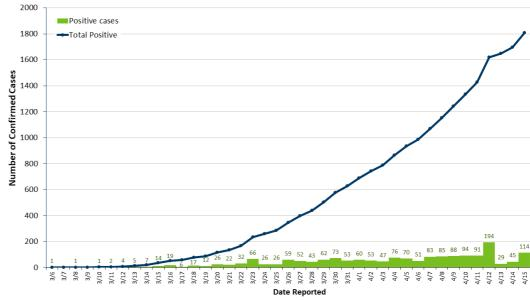
Interpreters available

Health questions: 651-201-3920 or 1-80 657-3903

7 a.m. to 7 p.m.

Schools and child car questions: 651-297-1304 or 1-80 657-3504

Total positive: 1,809



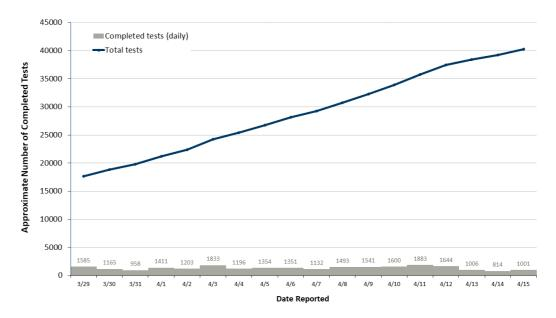
Positive case data table

Patients no longer needing isolation: 940

Contact us:

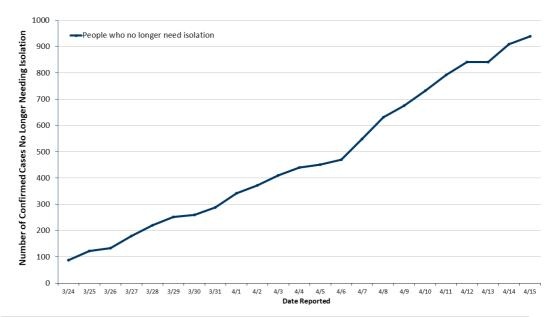
8 a.m. to 6 p.m.

If you have questions or comments about this page use our **IDEPC** Comment F or call 651-201-5414 for th





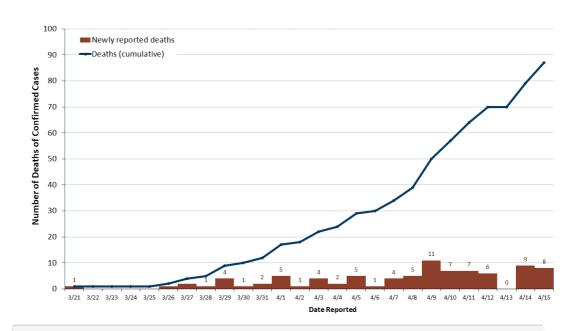
MDH <u>Infectious Disease</u> <u>Epidemiology, Prevention</u> <u>Control Division</u>.



No longer needing isolation data table



Deaths: 87



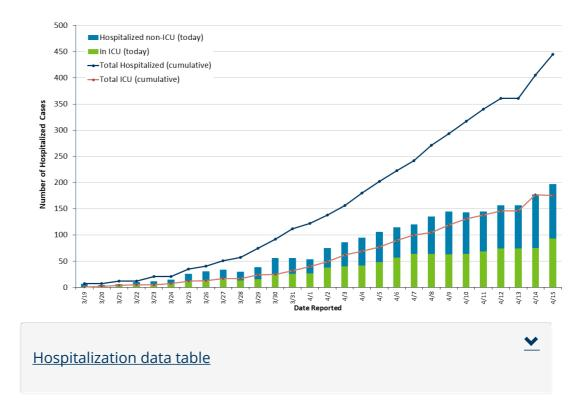
Deaths data table



Hospitalization

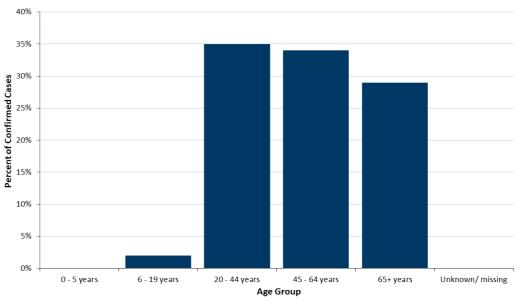
Total cases requiring hospitalization: 445

- Hospitalized as of today: 197
 - Hospitalized in ICU as of today: 93



Case Demographics

Age



Age group data table

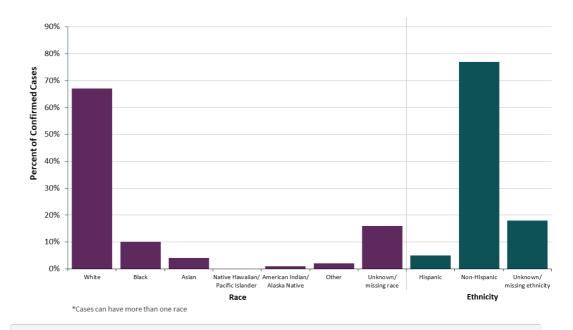
More age data: Age median and range (all cases, non-hospitalized, hospitalized and deaths)

Gender

52% female, 48% male, 0% other

Percentages have been rounded.

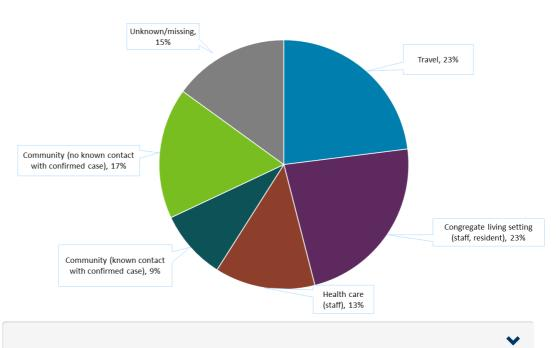
Race & Ethnicity



Race and ethnicity data table:
Including race and ethnicity of deaths

Cases can have more than one race.

Likely Exposure



Likely exposure data table

Cases by County of Residence

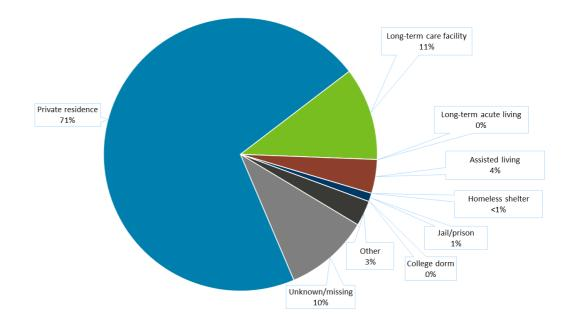
County of residence is confirmed during the case interview. At the time of this posting not all interviews have been completed. The county residence data may not equal the total number of reported positive cases.





Esri, HERE, NPS

Residence Type



Residence type data table



Care Facilities

Congregate Care Facilities with Exposures, by County



- Minnesota COVID-19 Public Dashboard
- Minnesota's COVID-19 Response and Preparation Capacity
- CDC: Coronavirus Disease 2019 (COVID-19) Cases in the U.S.
- Minnesota COVID-19 Modeling

Individual & Family Health

Health Care Facilities, Providers

& Insurance

Data, Statistics and Legislation

Diseases & Conditions

Healthy Communities, Environment

& Workplaces

About MDH

Locations & Directions

Comments & Questions

Privacy Statement & Disclaimer

Equal Opportunity

651-201-5000 Phone 888-345-0823 Toll-free

Information on this website is available in alternative formats upon request.





Wednesday, 15-Apr-2020 10:51:04 CDT