



HOME

TOPICS -

**ABOUT US** 

Subscribe: COVID-19 updates

Sign up to receive email or mobile alerts when this data is updated, as well as other periodic COVID-19 updates.

Data is for cases that were tested and returned positive. Numbers are cumulative since Jan. 20, 2020. All data are preliminary and may change as cases are investigated.

Not all suspected cases of COVID-19 are tested, so this data is not representative of the total number of people in Minnesota who have or had COVID-19.

Updated April 15, 2020.

Updated daily at 11 a.m., with data current as of 4 p.m. the previous day. Data for April 12 was as of 8 p.m. the previous day.

Dates provided are those when the case, hospitalization, or death was first posted in this situation report.

On this page:

**Testing** 

Minnesota Case Overview

laboratories: 30,634

**Hospitalization** 

Case Demographics

Care Facilities

Expand All Contract All

### **Testing**

Total approximate number of completed tests: 40,242

Total approximate number of completed tests from the MDH Public Health Lab: 9,608

Total approximate number of completed tests from external

**Guidance Library** 

### **Related Topics**

Disaster

Mental/Behavioral

Health and COVID-19

COVID-19 Research

Studies in Minnesota





# COVID-19 information in oth languages:

2019 Novel Coronavi

(Hmong)

Koronafayraska Cusi

ee 2019

(Somali)

Testing data table

resting data table

### Minnesota Case Overview

Enfermedad del

Coronavirus 2019

(COVID-19)

(Spanish)

American Sign

Language (ASL) Video

### **COVID-19 Hotlines**

Interpreters available

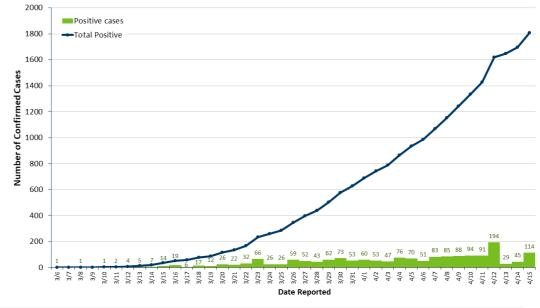
Health questions: 651-201-3920 or 1-80 657-3903

7 a.m. to 7 p.m.

Schools and child car questions: 651-297-1304 or 1-80 657-3504

8 a.m. to 6 p.m.

Total positive: 1,809

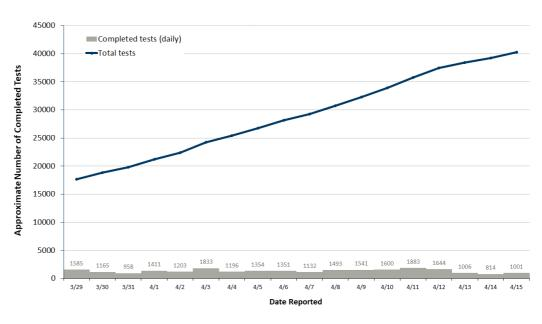


### Positive case data table

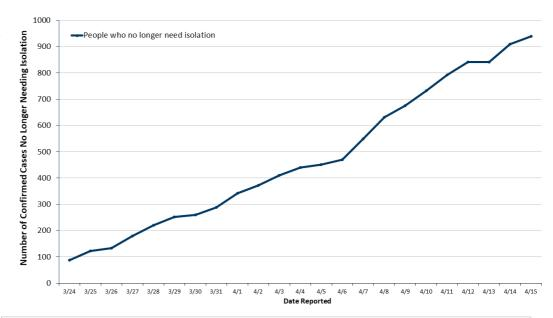
Patients no longer needing isolation: 940

### Contact us:

If you have questions or comments about this page use our <u>IDEPC Comment F</u> or call 651-201-5414 for th



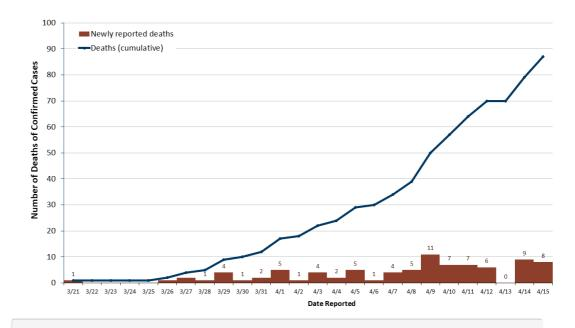
MDH <u>Infectious Disease</u> <u>Epidemiology, Prevention</u> <u>Control Division</u>.



### No longer needing isolation data table



Deaths: 87



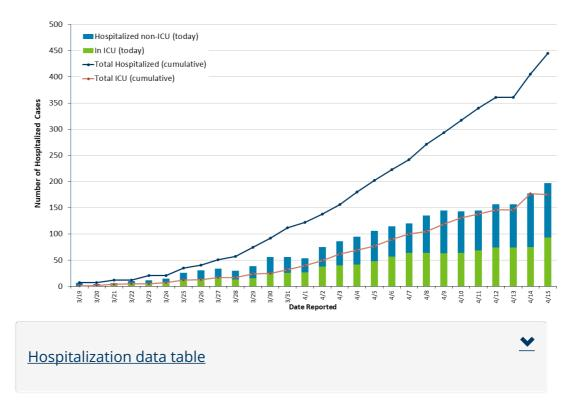
### Deaths data table



# Hospitalization

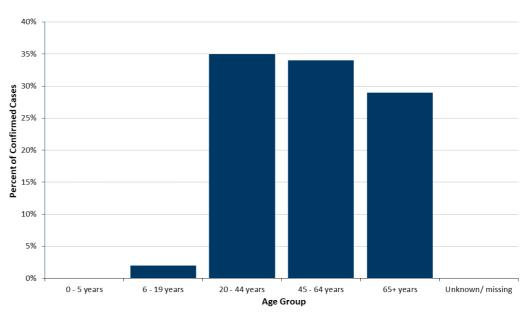
Total cases requiring hospitalization: 445

- Hospitalized as of today: 197
  - Hospitalized in ICU as of today: 93



# Case Demographics

# Age



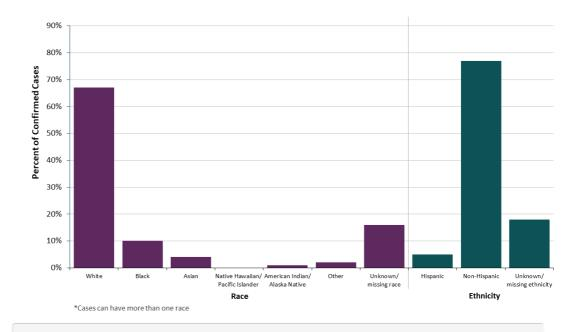
# Age group data table More age data: Age median and range (all cases, non-hospitalized, hospitalized and deaths)

### Gender

• 52% female, 48% male, 0% other

Percentages have been rounded.

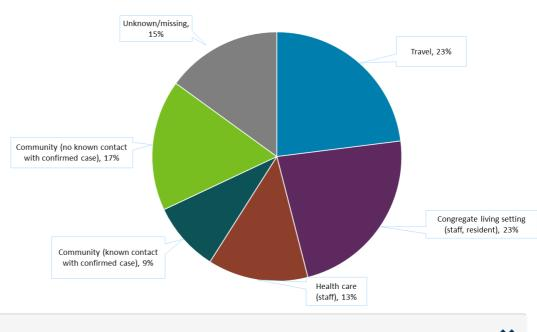
# Race & Ethnicity



Race and ethnicity data table:
Including race and ethnicity of deaths

Cases can have more than one race.

# Likely Exposure



Likely exposure data table

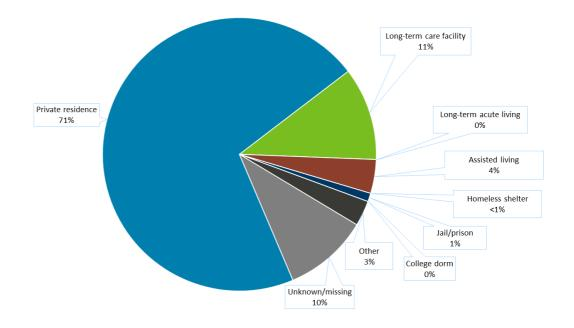


# Cases by County of Residence

County of residence is confirmed during the case interview. At the time of this posting not all interviews have been completed. The county residence data may not equal the total number of reported positive cases.



### Residence Type



Residence type data table

# **Care Facilities**

Congregate Care Facilities with Exposures, by County



- Minnesota COVID-19 Public Dashboard
- Minnesota's COVID-19 Response and Preparation Capacity
- CDC: Coronavirus Disease 2019 (COVID-19) Cases in the U.S.
- Minnesota COVID-19 Modeling

Individual & Family Health

Health Care Facilities, Providers

& Insurance

Data, Statistics and Legislation

Diseases & Conditions

Healthy Communities, Environment

& Workplaces

About MDH

Locations & Directions

Comments & Questions

Privacy Statement & Disclaimer

**Equal Opportunity** 

651-201-5000 Phone 888-345-0823 Toll-free

Information on this website is available in alternative formats upon request.





Wednesday, 15-Apr-2020 10:51:04 CDT