



HOME

TOPICS -

ABOUT US

Subscribe: COVID-19 updates

Sign up to receive email or mobile alerts when this data is updated, as well as other periodic COVID-19 updates.

Data is for cases that were tested and returned positive. Numbers are cumulative since Jan. 20, 2020. All data are preliminary and may change as cases are investigated.

Not all suspected cases of COVID-19 are tested, so this data is not representative of the total number of people in Minnesota who have or had COVID-19.

Updated April 24, 2020.

Updated daily at 11 a.m., with data current as of 4 p.m. the previous day. Data for April 12 was as of 8 p.m. the previous day.

Dates provided are those when the case, hospitalization, or death was first posted in this situation report.

On this page:

Testing

Minnesota Case Overview

Hospitalization

Case Demographics

Care Facilities

Expand All Contract All

Testing

Total approximate number of completed tests: 53,787

Total approximate number of completed tests from the MDH Public Health Lab: 10,954

Guidance Library

Related Topics

Supporting Mental V

being During COVID-

COVID-19 Research

Studies in Minnesota

Infectious Respirator

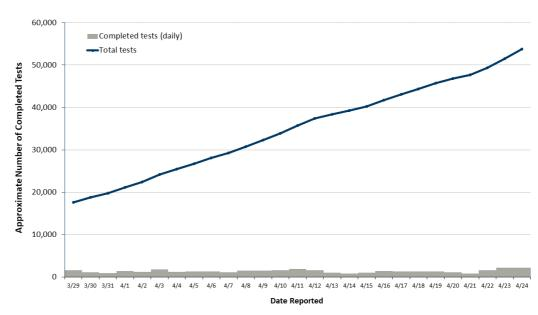
 Total approximate number of completed tests from external laboratories: 42,833



Request for Services COVID-19 Diverse

Media Messaging





COVID-19 Hotlines

Interpreters available

Health questions: 651-201-3920 or 1-8(<u>Testing data table</u> 657-3903

7 a.m. to 7 p.m.

Schools and child car Minnesota Case Overview

questions:

651-297-1304 or 1-8(Total positive: 3,185

657-3504

8 a.m. to 6 p.m.

COVID-19 information in oth languages:

2019 Novel Coronavi

(Hmong)

Koronafayraska Cusi

ee 2019

(Somali)

Enfermedad del

Coronavirus 2019

(COVID-19)

(Spanish)

Positive case data table

Patients no longer needing isolation: 1,594

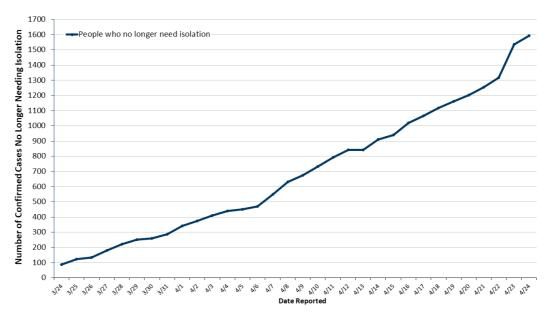
American Sign

Language (ASL) Video

Contact us:

If you have questions or comments about this page

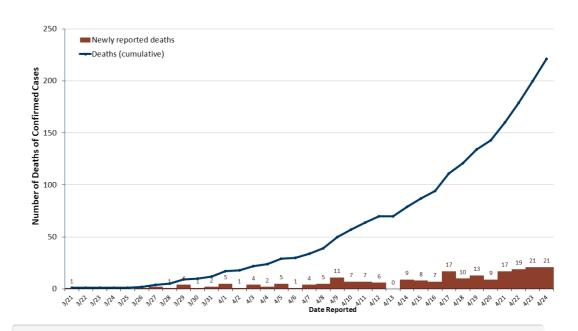
3400 Positive cases 3200 Total Positive 3000 2800 2600 2400 2200 2000 1800 1600 1400 1200 1000 600 400 200 3/19 3/20 3/21 3/22 3/24 3/26 3/26 3/30 3/30 3/31 4/1 4/1 4/3 4/3 4/5 use our <u>IDEPC Comment F</u> or call 651-201-5414 for th MDH <u>Infectious Disease</u> <u>Epidemiology, Prevention Control Division</u>.



No longer needing isolation data table



Deaths:221



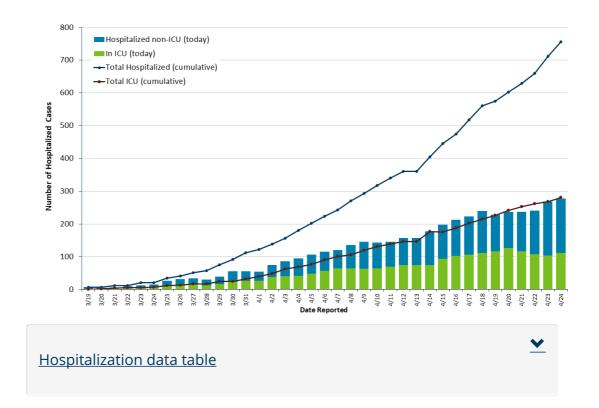
Deaths data table



Hospitalization

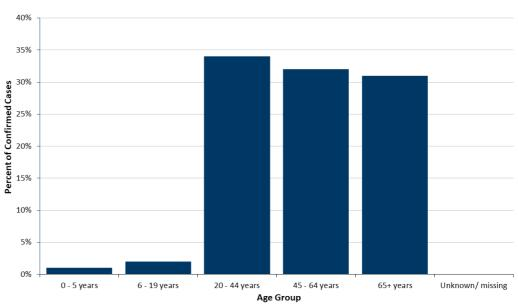
Total cases requiring hospitalization: 756

- Hospitalized as of today: 278
 - Hospitalized in ICU as of today: 111



Case Demographics

Age



Age group data table

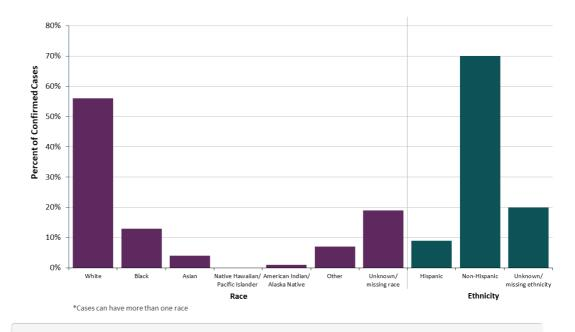
More age data: Age median and range (all cases, non-hospitalized, hospitalized and deaths)

Gender

50% female, 49% male, 0% other, 1% unknown/missing

Percentages have been rounded.

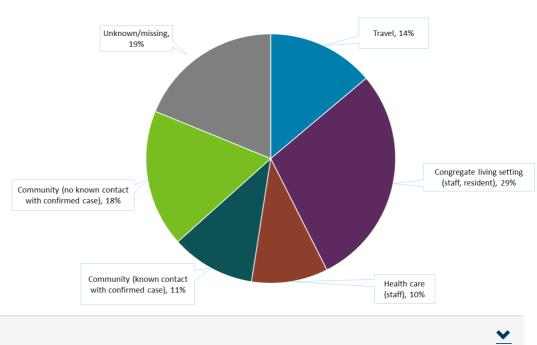
Race & Ethnicity



Race and ethnicity data table: Including race and ethnicity of deaths

Cases can have more than one race.

Likely Exposure



Likely exposure data table

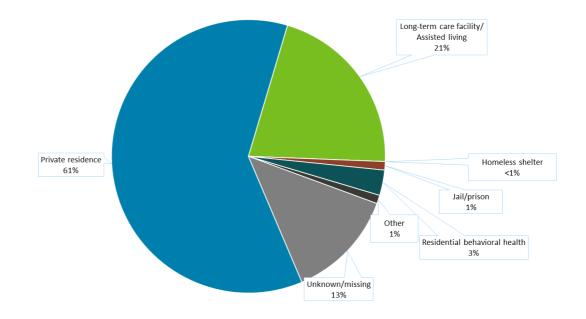


Cases by County of Residence

County of residence is confirmed during the case interview. At the time of this posting not all interviews have been completed. The county residence data may not equal the total number of reported positive cases.



Residence Type



Residence type data table



MN DOC: COVID-19 Testing of People Incarcerated in MN Prisons

Care Facilities

Congregate Care Facilities with Exposures, by County



- Minnesota COVID-19 Public Dashboard
- Minnesota's COVID-19 Response and Preparation Capacity
- CDC: Coronavirus Disease 2019 (COVID-19) Cases in the U.S.
- Minnesota COVID-19 Modeling

Individual & Family Health

Health Care Facilities, Providers

& Insurance

Data, Statistics and Legislation

Diseases & Conditions

Healthy Communities, Environment

& Workplaces

About MDH

Locations & Directions

Comments & Questions

Privacy Statement & Disclaimer

Equal Opportunity

651-201-5000 Phone 888-345-0823 Toll-free

Information on this website is available in alternative formats upon request.





Friday, 24-Apr-2020 09:42:34 CDT