

HOME

TOPICS ▼

ABOUT US

COVID-19 updates.

Updated August 12, 2020

Updated daily at 11 a.m., with data current as of 4 p.m. the previous day.

Data is for cases that were tested and returned positive. All data is preliminary and may change as cases are investigated. Many data points are collected during case interviews. Data presented below is for all cases, regardless of interview status. Data for cases pending interview may be listed as "unknown/missing."

Not all suspected cases of COVID-19 are tested, so this data is not representative of the total number of people in Minnesota who have or had COVID-19. Cumulative numbers are since Jan. 20, 2020.

On this page:

Daily Update

Testing

Minnesota Case Overview

Hospitalization

Case Demographics

Likely Exposure

Residence

Weekly Report

Care Facilities

Other COVID-19 Data and Statistics

Expand All Contract All

Daily Update:

Because all data is preliminary, the change in number of cumulative positive cases and deaths from one day to the next may not equal the newly reported cases or deaths.

Euncarion

Related Topics

COVID-19 Research

Studies in Minnesota

COVID-19 Contracts

Diverse Media

Messaging and



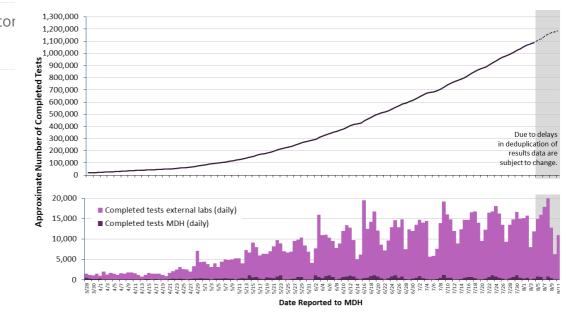
Community Outreac Testing


Disabilities and Uniq
Total approximate number of completed tests: 1,188,288
Health Needs During

COVID-19

Total approximate number of people tested: 952,785

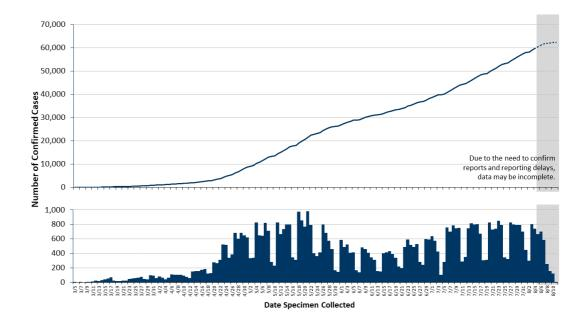
Infectious Respirator
Illness





Minnesota Case Overview

- Total positive cases: 62,303
 - Number of health care workers: 6,963





Patients no longer needing isolation

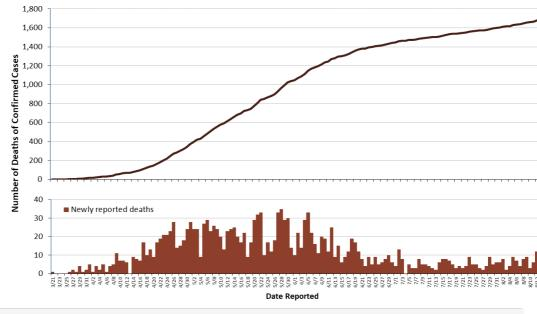
Patients no longer needing isolation: 55,855

More about patients no longer needing isolation



Deaths

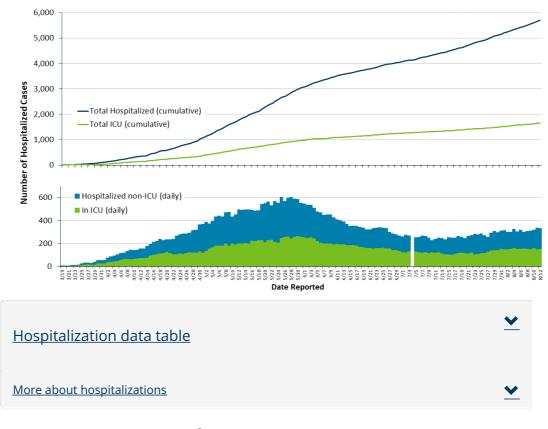
- Deaths: 1,678
 - Deaths among cases that resided in long-term care or assisted living facilities: 1,260
- Probable COVID-19 Deaths*: 46
 - * COVID-19 listed on death certificate but a positive test not documented for the person.



Hospitalization

Total cases hospitalized: 5,711

- Hospitalized as of today: 335
 - Hospitalized in ICU as of today: 154




Case Demographics

Age




Gender



Race & Ethnicity

Y

Likely Exposure



Not all cases among health care workers have a likely exposure as health care staff.

Residence

Cases by County of Residence

County of residence is confirmed during the case interview. At the time of this posting not all interviews have been completed.



Residence Type

Residence type data table



MN DOC: COVID-19 Testing of People Incarcerated in MN Prisons

Weekly Report

This report includes more detailed information on testing, demographics, syndromic surveillance, and more. Updated every Thursday.

- Weekly COVID-19 Report: 8/6/2020 (PDF)
 - COVID-19 Weekly Report
 Archive of past weekly reports and some downloadable data.

Care Facilities





Other Statistics

- Multisystem Inflammatory Syndrome In Children (MIS-C) Statistics
- Minnesota COVID-19 Public Dashboard
- Minnesota's COVID-19 Response and Preparation Capacity
- CDC: Coronavirus Disease 2019 (COVID-19) Cases in the U.S.
- Minnesota COVID-19 Modeling

Data in the data tables is correct as of 11 a.m. daily. Dynamic images and maps for case demographics, likely exposure, residence, and residence type will update shortly after 11 a.m. daily and will not work if your browser is in compatibility mode.







Minnesota Helpline:

For questions related to the COVID-19 pandemic, call 651-297-1304 or 1-800-657-3504 Mon.-Fri.: 9 a.m. to 4 p.m.

Mental Health Crisis Line - Call: **CRISIS (**274747)

COVID-19 information in other languages:

Kab Mob Khaus Las Nas Vais Lav 2019 (COVID-19)

(Hmong)

Cudurka Koronafayras 2019 (COVID-19)

(Somali)

Enfermedad del Coronavirus 2019 (COVID-19)

(Spanish)

American Sign Language (ASL) Videos

Contact us:

If you have questions or comments about this page, use our <u>IDEPC Comment Form</u> or call 651-201-5414 for the MDH <u>Infectious Disease</u> <u>Epidemiology, Prevention and Control Division</u>.

Individual & Family Health

Health Care Facilities, Providers

& Insurance

Data, Statistics and Legislation

Diseases & Conditions

Healthy Communities, Environment

& Workplaces

About MDH

Locations & Directions

Comments & Questions

Privacy Statement & Disclaimer

Equal Opportunity

651-201-5000 Phone 888-345-0823 Toll-free

Information on this website is available in alternative formats upon request.





Tuesday, 11-Aug-2020 16:49:44 CDT