G Select Language | ▼



Menu



# Coronavirus Disease 2019 (COVID-19)

Updated April 19, 2020



The national Centers for Disease Control and Prevention (CDC) and the Mississippi State Department of Health continue to closely monitor the outbreak of respiratory illnesses caused by the novel (new) coronavirus COVID-19, and are working to limit the spread of cases nationally and in Mississippi. MSDH is actively working with doctors and hospitals to quickly identify cases and respond effectively to limit this outbreak.



**If you are waiting for test results, it is essential to remain at home.** Do not go to work or leave home. Stay in a specific room at home and avoid contact with other family members as much as possible. These steps are important to prevent the possible spread of disease.

More important steps for you and your family

# Healthcare Professionals

Guidances and more

- MSDH guidances
- Specimens
- Lab dropoff
- CDC guidances

**ALL HEALTHCARE** 

# Current Cases and Statistics

County and state data —

- Case map
- County table
- Charts
- Lab testing

#### **ALL STATISTICS**

### Prevention,

# Safety and Testing

Personal and community -

- Testing locations
- Personal protection
- Community prevention
- ▶ General information

#### **ALL PREVENTION**

Mississippi Coronavirus Hotline (available 24/7): **877-978-6453** Hard of hearing? Dial 711 for assistance.

Local COVID-19 testing: Find COVID-19 testing near you »

# COVID-19 in Mississippi and the U.S.

Cases of COVID-19 continue to be identified in U.S. states and in Mississippi. This is a rapidly changing situation that is continually being monitored by the CDC and MSDH as new cases are identified.

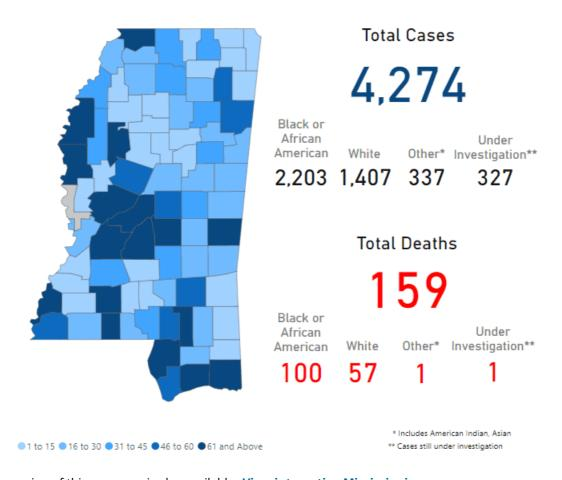
Mississippians are advised to take health precautions to prevent the transmission of disease, and stay in touch for the latest information on the situation in Mississippi.

# Mississippi COVID-19 Case Map

This map and the following table show total cases in Mississippi as of 6 p.m. April 18, 2020, and include all reported cases since March 11, 2020.

New cases reported today: 300

New deaths reported today: 7



An interactive version of this case map is also available: View interactive Mississippi case map »

**About our case counts:** We currently update our map and statistics each morning with test results from the previous day. Outside laboratories also report positive test results to us, which are included in our totals.

County case numbers and deaths may change as investigation finds new or additional information.

### Mississippi COVID-19 Cases to Date

 $Outbreaks\ in\ long-term\ care\ facilities\ (LTCs)$ 

Long-term care (LTC) facilities like nursing homes are considered high risk locations because their residents are older or in poor health. Even one case of COVID-19 in these facilities among residents or employees is considered an outbreak. We investigate residents, staff and close contacts of infected individuals for possible exposure. The number of LTC facilities with outbreaks are shown for each county in the table below.

| County  | Total Cases | Total Deaths | LTCs with Outbreaks |
|---------|-------------|--------------|---------------------|
| Adams   | 81          | 6            | 2                   |
| Alcorn  | 8           | 0            | 0                   |
| Amite   | 17          | 0 *          | 0                   |
| Attala  | 36          | 0            | 1                   |
| Benton  | 7           | 0            | 0                   |
| Bolivar | 82          | 5            | 4                   |

| County             | Total Cases | Total Deaths | LTCs with Outbreaks |
|--------------------|-------------|--------------|---------------------|
| Calhoun            | 39          | 2            | 1                   |
| Carroll            | 14          | 1            | 0                   |
| Chickasaw          | 43          | 2            | 1                   |
| Choctaw            | 12          | 1            | 0                   |
| Claiborne          | 10          | 0            | 0                   |
| Clarke             | 27          | 2            | 1                   |
| Clay               | 25          | 1            | 0                   |
| Coahoma            | 48          | 2            | 0                   |
| Copiah             | 46          | 1            | 0                   |
| Covington          | 29          | 0            | 1                   |
| Desoto             | 234         | 3            | 1                   |
| Forrest            | 144         | 4            | 2                   |
| Franklin           | 16          | 0            | 0                   |
| George             | 10          | 1            | 0                   |
| Greene             | 3           | 0            | 0                   |
| Grenada            | 20          | 0            | 1                   |
| Hancock            | 52          | 5            | 2                   |
| Harrison           | 144         | 5            | 3                   |
| Hinds              | 337         | 5            | 5                   |
| Holmes             | 58          | 4            | 0                   |
| Humphreys          | 12          | 3            | 1                   |
| Itawamba           | 21          | 1            | 1                   |
| Jackson            | 205         | 6            | 2                   |
| Jasper             | 23          | 1            | 0                   |
| Jefferson          | 4           | 0            | 1                   |
| Jefferson<br>Davis | 8           | 1            | 0                   |
| Jones              | 70          | 0            | 2                   |
| Kemper             | 19          | 0            | 0                   |
| Lafayette          | 64          | 3            | 1                   |
| Lamar              | 67          | 1            | 0                   |
| Lauderdale         | 202         | 14           | 7                   |
| Lawrence           | 16          | 0            | 0                   |
| Leake              | 77          | 1            | 0                   |
| Lee                | 60          | 4            | 0                   |

| County       | Total Cases | Total Deaths | LTCs with Outbreaks |  |
|--------------|-------------|--------------|---------------------|--|
| Leflore      | 91          | 7            | 1                   |  |
| Lincoln      | 101         | 6            | 2                   |  |
| Lowndes      | 32          | 1            | 2                   |  |
| Madison      | 135         | 4            | 2                   |  |
| Marion       | 43          | 1            | 1                   |  |
| Marshall     | 38          | 2            | 0                   |  |
| Monroe       | 68          | 5            | 2                   |  |
| Montgomery   | 15          | 1            | 0                   |  |
| Neshoba      | 65          | 2            | 0                   |  |
| Newton       | 26          | 0            | 1                   |  |
| Noxubee      | 22          | 0            | 0                   |  |
| Oktibbeha    | 43          | 2            | 2                   |  |
| Panola       | 35          | 2            | 0                   |  |
| Pearl River  | 126         | 10           | 2                   |  |
| Perry        | 22          | 1            | 0                   |  |
| Pike         | 104         | 2            | 2                   |  |
| Pontotoc     | 18          | 2            | 1                   |  |
| Prentiss     | 19          | 0            | 2                   |  |
| Quitman      | 13          | 0            | 0                   |  |
| Rankin       | 133         | 2            | 1                   |  |
| Scott        | 130         | 0            | 1                   |  |
| Sharkey      | 3           | 0            | 0                   |  |
| Simpson      | 21          | 0            | 1                   |  |
| Smith        | 45          | 1            | 1                   |  |
| Stone        | 18          | 0            | 0                   |  |
| Sunflower    | 47          | 2            | 0                   |  |
| Tallahatchie | 8           | 1            | 0                   |  |
| Tate         | 31          | 0            | 0                   |  |
| Tippah       | 47          | 7            | 1                   |  |
| Tishomingo   | 4           | 0            | 0                   |  |
| Tunica       | 31          | 1            | 1                   |  |
| Union        | 11          | 1            | 1                   |  |
| Walthall     | 24          | 0            | 0                   |  |
| Warren       | 21          | 1            | 0                   |  |

| County     | Total Cases | Total Deaths | LTCs with Outbreaks |
|------------|-------------|--------------|---------------------|
| Washington | 71          | 3            | 1                   |
| Wayne      | 11 0        | 0            | 0                   |
| Webster    | 15          | 1            | 0                   |
| Wilkinson  | 58          | 5 *          | 1                   |
| Winston    | 33          | 0            | 0                   |
| Yalobusha  | 15          | 0            | 0                   |
| Yazoo      | 91          | 1            | 0                   |
| Total      | 4,274       | 159          | 69                  |

<sup>\*</sup> One death previously reported in Amite County has been corrected to Wilkinson County

**The numbers in this table are provisional.** County case numbers and deaths may change as investigation finds new or additional information about residence.

# Mississippi Cases and Deaths by Race

▶ View a full table of Mississippi COVID-19 cases and deaths by race PDF

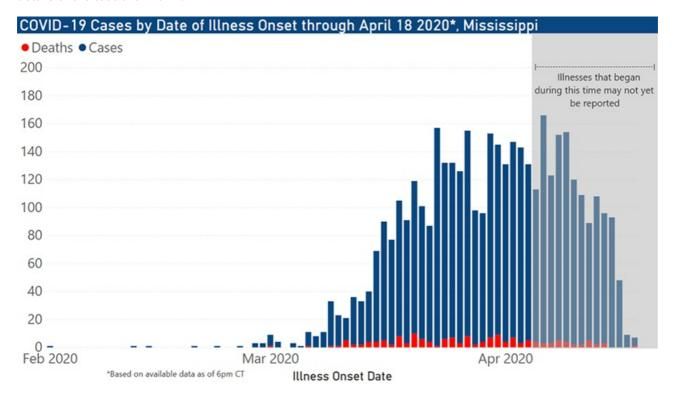
# **Interactive Charts**

All our trends and data charts are now now available in interactive form.

View interactive charts

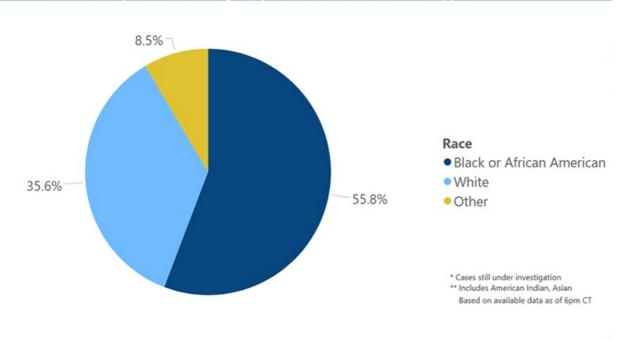
# Trends and Summary Data

The charts below are based on available data at the time of publication. Charts do not include cases where insufficient details of the case are known.

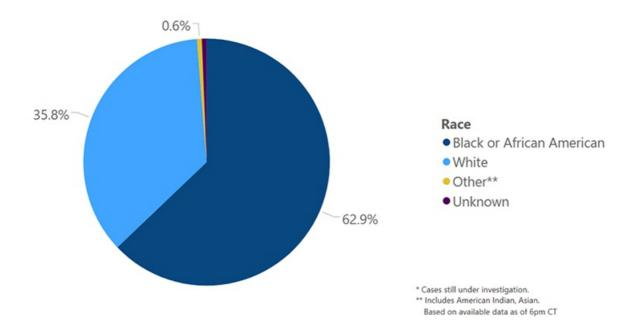


**Note:** Values up to two weeks in the past on the Date of Illness Onset chart above can change as we update it with new information from disease investigation.

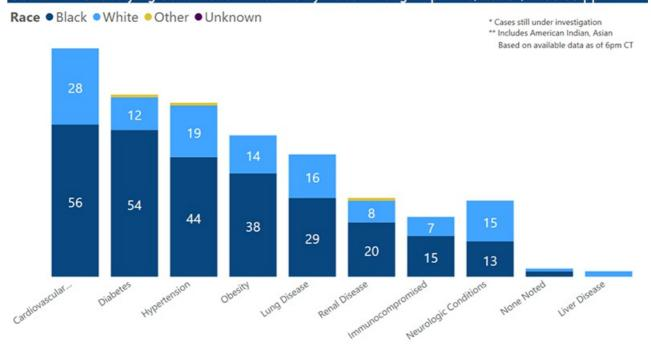
# COVID-19 Cases by Race through April 18, 2020\*, Mississippi

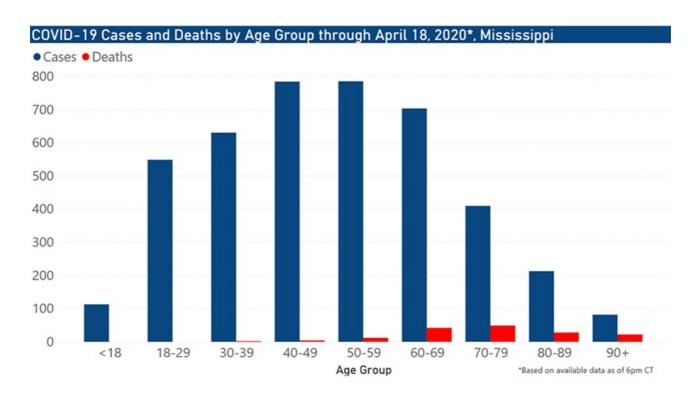


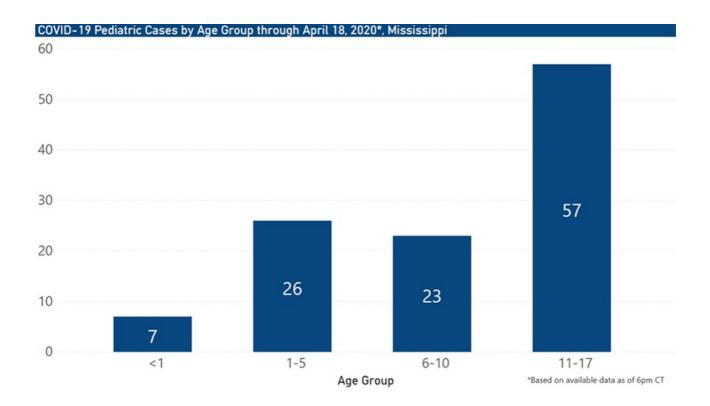
# COVID-19 Deaths by Race through April 18, 2020\*, Mississippi



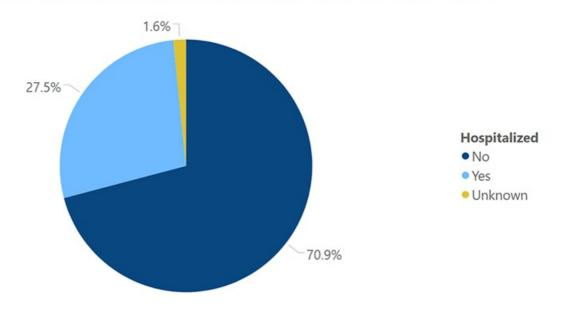
# COVID-19 Underlying Conditions in Deaths by Race through April 18, 2020\*, Mississippi







# COVID-19 Cumulative Hospitalizations-Investigated Cases April 18, 2020 \*



<sup>\*</sup> N=2938, 1336 cases excluded due to ongoing investigations, based on available data as of 6 pm CT

# 221 200 176 150 87 90 44 21

50-59

Age Group

60-69

70-79

# COVID-19 Cases by Gender through April 18, 2020\*, Mississippi

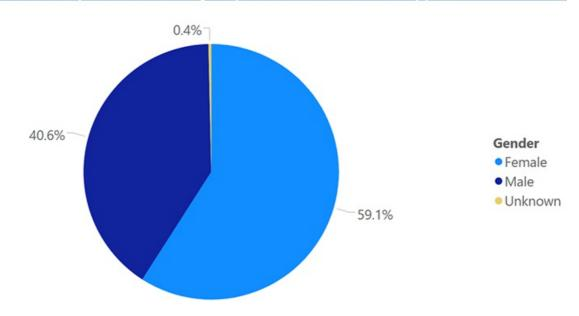
40-49

30-39

0

<18

18-29

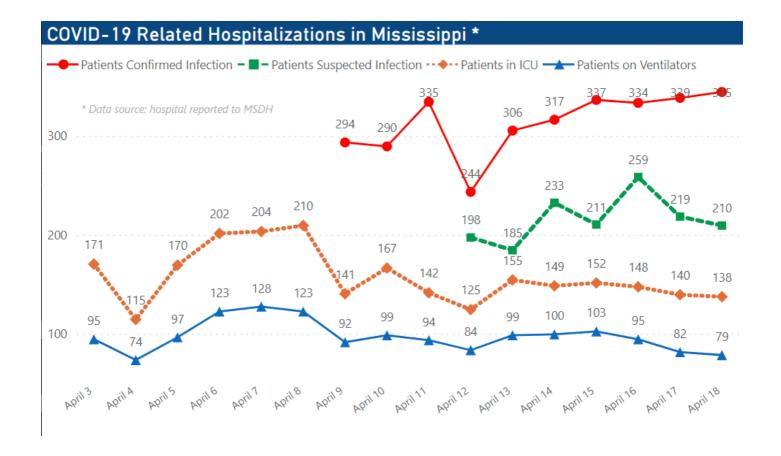


\*Based on available data as of 6pm CT

90+

\*Based on available data as of 6pm CT

80-89



#### U.S. and World Cases

- Coronavirus COVID-19 cases in the United States (CDC)
- COVID-19 Global Case Map (Johns Hopkins University)

# **COVID-19 Testing**

# **Statewide Testing Summary**

COVID-19 testing providers around the state include commercial laboratories and the University of Mississippi Medical Center (UMMC). Combined with testing done by the MSDH Public Health Laboratory, the figures provide a complete picture of all Mississippi testing. We will update these figures as data becomes available.

Combined testing totals (MSDH, UMMC and commercial testing providers) as of April 12, 2020.

| Total individuals tested for COVID-19 statewide               | 37,733 |
|---|--------|
| Total individuals tested by other providers                   | 28,321 |
| Total individuals tested by the MSDH Public Health Laboratory | 9,412  |

# **MSDH Testing Summary**

MSDH Public Health Laboratory (MPHL) testing totals as of 6 p.m., April 18, 2020. These totals are for tests performed at the MPHL only.

- Total individuals tested by the MPHL: 10,558
- Total positive individuals from MPHL tests: 1,198

#### Getting Tested for COVID-19

The MSDH Public Health Laboratory, its partners, and private providers are testing statewide for COVID-19.

Anyone with symptoms of fever, severe cough or severe chest pains – especially those who are older or in poor health – should make arrangements for testing with their doctor or one of the many healthcare providers now performing testing. Healthcare providers can assess your health history and symptoms, and perform testing for COVID-19 as needed. MSDH is also helping conduct free drive-up testing sites in many parts of the state. **Always call ahead to the testing provider for instructions on safely being examined before you visit for your test.** 

Find a COVID-19 testing provider near you

▶ Video: A tour through COVID-19 testing at the MSDH Public Health Lab

# What MSDH Is Doing

The Mississippi State Department of Health is aggressively responding to the rapidly evolving COVID-19 situation. With other state agencies, it has activated emergency operations in order to slow the spread of COVID-19 in Mississippi.

Other steps that MSDH is taking include:

- **Surveillance:** Increasing surveillance (monitoring) activities to identify cases of COVID-19 as quickly as possible and to limit person-to-person transmission.
- **Testing:** Making COVID-19 testing available for healthcare providers through the MSDH Public Health Laboratory.
- **Planning:** Working directly with hospitals and healthcare providers across the state to plan for possible cases of COVID-19, preparing them to identify and safely treat cases.
- Readiness: Assessing statewide hospital capacities, ensuring the capacity of the MSDH Public Health Laboratory for COVID-19 testing, and informing all Mississippi healthcare providers about procedures for identifying and testing for coronavirus cases.
- **Information:** Providing guidance to business, education and other entities on how to respond to the possible spread of COVID-19 in the community.

# Prevention and Preparation for Individuals and the Community

▶ Preventive steps to take, recommendations, quidances and general information on COVID-19

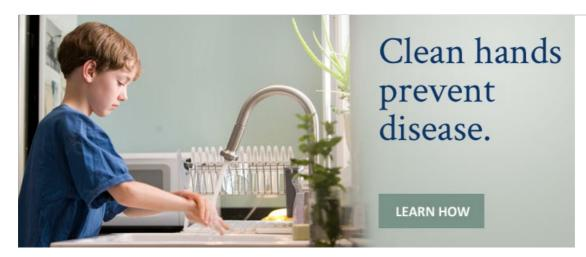
| Get health alerts and our free newsletter by e-mail: email address | +              | l          |       |
|--|----------------|------------|-------|
| Last reviewed on Mar 5,  | error on this  | email page | print |
| 2020   | ciror off cirs | eman page  | princ |

Related resources

- Local COVID-19 Testing Providers
- **▶ COVID-19 Guidance and Prevention for Individuals and the Community**

#### More topics

- Diagnostic Testing EUA
- ▶ Handouts and Posters
- ▶ Healthcare Professionals
- ▶ Interactive Map and Charts
- Other Languages
- ▶ Prevention and Safety Guidance
- ▶ Testing for COVID-19



#### **AGENCY**

About Us

Administration

Board of Health

**County Offices** 

Institutional Review

lobs

Locations

Public Health Laboratory

RFPs/Grants

More >

Intranet

**OHIT+ER Service Center** 

Webmail

#### INFORMATION

Apps

Calendar of Events

Contact Us

Meetings

Health Resources

Hotlines

Locations

I NEED A ... Death Certificate **Food Permit** License Verification Professional License **PUBLICATIONS** 











