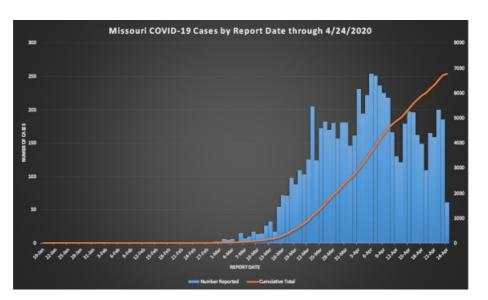


COVID-19 Outbreak

DHSS Home » Healthy Living » Health Conditions & Diseases » Communicable Diseases » COVID-19 » results

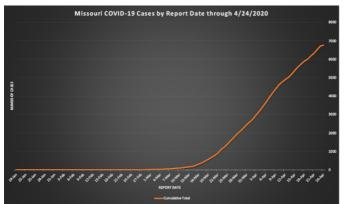


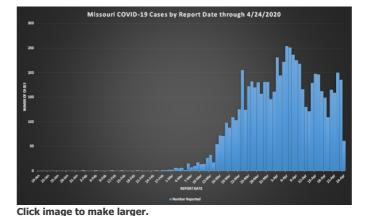
Select Language Powered by Google Translate



Cumulative Total. Total number of COVID-19 cases reported in Missouri to date. Most cases will recover from their illness, but this will not change the cumulative total.

Data for the Epi Curve and Daily New Case Count graphs are based on information provided in the course of case investigation, primarily the onset date of symptoms for each individual. If that information is not available, then the test results date is used. As information on each case is updated, and the onset date is included, the case is moved to the count for that date. (Example, an individual could receive a positive result on 4/14 and initially be counted on the curve for that date. But the investigation could discover symptoms started on 4/11, so the case is moved to the onset date.) As labs have 24 hours to report a positive result to DHSS, a new case that is included in the daily 2 p.m. update for the first time, could count as a day prior in the Epi Curve data set based on the test result or an even earlier date based on the onset of symptoms. (Example, a positive test result could be completed on 4/14 at 2:15 p.m., then would be reported out in the daily update on 4/15. But would show up on the curve as a new case for 4/14.)





Click image to make larger.

Cases in Missouri: 6,826

Total Deaths: 273 Patients tested in Missouri (by all labs): approximately 69,748 As of 2:00 p.m. CT, April 25

Approximate update: 2:00 p.m., April 26

Missouri Health Care Utilization April 25, 2020

These data are provisional and will change daily. Investigations are being done on new cases, so as additional information is determined on these cases, information such as county, demographics, and the total counts will continue to change. Efforts are continually being made to improve data quality so that DHSS is providing the most accurate information possible.

View Full Screen Version of Map

Mobile Version

Missouri Coronavirus GIS Hub

Cases by County or Jurisdiction	~
Cases by Age Range	~
Cases by Race/Ethnicity	~
Deaths by County	~
Deaths by Age Range	~
Deaths by Race/Ethnicity	~

COVID-19

Face Covering Guidance 🖄

CDC Situation Summary

Frequently Asked Questions and Answers

Missouri News

Plasma Donations

Resource Toolkit

State Testing Criteria 🖄

Missouri Testing Sites

Statewide Orders

County Stay at Home Orders

Waivers of Laws and Rules

Contact

24 hour hotline: 877-435-8411

(Translation services available.)

About DHSS

Office of the Director Boards and Commissions Directory of Services Employment Opportunities ADA, FMLA and Civil Rights HIPAA Recent News and Public Notices Contact Information Nondiscrimination Notice (Translations Available)

Useful Links

Site A to Z Proposed Rules State Public Health Laboratory Local Public Health Agencies Birth and Death Records Child Care Information Family Care Safety Registry Sunshine and Records Requests

Programs & Services

Narcotics & Dangerous Drugs WIC Clinics Food & Drug Recalls Contractor Resources Email the Department Media Requests Employee Email Web Access

Connect With Us



Privacy Policy Accessibility Contact Us Data Policy State Agencies Online Services Proposed Rules