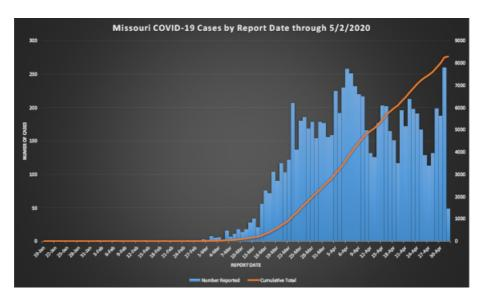


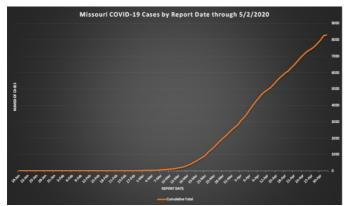
COVID-19 Outbreak

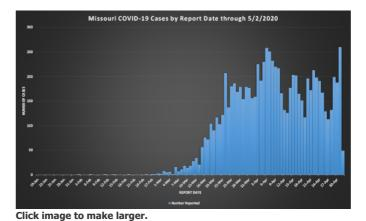




Cumulative Total. Total number of COVID-19 cases reported in Missouri to date. Most cases will recover from their illness, but this will not change the cumulative total.

Data for the Epi Curve and Daily New Case Count graphs are based on information provided in the course of case investigation, primarily the onset date of symptoms for each individual. If that information is not available, then the test results date is used. As information on each case is updated, and the onset date is included, the case is moved to the count for that date. (Example, an individual could receive a positive result on 4/14 and initially be counted on the curve for that date. But the investigation could discover symptoms started on 4/11, so the case is moved to the onset date.) As labs have 24 hours to report a positive result to DHSS, a new case that is included in the daily 2 p.m. update for the first time, could count as a day prior in the Epi Curve data set based on the test result or an even earlier date based on the onset of symptoms. (Example, a positive test result could be completed on 4/14 at 2:15 p.m., then would be reported out in the daily update on 4/15. But would show up on the curve as a new case for 4/14.)





Click image to make larger.

Cases in Missouri: 8,386

Total Deaths: 352

Patients tested in Missouri (by all labs): approximately 91,083

As of 2:00 p.m. CT, May 3

Approximate update: 2:00 p.m., May 4

• Missouri Health Care Utilization May 3, 2020

These data are provisional and will change daily. Investigations are being done on new cases, so as additional information is determined on these cases, information such as county, demographics, and the total counts will continue to change. Efforts are continually being made to improve data quality so that DHSS is providing the most accurate information possible.

View Full Screen Version of Map

Mobile Version

Missouri Coronavirus GIS Hub

Cases by County or Jurisdiction	*
Cases by Age Range	~
Cases by Race/Ethnicity	~
Cases in Congregate Living Facilities	~
Deaths by County	~
Deaths by Age Range	~

Biological Sex Data

COVID-19

CDC Situation Summary
Face Covering Guidance
Frequently Asked Questions and Answers
Missouri News
Plasma Donations
Resource Toolkit
State Testing Criteria
Missouri Testing Sites
Statewide Orders
County Stay at Home Orders
Waivers of Laws and Rules

Contact

24 hour hotline: 877-435-8411

(Translation services available.)

About DHSS

Office of the Director Boards and Commissions Directory of Services Employment Opportunities ADA, FMLA and Civil Rights HIPAA Recent News and Public Notices Contact Information Nondiscrimination Notice (Translations Available)

Useful Links

Site A to Z Proposed Rules State Public Health Laboratory Local Public Health Agencies Birth and Death Records Child Care Information Family Care Safety Registry V

Sunshine and Records Requests

Programs & Services Narcotics & Dangerous Drugs WIC Clinics Food & Drug Recalls Contractor Resources Email the Department Media Requests Employee Email Web Access

Connect With Us

