## Coronavirus Disease 2019 (COVID-19)

## Analysis of COVID-19 Cases in Montana as of 5/29/2020

## Archive of COVID-19 Montana Analyses



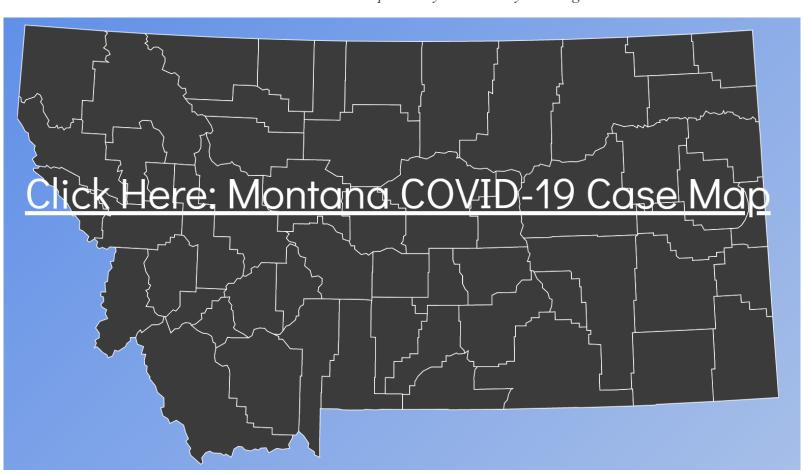
## Demographic Information on Confirmed Cases

COVID-19 Cases in Montana Total Number of Cases - Number of Deaths

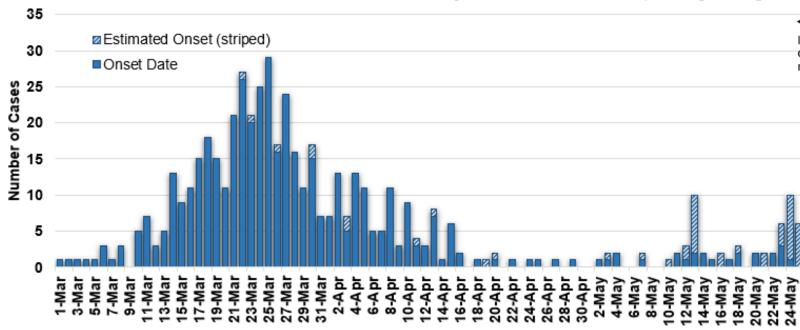
541

18

<sup>\*</sup> Tables and charts are updated by 10 am every morning.



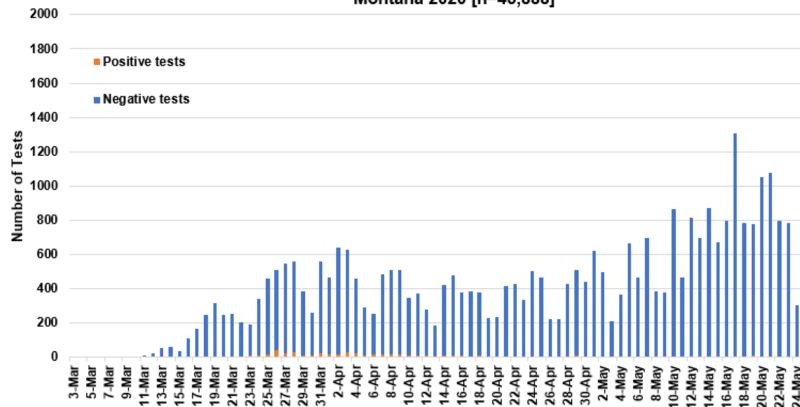




Data current as of 6/5/2020 8:00 am

**Illness Onset Date** 





Data current as of 6/5/2020 8:00am

Date

County of Residence	Number of Cases	Number of Deaths	Community Transmission*
Beaverhead	1		-
Big Horn	36	1	
Broadwater	4		
Carbon	6		
Cascade	17	2	

County of Residence	Number of Cases	Number of Deaths	Community Transmission*
Deer Lodge	3		•
Flathead	37	2	Yes
Gallatin	163	1	Yes
Glacier	6		
Golden Valley	3		
Hill	1		
Jefferson	3		
Lake	5		
Lewis and Clark	18		Yes
Liberty	1		
Lincoln	7	1	
Madison	8	1	
Meagher	1		
Missoula	40	1	Yes
Musselshell	1		
Park	8 2		
Pondera	2		
Ravalli	14		
Richland	3 7		
Roosevelt			
Rosebud	1		
Silver Bow	11		
Stillwater	1		
Toole	29	6	
Wheatland	1		
Yellowstone	103	3	Yes
Total	541	17	

\* Community transmission - a community has identified cases who are unable to be linked with other known cases or travel. This status has been determined after consultation between state and local health departments.

Hospitalization Status	Number of Cases (percent of total)
Ever hospitalized	68 (13%)
Not hospitalized	473 (87%)
Total	541

Age Group	Number of Cases (percent of total)
0-9 years	8 (1%)
10-19	29 (5%)
20-29 years	103 (19%)
30-39 years	93 (18%)
40-49 years	71 (13%)
50-59 years	95 (18%)
60-69 years	83 (15%)
70-79 years	38 (7%)
80+ years	18 (3%)
Total	541
Sex	Number of Cases (percent of total)
Female	276 (51%)
Male	265 (49%)
Total	541

Race and Ethnicity	Number of Cases (percent of total)
White	462 (85%)
American Indian, Alaska Native, Native Hawaiian, and Pacific Islander	65 (12%)
Asian	1 (<1%)
Black or African American	2 (<1%)
Other Race	4 (<1%)
Undetermined/Under investigation	5 (1%)

Race and Ethnicity
Total

Among those with ethnicity specified:
Hispanic/Latino
Not Hispanic/Latino
Total

Number of Cases (percent of total)
541

29 (5%)
488 (95%)
517

Current Status of Cases Number of Cases (percent of total)

Hospitalized 1 (<1%)
Deceased 18 (3%)
Recovering 52 (10%)
Recovered and released from isolation 470 (87%)

Total number of cases 541

These tables include out-of-state cases who were diagnosed in Montana, as well as Montana residents whether they were diagnosed in MT or another state.