Coronavirus Disease 2019 (COVID-19)

Analysis of COVID-19 Cases in Montana as of 5/29/2020

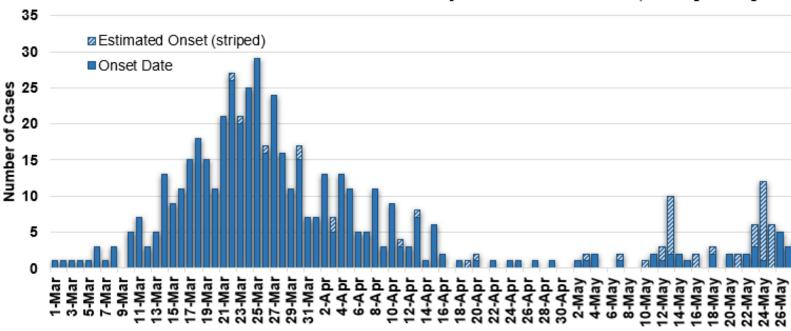
Archive of COVID-19 Montana Analyses

Demographic Information on Confirmed Cases

COVID-19 Cases in Montana	
Total Number of Cases	548
- Number of Deaths	18

* Tables and charts are updated by 10 am every morning.

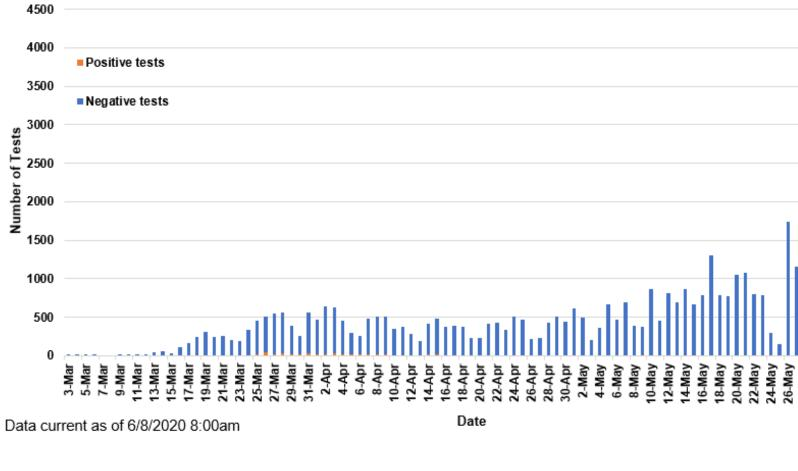


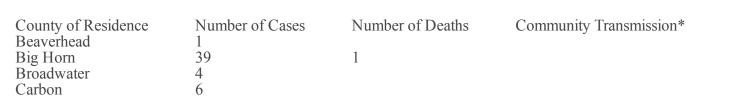


Data current as of 6/8/2020 8:00 am

Illness Onset Date







COVID-19 Cases in Montana by Date of Illness Onset, 2020 [N=548]

County of Residence	Number of Cases	Number of Deaths	Community Transmission*
Cascade	17	2	
Deer Lodge	3		
Flathead	37	2	Yes
Gallatin	164	1	Yes
Glacier	6		
Golden Valley	3		
Hill	1		
Jefferson	3		
Lake	5		
Lewis and Clark	18		Yes
Liberty	1		
Lincoln	7	1	
Madison	8	1	
Meagher	1		
Missoula	40	1	Yes
Musselshell	1		
Park	8		
Pondera	2		
Ravalli	14		
Richland	3 7		
Roosevelt	7		
Rosebud	1		
Silver Bow	11		
Stillwater	2		
Toole	29	6	
Wheatland	1		
Yellowstone	105	3	Yes
Total	548	18	

* Community transmission - a community has identified cases who are unable to be linked with other known cases or travel. This status has been determined after consultation between state and local health departments.

Hospitalization Status	Number of Cases (percent of total)
Ever hospitalized	69 (13%)
Not hospitalized	479 (87%)
Total	548

50-59 years 97 (18%) 60-69 years 84 (15%) 70-79 years 38 (7%) 80+ years 20 (3%) Total 548 Sex Number of Cases (percent of total) Female 277 (50%)	
Female 277 (50%) Male 271 (50%)	
Total 548	

Race and Ethnicity White
American Indian, Alaska Native, Native Hawaiian, and Pacific Islander Asian
Black or African American Other Race

Number of Cases (percent of total) 465 (85%) 69 (12%) 1 (<1%) 2 (<1%) 4 (<1%)

Race and Ethnicity Undetermined/Under investigation Total Among those with ethnicity specified: Hispanic/Latino Not Hispanic/Latino Total	Number of Cases (percent of total) 7 (1%) 548 32 (6%) 490 (94%) 522
Current Status of Cases	Number of Cases (percent of total)
Hospitalized	2 (<1%)
Deceased	18 (3%)
Recovering	53 (9%)
Recovered and released from isolation	475 (87%)
Total number of cases	548

These tables include out-of-state cases who were diagnosed in Montana, as well as Montana residents whether they were diagnosed in MT or another state.