## Coronavirus Disease 2019 (COVID-19)

#### Analysis of COVID-19 Cases in Montana as of 5/29/2020

### Archive of COVID-19 Montana Analyses

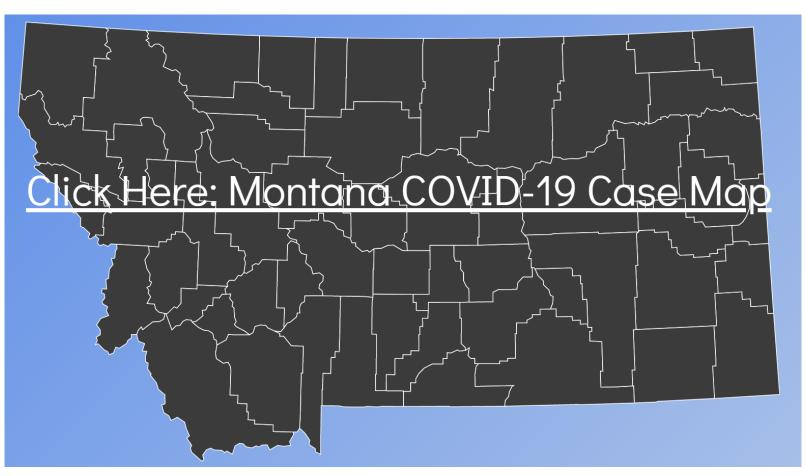


## Demographic Information on Confirmed Cases

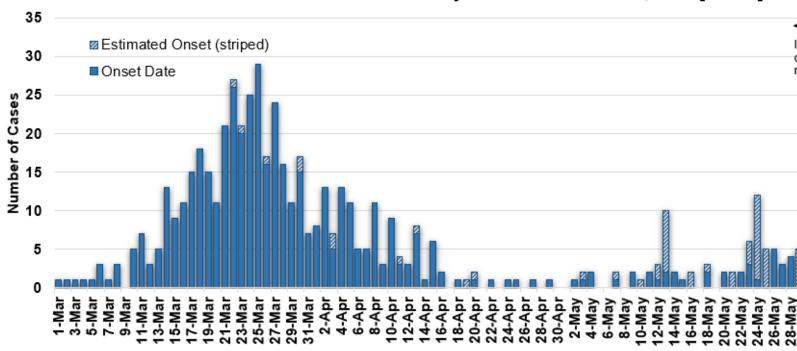
COVID-19 Cases in Montana Total Number of Cases - Number of Deaths

554 18

<sup>\*</sup> Tables and charts are updated by 10 am every morning.



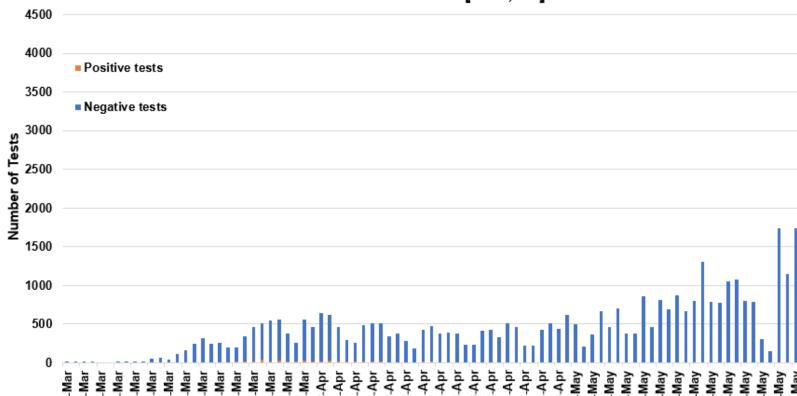
# COVID-19 Cases in Montana by Date of Illness Onset, 2020 [N=554]



Data current as of 6/9/2020 8:00 am

Illness Onset Date





Data current as of 6/9/2020 8:00am

Date

County of Residence Beaverhead Big Horn Number of Cases

41

Number of Deaths

1

Community Transmission\*

County of Residence	Number of Cases	Number of Deaths	Community Transmission*
Broadwater	4		<u> </u>
Carbon	6		
Cascade	17	2	
Deer Lodge	3		
Flathead	37	2	Yes
Gallatin	168	1	Yes
Glacier	6		
Golden Valley	3		
Hill	1		
Jefferson	3		
Lake	5		
Lewis and Clark	18		Yes
Liberty	1		
Lincoln	7	1	
Madison	8	1	
Meagher	1		
Missoula	40	1	Yes
Musselshell	1		
Park	8		
Pondera	2		
Ravalli	14		
Richland	3 7		
Roosevelt			
Rosebud	1		
Silver Bow	11		
Stillwater	2		
Toole	29	6	
Wheatland	1		
Yellowstone	105	3	Yes
Total	554	18	

<sup>\*</sup> Community transmission - a community has identified cases who are unable to be linked with other known cases or travel. This status has been determined after consultation between state and local health departments.

Hospitalization Status	Number of Cases (percent of total)
Ever hospitalized	72 (13%)
Not hospitalized	482 (87%)
Total	554

Age Group 0-9 years 10-19 20-29 years 30-39 years 40-49 years 50-59 years 60-69 years 70-79 years 80+ years Total Sex Female	Number of Cases (percent of total) 9 (1%) 31 (5%) 104 (19%) 94 (17%) 72 (13%) 98 (18%) 86 (16%) 40 (7%) 20 (4%) 554  Number of Cases (percent of total) 279 (50%)
Female	279 (50%)
Male Total	275 (50%) 554

Race and Ethnicity	Number of Cases (percent of total)
White	466 (84%)
American Indian, Alaska Native, Native Hawaiian, and Pacific Islander	71 (13%)
Asian	1 (<1%)

Race and Ethnicity

Black or African American

Other Race

Undetermined/Under investigation

Total

Among those with ethnicity specified:

Hispanic/Latino

Not Hispanic/Latino

Total

S2 (<1%)

10 (2%)

554

32 (6%)

493 (94%)

525

Current Status of Cases

Hospitalized

Deceased

Recovering

Recovered and released from isolation

Total number of cases

Number of Cases (percent of total)

5 (1%)

18 (3%)

46 (8%)

485 (88%)

554

These tables include out-of-state cases who were diagnosed in Montana, as well as Montana residents whether they were diagnosed in MT or another state.