# Coronavirus Disease 2019 (COVID-19)

### Analysis of COVID-19 Cases in Montana as of 5/29/2020

## Archive of COVID-19 Montana Analyses



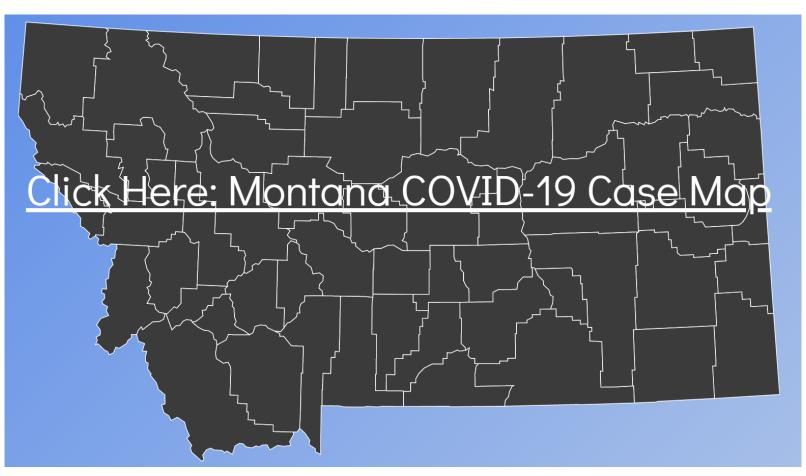
### Demographic Information on Confirmed Cases

COVID-19 Cases in Montana Total Number of Cases - Number of Deaths

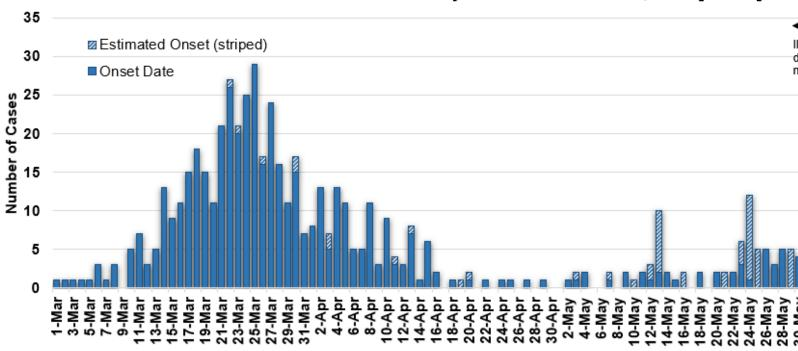
561

18

<sup>\*</sup> Tables and charts are updated by 10 am every morning.



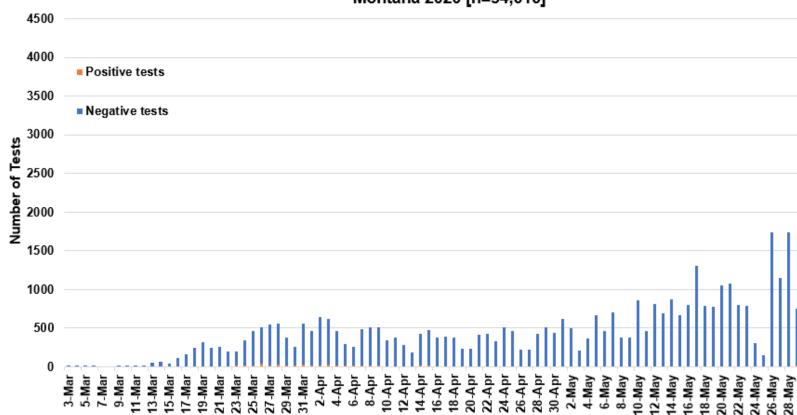
# COVID-19 Cases in Montana by Date of Illness Onset, 2020 [N=561]



Data current as of 6/10/2020 8:00 am

Illness Onset Date





Data current as of 6/10/2020 8:00am

Date

County of Residence Beaverhead Big Horn Number of Cases

43

Number of Deaths

1

Community Transmission\*

County of Residence	Number of Cases	Number of Deaths	Community Transmission*
Broadwater	4		•
Carbon	6		
Cascade	17	2	
Deer Lodge	3		
Flathead	37	2	Yes
Gallatin	174	1	Yes
Glacier	6		
Golden Valley	3		
Hill	1		
Jefferson	3		
Lake	5		
Lewis and Clark	18		Yes
Liberty	1		
Lincoln	7	1	
Madison	8	1	
Meagher	1		
Missoula	39	1	Yes
Musselshell	1		
Park	8		
Pondera	2		
Ravalli	14		
Richland	3 7		
Roosevelt	7		
Rosebud	1		
Silver Bow	11		
Stillwater	2		
Toole	29	6	
Wheatland	1		
Yellowstone	105	3	Yes
Total	561	18	

<sup>\*</sup> Community transmission - a community has identified cases who are unable to be linked with other known cases or travel. This status has been determined after consultation between state and local health departments.

Hospitalization Status	Number of Cases (percent of total)
Ever hospitalized	74 (13%)
Not hospitalized	487 (87%)
Total	561

Age Group 0-9 years 10-19 20-29 years 30-39 years	Number of Cases (percent of total) 11 (1%) 32 (5%) 104 (19%) 97 (17%)
40-49 years 50-59 years 60-69 years 70-79 years 80+ years Total	73 (13%) 98 (18%) 85 (16%) 40 (7%) 21 (4%) 561
Sex Female Male Total	Number of Cases (percent of total) 284 (51%) 277 (49%) 561

Race and Ethnicity	Number of Cases (percent of total)
White	471 (84%)
American Indian, Alaska Native, Native Hawaiian, and Pacific Islander	73 (13%)
Asian	1 (<1%)

Race and Ethnicity
Black or African American
Other Race
Undetermined/Under investigation
Total
Among those with ethnicity specified:
Hispanic/Latino
Not Hispanic/Latino
Total
S17 (7%)
Not Hispanic/Latino
Total
S38 (percent of total)
2 (<1%)
4 (<1%)
561
S61

37 (7%)
494 (93%)
533

Current Status of Cases
Hospitalized
Deceased
Recovering
Recovered and released from isolation
Total number of cases

Number of Cases (percent of total)
7 (1%)
8 (3%)
49 (9%)
49 (9%)
561

These tables include out-of-state cases who were diagnosed in Montana, as well as Montana residents whether they were diagnosed in MT or another state.