Coronavirus Disease 2019 (COVID-19)

Analysis of COVID-19 Cases in Montana as of 5/29/2020

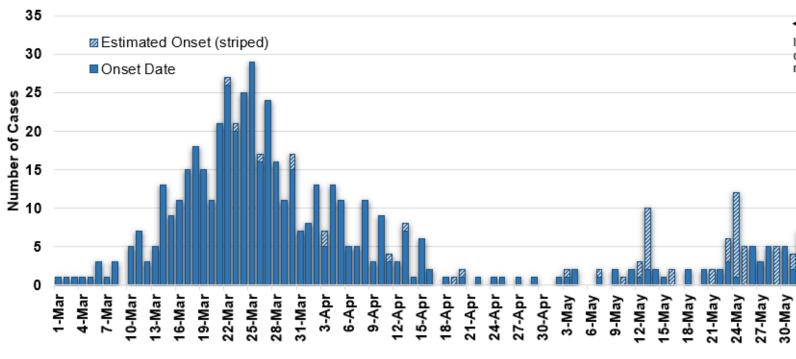
Archive of COVID-19 Montana Analyses

Demographic Information on Confirmed Cases

COVID-19 Cases in Montana	
Total Number of Cases	573
- Number of Deaths	18

* Tables and charts are updated by 10 am every morning.

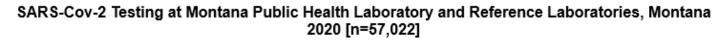


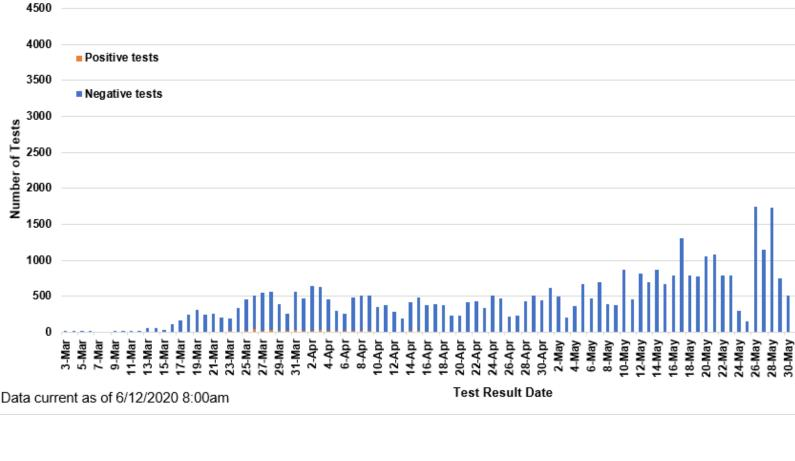


Data current as of 6/12/2020 8:00 am

Illness Onset Date

COVID-19 Cases in Montana by Date of Illness Onset, 2020 [N=573]





County of Residence Beaverhead	Number of Cases 1	Number of Deaths	Community Transmission*
Big Horn	43	1	
Broadwater	4		
Carbon	6		

County of Residence	Number of Cases	Number of Deaths	Community Transmission*
Cascade	17	2	-
Custer	1		
Deer Lodge	3		
Flathead	37	2	Yes
Gallatin	182	1	Yes
Glacier	6		
Golden Valley	3		
Hill	1		
Jefferson	3		
Lake	6		
Lewis and Clark	19		Yes
Liberty	1		
Lincoln	7	1	
Madison	8	1	
Meagher	1		
Missoula	39	1	Yes
Musselshell	1		
Park	8		
Pondera	2		
Ravalli	14		
Richland	3 7		
Roosevelt	7		
Rosebud	1		
Silver Bow	11		
Stillwater	2		
Toole	29	6	
Wheatland	1		
Yellowstone	106	3	Yes
Total	573	18	

* Community transmission - a community has identified cases who are unable to be linked with other known cases or travel. This status has been determined after consultation between state and local health departments.

Hospitalization Status	Number of Cases (percent of total)
Ever hospitalized	77 (13%)
Not hospitalized	496 (87%)
Total	573
Age Group	Number of Cases (percent of total)
0-9 years	12 (1%)
10-19	36 (5%)
20-29 years	105 (19%)
30-39 years	100 (17%)
40-49 years	74 (13%)
50-59 years	98 (18%)
60-69 years	86 (16%)
70-79 years	41 (7%)
80+ years	21 (4%)
Total	573
Sex	Number of Cases (percent of total)
Female	289 (51%)
Male	284 (49%)
Total	573

Race and Ethnicity White American Indian, Alaska Native, Native Hawaiian, and Pacific Islander Asian Black or African American

Number of Cases (percent of total) 476 (84%) 74 (13%) 1 (<1%) 2 (<1%)

Race and Ethnicity	Number of Cases (percent of total)
Other Race	9 (<1%)
Undetermined/Under investigation	11 (2%)
Total	573
Among those with ethnicity specified:	
Hispanic/Latino	47 (7%)
Not Hispanic/Latino	497 (93%)
Total	544

Current Status of Cases	Number of Cases (percent of total)
	Ŭ /
Hospitalized	7 (1%)
Deceased	18 (3%)
Recovering	59 (9%)
Recovered and released from isolation	489 (87%)
Total number of cases	573

These tables include out-of-state cases who were diagnosed in Montana, as well as Montana residents whether they were diagnosed in MT or another state.