## Coronavirus Disease 2019 (COVID-19)

#### Analysis of COVID-19 Cases in Montana as of 5/29/2020

### Archive of COVID-19 Montana Analyses

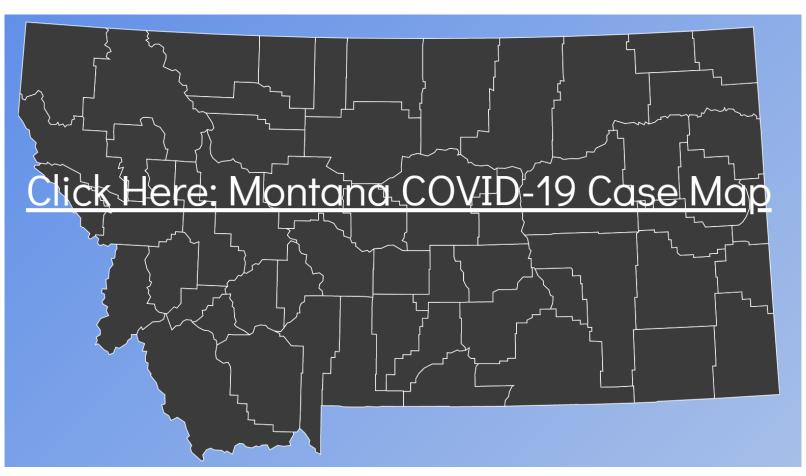


## Demographic Information on Confirmed Cases

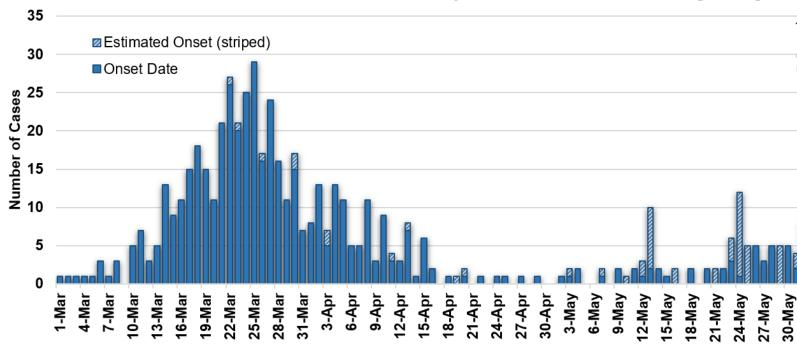
COVID-19 Cases in Montana Total Number of Cases - Number of Deaths

588 18

<sup>\*</sup> Tables and charts are updated by 10 am every morning.



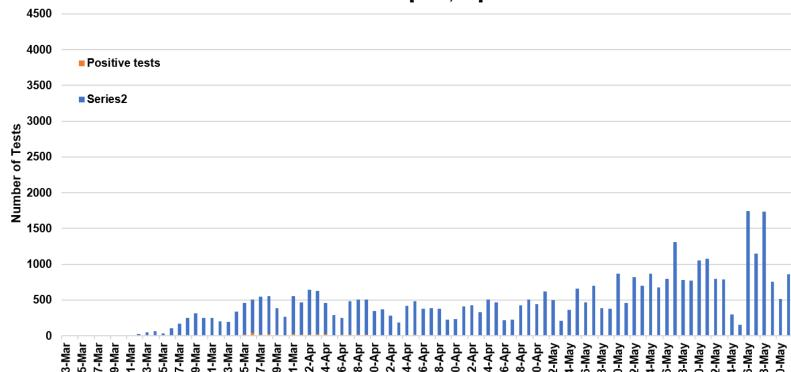
# COVID-19 Cases in Montana by Date of Illness Onset, 2020 [N=588]



Data current as of 6/13/2020 8:00 am

**Illness Onset Date** 

SARS-Cov-2 Testing at Montana Public Health Laboratory and Reference Laboratories, Montana 20 [n=58,004]



Data current as of 6/13/2020 8:00am

Test Result Date

Number of Cases	Number of Deaths	Community Transmission*
1		•
44	1	
4		
6		
17	2	
	Number of Cases 1 44 4 6 17	Number of Cases Number of Deaths  1 44 1 6 17 2

County of Residence	Number of Cases	Number of Deaths	Community Transmission*
Custer	3		, and the second
Deer Lodge	3 3		
Flathead	37	2	Yes
Gallatin	187	1	Yes
Glacier	6		
Golden Valley	3		
Hill	1		
Jefferson	3		
Lake	3 9		
Lewis and Clark	19		Yes
Liberty	1		
Lincoln	7	1	
Madison	8	1	
Meagher	1		
Missoula	40	1	Yes
Musselshell	1		
Park	8		
Pondera	2		
Ravalli	15		
Richland	3		
Roosevelt	7		
Rosebud	1		
Silver Bow	11		
Stillwater	2		
Toole	29	6	
Wheatland	1		
Yellowstone	108	3	Yes
Total	588	18	

<sup>\*</sup> Community transmission - a community has identified cases who are unable to be linked with other known cases or travel. This status has been determined after consultation between state and local health departments.

Hospitalization Status	Number of Cases (percent of total)
Ever hospitalized	77 (13%)
Not hospitalized	511 (87%)
Total	588

Age Group 0-9 years 10-19 20-29 years	Number of Cases (percent of total) 13 (2%) 39 (7%) 108 (18%)
30-39 years	102 (17%)
40-49 years	75 (13%)
50-59 years	99 (17%)
60-69 years	90 (15%)
70-79 years	41 (7%)
80+ years	21 (4%)
Total	588
Sex	Number of Cases (percent of total)
Female	294 (50%)
Male	294 (50%)
Total	588

Race and Ethnicity	Number of Cases (percent of total)
White	482 (82%)
American Indian, Alaska Native, Native Hawaiian, and Pacific Islander	77 (13%)
Asian	1 (<1%)
Black or African American	2 (<1%)
Other Race	10 (<1%)

Race and Ethnicity Number of Cases (percent of total) Undetermined/Under investigation 16 (3%) 588 Among those with ethnicity specified:

Hispanic/Latino 49 (7%) Not Hispanic/Latino 505 (93%) Total 554

Number of Cases (percent of total) Current Status of Cases

Hospitalized 7 (1%) Deceased 18 (3%) 53 (9%) 510 (87%) Recovering Recovered and released from isolation

Total number of cases 588

These tables include out-of-state cases who were diagnosed in Montana, as well as Montana residents whether they were diagnosed in MT or another state.