## Coronavirus Disease 2019 (COVID-19)

#### Analysis of COVID-19 Cases in Montana as of 5/29/2020

### Archive of COVID-19 Montana Analyses

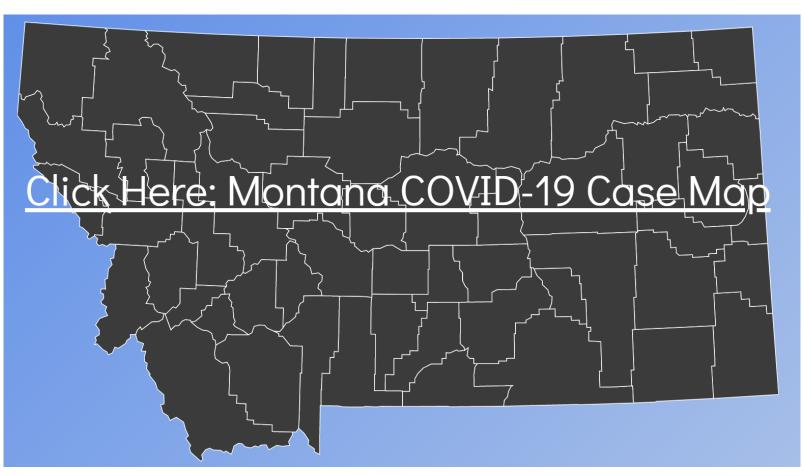


## Demographic Information on Confirmed Cases

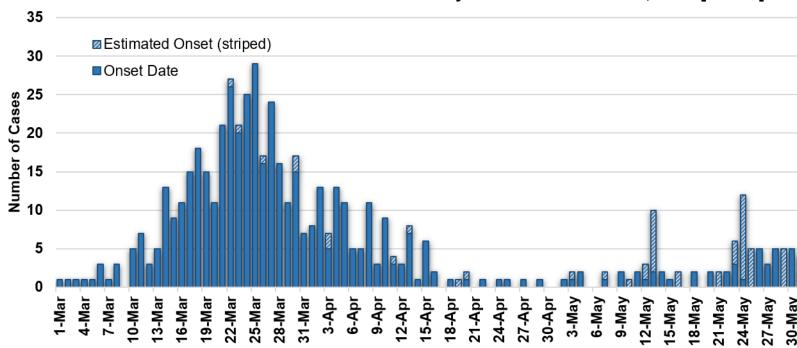
COVID-19 Cases in Montana Total Number of Cases - Number of Deaths

601 19

<sup>\*</sup> Tables and charts are updated by 10 am every morning.



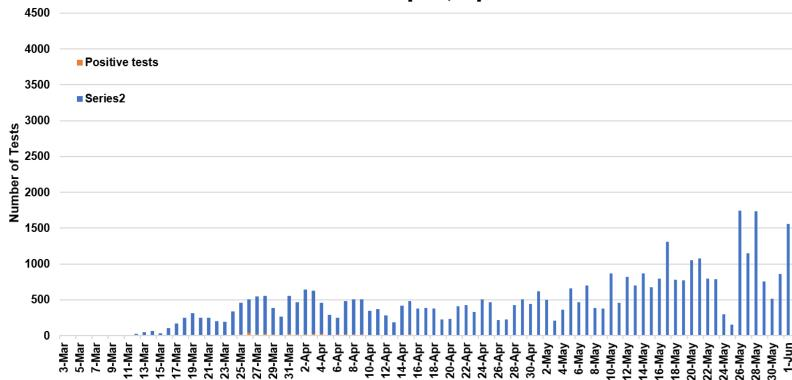
# COVID-19 Cases in Montana by Date of Illness Onset, 2020 [N=601]



Data current as of 6/14/2020 8:00 am

**Illness Onset Date** 

SARS-Cov-2 Testing at Montana Public Health Laboratory and Reference Laboratories, Montana 20 [n=58,907]



Data current as of 6/14/2020 8:00am

**Test Result Date** 

County of Residence	Number of Cases	Number of Deaths	Community Transmission*
Beaverhead	1		•
Big Horn	46	2	
Broadwater	4		
Carbon	6		

County of Residence	Number of Cases	Number of Deaths	Community Transmission*
Cascade	18	2	•
Custer	8		
Deer Lodge	3		
Flathead	38	2	Yes
Gallatin	188	1	Yes
Glacier	6		
Golden Valley	3		
Hill	1		
Jefferson	3		
Lake	9		
Lewis and Clark	20		Yes
Liberty	1		
Lincoln	7	1	
Madison	8	1	
Meagher	1		
Missoula	40	1	Yes
Musselshell	1		
Park	8 2		
Pondera	2		
Ravalli	17		
Richland	3		
Roosevelt	7		
Rosebud	1		
Silver Bow	11		
Stillwater	2		
Toole	29	6	
Wheatland	1		
Yellowstone	108	3	Yes
Total	601	19	

\* Community transmission - a community has identified cases who are unable to be linked with other known cases or travel. This status has been determined after consultation between state and local health departments.

Hospitalization Status	Number of Cases (percent of total)
Ever hospitalized	77 (13%)
Not hospitalized	524 (87%)
Total	601

Age Group	Number of Cases (percent of total)
0-9 years	14 (2%)
10-19	41 (7%)
20-29 years	108 (18%)
30-39 years	103 (17%)
40-49 years	77 (13%)
50-59 years	101 (17%)
60-69 years	95 (15%)
70-79 years	41 (7%)
80+ years	21 (4%)
Total	601
Sex	Number of Cases (percent of total)
Female	302 (50%)
Male	299 (50%)
Total	601

Race and Ethnicity	Number of Cases (percent of total)
White	482 (80%)
American Indian, Alaska Native, Native Hawaiian, and Pacific Islander	78 (13%)
Asian	1 (<1%)
Black or African American	2 (<1%)

Race and Ethnicity
Other Race
Other Race
Undetermined/Under investigation
Total
Among those with ethnicity specified:
Hispanic/Latino
Not Hispanic/Latino

Number of Cases (percent of total)
10 (<1%)
28 (5%)
601
49 (7%)
504 (93%)

553

Current Status of Cases

Hospitalized

Deceased

Recovering

Recovered and released from isolation

Number of Cases (percent of total)

6 (1%)

6 (1%)

66 (11%)

510 (85%)

Total number of cases 601

Total

These tables include out-of-state cases who were diagnosed in Montana, as well as Montana residents whether they were diagnosed in MT or another state.