Coronavirus Disease 2019 (COVID-19)

Analysis of COVID-19 Cases in Montana as of 5/29/2020

Archive of COVID-19 Montana Analyses

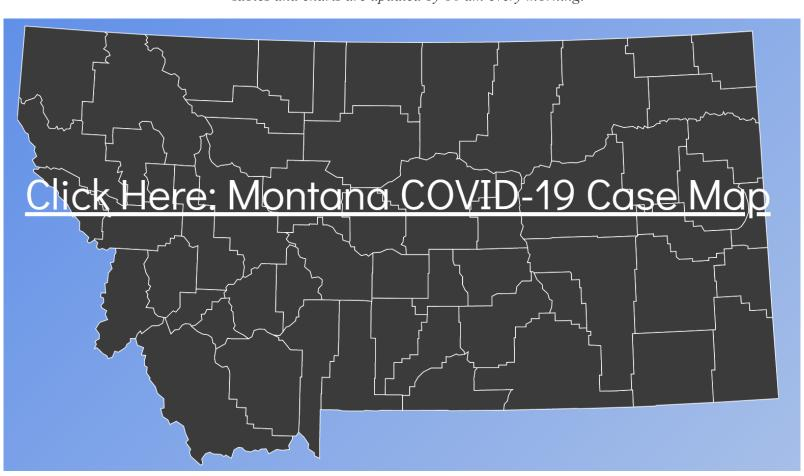


Demographic Information on Confirmed Cases

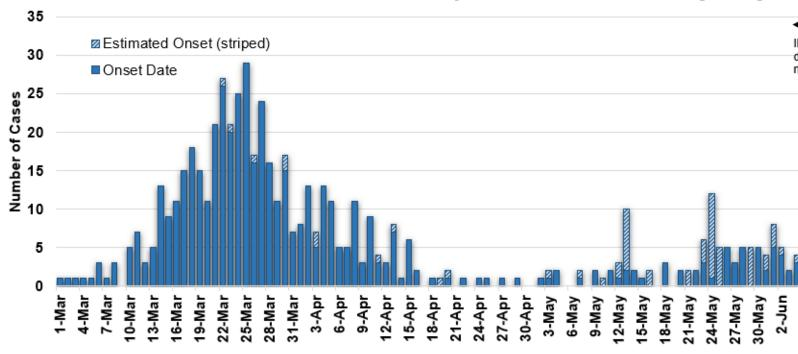
COVID-19 Cases in Montana Total Number of Cases - Number of Deaths

614 19

^{*} Tables and charts are updated by 10 am every morning.



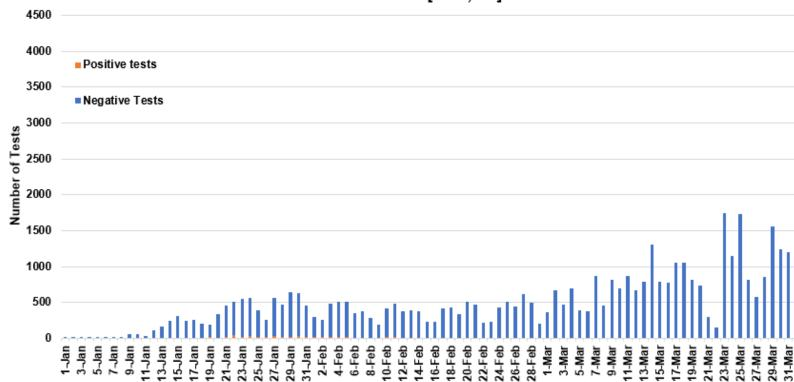
COVID-19 Cases in Montana by Date of Illness Onset, 2020 [N=614]



Data current as of 6/16/2020 8:00 am

Illness Onset Date

SARS-Cov-2 Testing at Montana Public Health Laboratory and Reference Laboratories, Montana 2020 [n=63,577]



Data current as of 6/16/2020 8:00am

Test Result Date

Number of Cases	Number of Deaths	Community Transmission*
1		•
47	2	Yes
4		
6		
	Number of Cases 1 47 4 6	Number of Cases Number of Deaths 1 47 2 4 6

County of Residence	Number of Cases	Number of Deaths	Community Transmission*
Cascade	19	2	Yes
Custer	13		
Deer Lodge	3		
Flathead	39	2	Yes
Gallatin	188	1	Yes
Glacier	6		
Golden Valley	3		
Hill	1		
Jefferson	3		
Lake	9		
Lewis and Clark	20		Yes
Liberty	1		
Lincoln	7	1	
Madison	8	1	
Meagher	1		
Missoula	42	1	Yes
Musselshell	1		
Park	8		
Pondera	2		
Ravalli	18		
Richland	3 7		
Roosevelt	7		
Rosebud	1		
Silver Bow	11		
Stillwater	3		
Toole	29	6	
Wheatland	1		
Yellowstone	109	3	Yes
Total	614	19	

* Community transmission - a community has identified cases who are unable to be linked with other known cases or travel. This status has been determined after consultation between state and local health departments.

Hospitalization Status	Number of Cases (percent of total)
Ever hospitalized	79 (13%)
Not hospitalized	532 (87%)
Under Investigation	3 (<1%)
Total	614

Age Group 0-9 years 10-19 20-29 years 30-39 years 40-49 years 50-59 years 60-69 years 70-79 years 80+ years Total Sex Female	Number of Cases (percent of total) 14 (2%) 41 (7%) 111 (18%) 105 (17%) 80 (13%) 101 (17%) 98 (15%) 43 (7%) 21 (4%) 614 Number of Cases (percent of total) 309 (50%)
Male	305 (50%)
Total	614

Race and Ethnicity	Number of Cases (percent of total)
White	495 (80%)
American Indian, Alaska Native, Native Hawaiian, and Pacific Islander	81 (13%)
Asian	1 (<1%)

Race and Ethnicity

Black or African American

Other Race

Undetermined/Under investigation

Total

Among those with ethnicity specified:

Hispanic/Latino

Number of Cases (percent of total)

2 (<1%)

25 (4%)

614

49 (9%)

Not Hispanic/Latino

522 (91%)

571

Current Status of Cases
Hospitalized
Deceased
Recovering
Recovered and released from isolation
Total number of cases

Number of Cases (percent of total)
7 (1%)
7 (1%)
53 (9%)
53 (9%)
614

These tables include out-of-state cases who were diagnosed in Montana, as well as Montana residents whether they were diagnosed in MT or another state.