### Coronavirus Disease 2019 (COVID-19)

#### Analysis of COVID-19 Cases in Montana as of 5/29/2020

### Archive of COVID-19 Montana Analyses



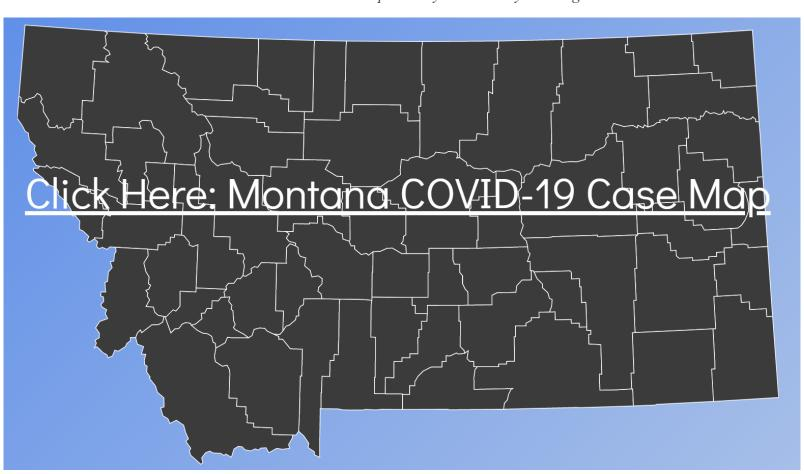
# Demographic Information on Confirmed Cases

COVID-19 Cases in Montana Total Number of Cases - Number of Deaths

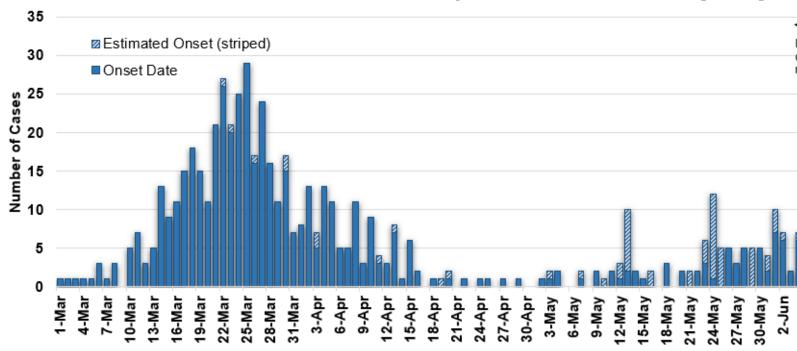
630

20

<sup>\*</sup> Tables and charts are updated by 10 am every morning.



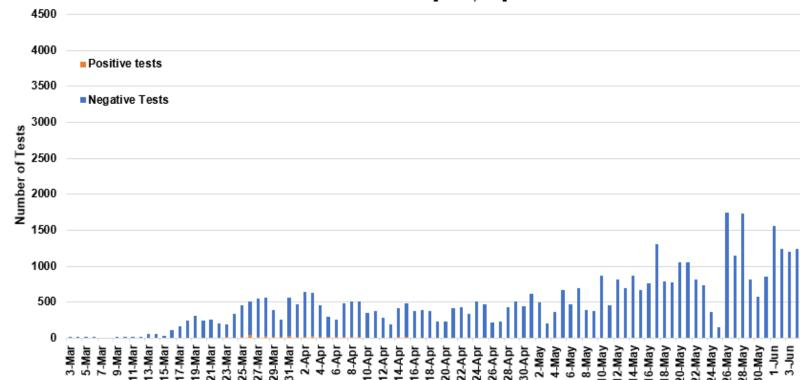
# COVID-19 Cases in Montana by Date of Illness Onset, 2020 [N=630]



Data current as of 6/17/2020 8:00 am

Illness Onset Date

SARS-Cov-2 Testing at Montana Public Health Laboratory and Reference Laboratories, Montana 2020 [n=65,515]



Data current as of 6/17/2020 8:00am

**Test Result Date** 

County of Residence	Number of Cases	Number of Deaths	Community Transmission*
Beaverhead	1		-
Big Horn	49	3	Yes
Broadwater	4		
Carbon	7		

County of Residence	Number of Cases	Number of Deaths	Community Transmission*
Cascade	20	2	Yes
Custer	19		
Deer Lodge	3		
Flathead	41	2	Yes
Gallatin	191	1	Yes
Glacier	6		
Golden Valley	3		
Hill	1		
Jefferson	3		
Lake	9		
Lewis and Clark	20		Yes
Liberty	1		
Lincoln	7	1	
Madison	8	1	
Meagher	1		
Missoula	44	1	Yes
Musselshell	1		
Park	8		
Pondera	2		
Ravalli	17		
Richland	3 7		
Roosevelt	7		
Rosebud	1		
Silver Bow	11		
Stillwater	3		
Toole	29	6	
Wheatland	1		
Yellowstone	109	3	Yes
Total	630	20	

\* Community transmission - a community has identified cases who are unable to be linked with other known cases or travel. This status has been determined after consultation between state and local health departments.

Hospitalization Status	Number of Cases (percent of total)
Ever hospitalized	78 (13%)
Not hospitalized	549 (87%)
Under Investigation	3 (<1%)
Total	630

Age Group 0-9 years 10-19 20-29 years 30-39 years 40-49 years 50-59 years 60-69 years 70-79 years 80+ years Total Sex Female	Number of Cases (percent of total) 14 (2%) 42 (7%) 117 (18%) 109 (17%) 85 (13%) 101 (17%) 98 (15%) 43 (7%) 21 (4%) 630  Number of Cases (percent of total) 316 (50%)
	316 (50%)
Male	314 (50%)
Total	630

Race and Ethnicity	Number of Cases (percent of total)
White	514 (82%)
American Indian, Alaska Native, Native Hawaiian, and Pacific Islander	83 (13%)
Asian	1 (<1%)

Race and Ethnicity

Black or African American

Other Race

Undetermined/Under investigation

Total

Among those with ethnicity specified:

Hispanic/Latino

Not Hispanic/Latino

Total

Solution

So

Current Status of Cases

Hospitalized

Deceased

Recovering

Recovered and released from isolation

Total number of cases

Number of Cases (percent of total)

5 (1%)

67 (3%)

67 (11%)

538 (85%)

630

These tables include out-of-state cases who were diagnosed in Montana, as well as Montana residents whether they were diagnosed in MT or another state.