Coronavirus Disease 2019 (COVID-19)

Analysis of COVID-19 Cases in Montana as of 06/12/2020

Archive of COVID-19 Montana Analyses

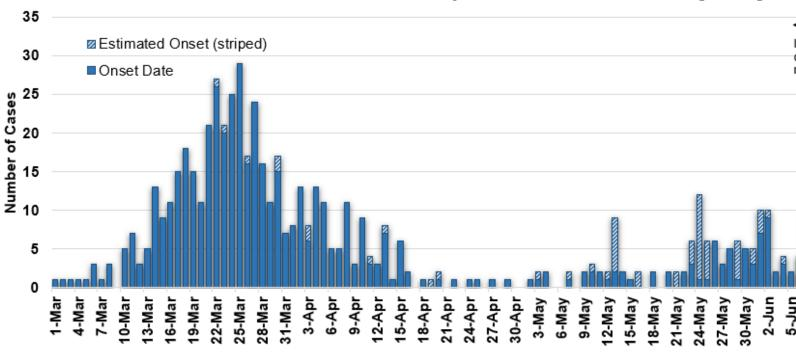
Demographic Information on Confirmed Cases

COVID-19 Cases in Montana Total Number of Cases - Number of Deaths

666 20

* Tables and charts are updated by 10 am every morning.

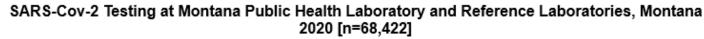


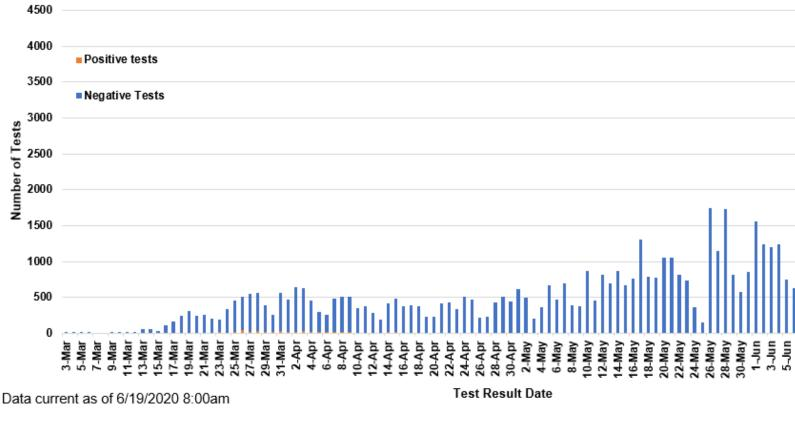


Data current as of 6/19/2020 8:00 am

Illness Onset Date

COVID-19 Cases in Montana by Date of Illness Onset, 2020 [N=666]





County of Residence	Number of Cases	Number of Deaths	Community Transmission*
Beaverhead Big Horn	1 53	3	Yes
Broadwater	4		
Carbon	10		

County of ResidenceNumber of CasesNumber of DeathsCommunity Transmission*Cascade202YesCuster202Deer Lodge3-Fergus2-Flathead452Galatin1971Glacier6Golden Valley3Hill1Jefferson3Lake10Lewis and Clark22YesLiberty1Lincoln7Madison8Meagher1Missoula461YesMusselshell1Park8Pondera2	
Deer Lodge3Fergus2Flathead452YesGallatin1971YesGlacier6Golden Valley3Hill1Jefferson3Lake10Lewis and Clark22YesLiberty1Lincoln71Madison81Meagher1Missoula461YesMusselshell1Park8	
Fergus2Flathead452YesGallatin1971YesGlacier66Golden Valley3-Hill11Jefferson3-Lake10-Lewis and Clark22YesLiberty1-Lincoln71Madison81Meagher1YesMusselshell1Park8	
Fergus2Flathead452YesGallatin1971YesGlacier66Golden Valley3-Hill11Jefferson3-Lake10-Lewis and Clark22YesLiberty1-Lincoln71Madison81Meagher1YesMusselshell1Park8	
Flathead452YesGallatin1971YesGlacier6Golden Valley3Hill1Jefferson3Lake10Lewis and Clark22YesLiberty1Lincoln71Madison81Meagher1YesMusselshell1YesMusselshell1Park8	
Glacier6Golden Valley3Hill1Jefferson3Lake10Lewis and Clark22YesLiberty1Lincoln7Madison81Meagher1Missoula461YesMusselshell1Park8	
Golden Valley3Hill1Jefferson3Lake10Lewis and Clark22Liberty1Lincoln7Madison81Meagher1Missoula46Musselshell1Park8	
Golden Valley3Hill1Jefferson3Lake10Lewis and Clark22Liberty1Lincoln7Madison81Meagher1Missoula46Musselshell1Park8	
Hill1Jefferson3Lake10Lewis and Clark22Liberty1Lincoln7Madison81Meagher1Missoula46Musselshell1Park8	
Lake10Lewis and Clark22YesLiberty11Lincoln71Madison81Meagher1YesMissoula461YesMusselshell1YesPark81	
Lewis and Clark22YesLiberty1Lincoln7Madison81Meagher1Missoula46Musselshell1Park8	
Liberty1Lincoln71Madison81Meagher11Missoula461YesMusselshell18Park81	
Lincoln71Madison81Meagher1Missoula461Musselshell1Park8	
Lincoln71Madison81Meagher1Missoula461Musselshell1Park8	
Meagher1Missoula461Musselshell1Park8	
Missoula461YesMusselshell1Park8	
Missoula461YesMusselshell1Park8	
Park 8	
Park 8 Pondera 2	
Pondera 2	
Ravalli 17	
Richland 5 Roosevelt 7	
Rosebud 3	
Silver Bow 11	
Stillwater 3	
Toole 29 6	
Valley 1	
Wheatland 1	
Yellowstone 115 3 Yes	
Total 666 20	

* Community transmission - a community has identified cases who are unable to be linked with other known cases or travel. This status has been determined after consultation between state and local health departments.

Hospitalization Status Ever hospitalized Not hospitalized Under Investigation Total

Number of Cases (percent of total) 82 (12%) 582 (87%) 2 (<1%) 666

Age Group 0-9 years 10-19 20-29 years 30-39 years 40-49 years 50-59 years 60-69 years 70-79 years 80+ years Total Sex Female Male	Number of Cases (percent of total) 19 (3%) 43 (6%) 122 (18%) 116 (17%) 89 (13%) 101 (15%) 106 (16%) 49 (7%) 21 (3%) 666 Number of Cases (percent of total) 335 (50%) 331 (50%)
Total	331 (50%) 666

Race and Ethnicity American Indian, Alaska Native, Native Hawaiian, and I Asian Black or African American Other Race Undetermined/Under investigation Total Among those with ethnicity specified: Hispanic/Latino Not Hispanic/Latino Total	Pacific Islander Number of Cases (percent of total) 88 (13%) 1 (<1%) 3 (<1%) 9 (<1%) 22 (3%) 666 54 (8%) 583 (92%) 637
Current Status of Cases	Number of Cases (percent of total)
Hospitalized	9 (1%)
Deceased	20 (3%)
Recovering	91 (14%)
Recovered and released from isolation	546 (82%)
Total number of cases	666

These tables include out-of-state cases who were diagnosed in Montana, as well as Montana residents whether they were diagnosed in MT or another state.