

Sheila Hogan, Director

Children/Families		
Disabilities		
Seniors		
Health		

Home » Public Health & Safety » Communicable Disease Epidemiology » Diseases A to Z » Coronavirus » Demographics

Coronavirus Disease 2019 (COVID-19)

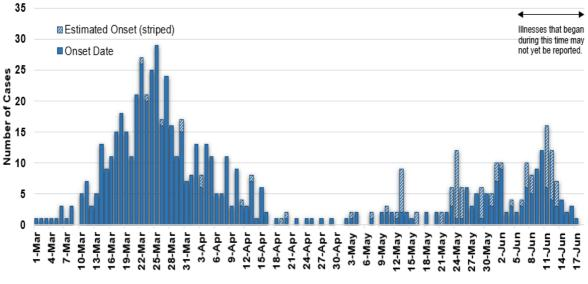
Analysis of COVID-19 Cases in Montana as of 06/12/2020

Archive of COVID-19 Montana Analyses

Demographic Information on Confirmed Cases

COVID-19 Cases in Montana		
Total Number of Cases	666	
- Number of Deaths	20	

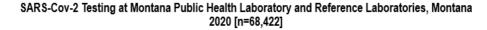
* Tables and charts are updated by 10 am every morning.

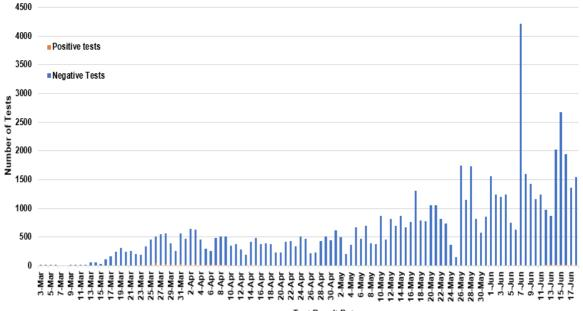


COVID-19 Cases in Montana by Date of Illness Onset, 2020 [N=666]

Data current as of 6/19/2020 8:00 am

Illness Onset Date





County of Number of Number of Community Transmission* Residence Deaths Cases Beaverhead 1 Big Horn Yes 53 3 Broadwater 4 Carbon 10 Cascade 20 2 Yes Custer 20 Deer Lodge 3 Fergus 2 Flathead 2 Yes 45

Data current as of 6/19/2020 8:00am

Test Result Date

County of Residence	Number of Cases	Number of Deaths	Community Transmission*
Gallatin	197	1	Yes
Glacier	6		
Golden Valley	3		
Hill	1		
Jefferson	3		
Lake	10		
Lewis and Clark	22		Yes
Liberty	1		
Lincoln	7	1	
Madison	8	1	
Meagher	1		
Missoula	46	1	Yes
Musselshell	1		
Park	8		
Pondera	2		
Ravalli	17		
Richland	5		
Roosevelt	7		
Rosebud	3		
Silver Bow	11		
Stillwater	3		
Toole	29	6	
Valley	1		
Wheatland	1		
Yellowstone	115	3	Yes
Total	666	20	

* Community transmission - a community has identified cases who are unable to be linked with other known cases or travel. This status has been determined after consultation between state and local health departments.

Hospitalization Status	Number of Cases (percent of total)
Ever hospitalized	82 (12%)
Not hospitalized	582 (87%)
Under Investigation	2 (<1%)
Total	666

	Number of Cases (percent of total)	
0-9 years	19 (3%)	

	Age Grouj	þ	Number of Cases (percent of total)
	10-19		43 (6%)
	20-29 years 30-39 years		122 (18%)
			116 (17%)
	40-49 years		89 (13%)
	50-59 years		101 (15%)
	60-69 years		106 (16%)
	70-79 years		49 (7%)
	80+ years		21 (3%)
	Total		666
			umber of Cases (percent ² total)
F	Female 335 (50%)		
N	Iale	e 331 (50%)	
Т	otal 666		

Race and Ethnicity	Number of Cases (percent of total)
White	543 (82%)
American Indian, Alaska Native, Native Hawaiian, and Pacific Islander	88 (13%)
Asian	1 (<1%)
Black or African American	3 (<1%)
Other Race	9 (<1%)
Undetermined/Under investigation	22 (3%)
Total	666
Among those with ethnicity specified:	
Hispanic/Latino	54 (8%)
Not Hispanic/Latino	583 (92%)
Total	637

Current Status of Cases

Current Status of Cases	Number of Cases (percent of total)	
Hospitalized	9 (1%)	
Deceased	20 (3%)	
Recovering	91 (14%)	
Recovered and released from isolation	546 (82%)	
Total number of cases	666	

These tables include out-of-state cases who were diagnosed in Montana, as well as Montana residents whether they were diagnosed in MT or another state.



Communicable Disease Epidemiology Staff Listing

To submit a question or comment to the Communicable Disease Epidemiology Program,

please click on the suggestion box to access our online form.

Diseases A-Z

Disease Reporting

/ Data and Reports

Contact Us

Other Program Areas

Tuberculosis (TB)

Healthcare Associated Infections (HAI)

Sexually Transmitted Diseases (HIV/STD)

👞 Antimicrobial Resistance

Follow DPHHS

The DPHHS CDEpi Section mission is to create, maintain, support, and strengthen routine surveillance and detection systems and epidemiological investigation processes, as well as to expand these systems and processes in response to incidents of public health significance.

Nondiscrimination Notice/Policy

Notice of Use of Protected Health Information

Disclaimer

Contact Webmaster

Language Assistance Available Español | Deutsch | 繁體中文 | 日本語 | Tagalog | Français | Русский | 한국어 | العربية | ไทย | Norsk | Tiếng Việt | український | Pennsilfaanisch Deitsch | Italiano