Coronavirus Disease 2019 (COVID-19)

Analysis of COVID-19 Cases in Montana as of 06/12/2020

Archive of COVID-19 Montana Analyses



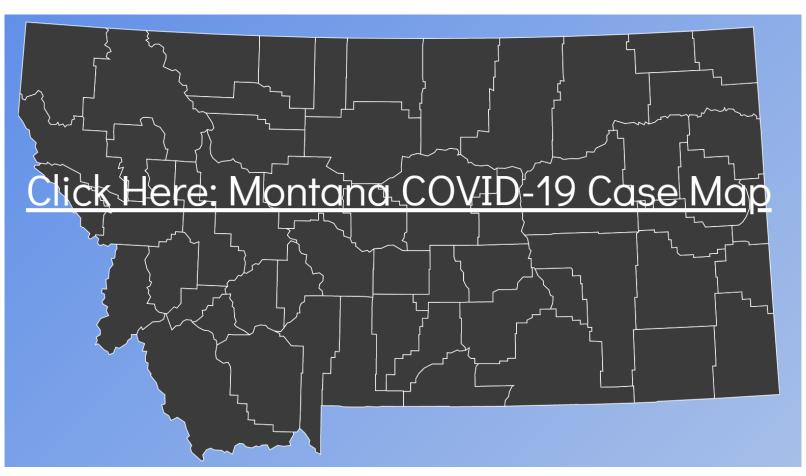
Demographic Information on Confirmed Cases

COVID-19 Cases in Montana Total Number of Cases - Number of Deaths

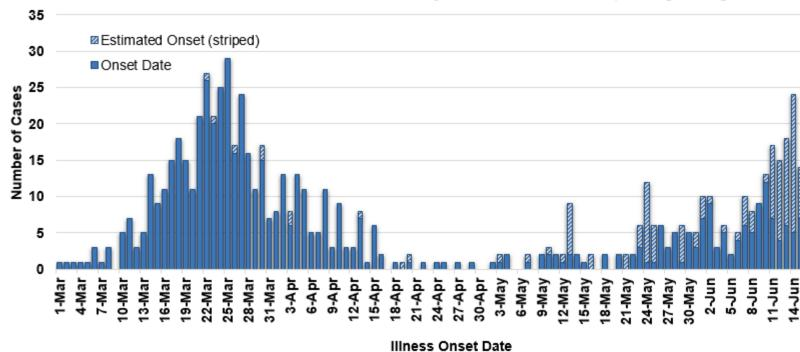
740

21

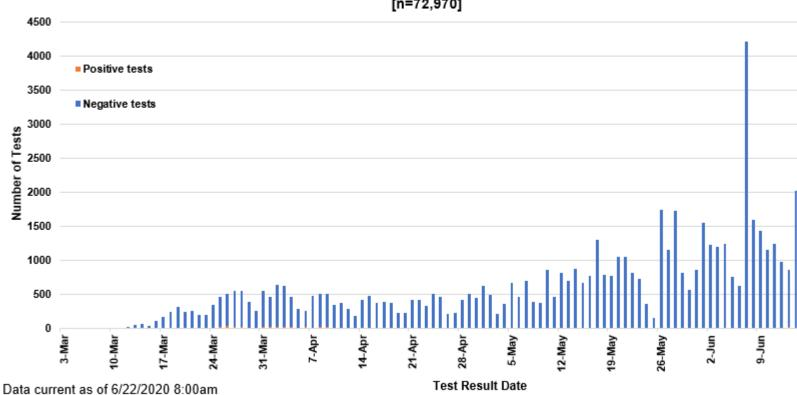
^{*} Tables and charts are updated by 10 am every morning.



COVID-19 Cases in Montana by Date of Illness Onset, 2020 [N=740]



SARS-Cov-2 Testing at Montana Public Health Laboratory and Reference Laboratories, Montana 2020 [n=72,970]



County of Residence Beaverhead	Number of Cases	Number of Deaths	Community Transmission*
Big Horn	69	3	Yes
Broadwater Carbon	5 15		
Cascade Custer	22 22	2	Yes

County of Residence	Number of Cases	Number of Deaths	Community Transmission*
Dawson	1		J
Deer Lodge	3		
Fergus	3 2		
Flathead	48	2	Yes
Gallatin	213	1	Yes
Glacier	7		
Golden Valley	3		
Hill	1		
Jefferson	3		
Lake	12		
Lewis and Clark	23		Yes
Liberty	1		
Lincoln	7	1	
Madison	8	1	
Meagher	1		
Missoula	49	1	Yes
Musselshell	1		
Park	9		
Pondera	2		
Ravalli	17		
Richland	8 7		
Roosevelt	7		
Rosebud	7		
Silver Bow	11		
Stillwater	4		
Toole	31	6	
Valley	1		
Wheatland	1		
Yellowstone	125	4	Yes
Total	740	21	

^{*} Community transmission - a community has identified cases who are unable to be linked with other known cases or travel. This status has been determined after consultation between state and local health departments.

Number of Cases (percent of total)
90 (12%)
646 (87%)
4 (<1%)
740

Age Group	Number of Cases (percent of total)
0-9 years	23 (3%)
10-19	59 (8%)
20-29 years	133 (18%)
30-39 years	128 (18%)
40-49 years	92 (12%)
50-59 years	113 (15%)
60-69 years	116 (16%)
70-79 years	55 (7%)
80+ years	21 (3%)
Total	740
Sex	Number of Cases (percent of total)
Female	374 (50%)
Male	366 (50%)
Total	740

Number of Cases (percent of total) 554 (75%) Race and Ethnicity 103 (14%)

American Indian, Alaska Native, Native Hawaiian, and Pacific Islander

Race and Ethnicity	Number of Cases (percent of total)
Asian	1 (<1%)
Black or African American	3 (<1%)
Other Race	11 (1%)
Undetermined/Under investigation	68 (9%)
Total	740
Among those with ethnicity specified:	
Hispanic/Latino	55 (8%)
Not Hispanic/Latino	596 (92%)
Total	651

Current Status of Cases	Number of Cases (percent of total)
Hospitalized	15 (2%)
Deceased	21 (3%)
Recovering	156 (21%)
Recovered and released from isolation	548 (74%)
Total number of cases	740

These tables include out-of-state cases who were diagnosed in Montana, as well as Montana residents whether they were diagnosed in MT or another state.