### Coronavirus Disease 2019 (COVID-19)

#### Analysis of COVID-19 Cases in Montana as of 06/12/2020

#### Archive of COVID-19 Montana Analyses

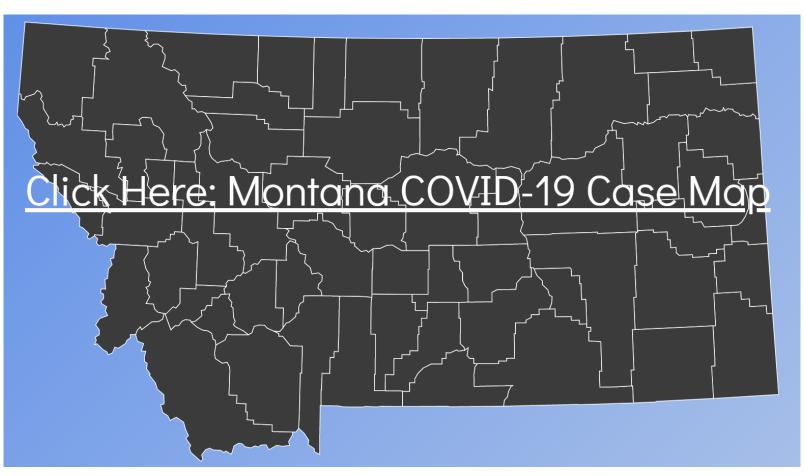


## Demographic Information on Confirmed Cases

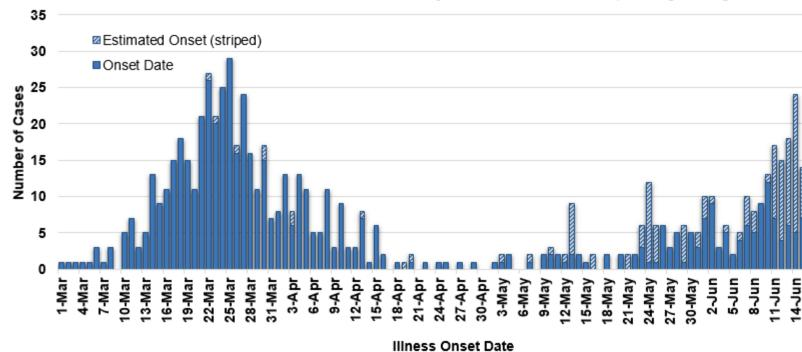
COVID-19 Cases in Montana Total Number of Cases - Number of Deaths

734 21

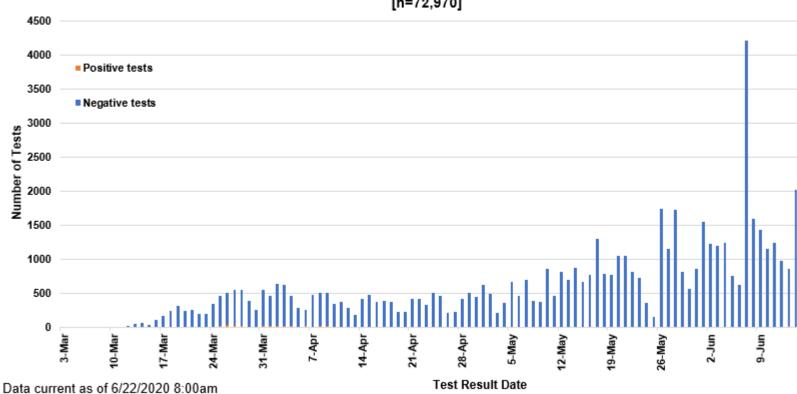
<sup>\*</sup> Tables and charts are updated by 10 am every morning.



# COVID-19 Cases in Montana by Date of Illness Onset, 2020 [N=740]



SARS-Cov-2 Testing at Montana Public Health Laboratory and Reference Laboratories, Montana 2020 [n=72,970]



County of Residence	Number of Cases	Number of Deaths	Community Transmission*
Beaverhead Big Horn	63	3	Yes
Broadwater	5		
Carbon Cascade	15 22	2	Yes
Custer	22	_	100

County of Residence	Number of Cases	Number of Deaths	Community Transmission*
Dawson	1		,
Deer Lodge	3		
Fergus	3 2		
Flathead	48	2	Yes
Gallatin	213	1	Yes
Glacier	7		
Golden Valley	3 1		
Hill			
Jefferson	3		
Lake	12		
Lewis and Clark	23		Yes
Liberty	1		
Lincoln	7	1	
Madison	8	1	
Meagher	1		
Missoula	49	1	Yes
Musselshell	1		
Park	9		
Pondera	2		
Ravalli	17		
Richland	8		
Roosevelt	7		
Rosebud	7		
Silver Bow	11		
Stillwater	4		
Toole	31	6	
Valley	1		
Wheatland	1		
Yellowstone	125	4	Yes
Total	734	21	

<sup>\*</sup> Community transmission - a community has identified cases who are unable to be linked with other known cases or travel. This status has been determined after consultation between state and local health departments.

Number of Cases (percent of total)
89 (12%)
642 (87%)
3 (<1%)
740

Age Group	Number of Cases (percent of total)
0-9 years	23 (3%)
10-19	55 (7%)
20-29 years	133 (18%)
30-39 years	127 (17%)
40-49 years	92 (12%)
50-59 years	113 (15%)
60-69 years	115 (16%)
70-79 years	55 (7%)
80+ years	21 (3%)
Total	734
Sex	Number of Cases (percent of total)
Female	371 (50%)
Male	363 (50%)
Total	734

Race and Ethnicity
White
American Indian, Alaska Native, Native Hawaiian, and Pacific Islander

Number of Cases (percent of total)
558 (76%)
97 (13%)

Race and Ethnicity	Number of Cases (percent of total)
Asian	1 (<1%)
Black or African American	3 (<1%)
Other Race	11 (1%)
Undetermined/Under investigation	64 (9%)
Total	734
Among those with ethnicity specified:	
Hispanic/Latino	55 (7%)
Not Hispanic/Latino	600 (91%)
Total	656

Current Status of Cases	Number of Cases (percent of total)
Hospitalized	13 (2%)
Deceased	21 (3%)
Recovering	150 (20%)
Recovered and released from isolation	550 (75%)
Total number of cases	734

These tables include out-of-state cases who were diagnosed in Montana, as well as Montana residents whether they were diagnosed in MT or another state.