Coronavirus Disease 2019 (COVID-19)

Analysis of COVID-19 Cases in Montana as of 06/12/2020

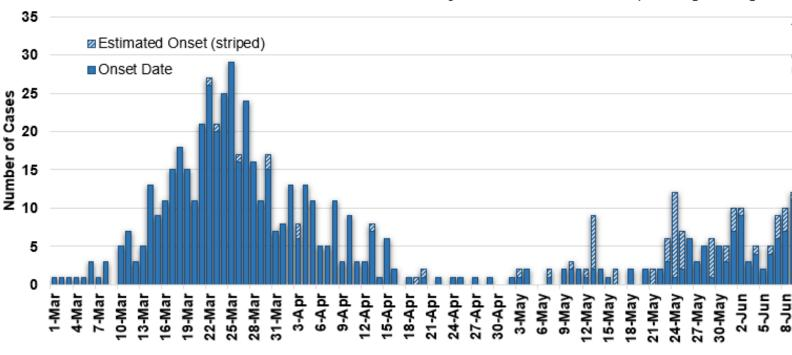
Archive of COVID-19 Montana Analyses

Demographic Information on Confirmed Cases

COVID-19 Cases in Montana	
Total Number of Cases	743
- Number of Deaths	21

* Tables and charts are updated by 10 am every morning.

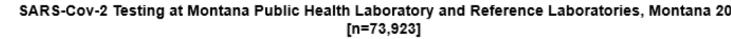


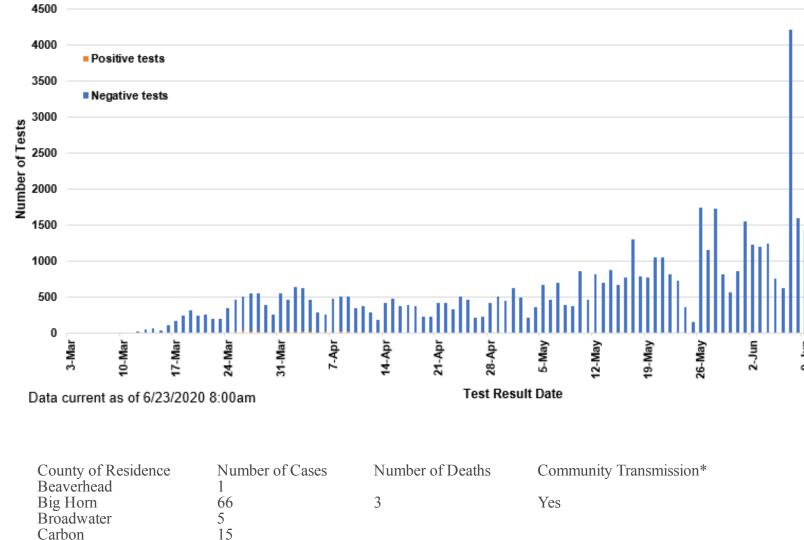


Data current as of 6/23/2020 8:00 am

Carbon

Illness Onset Date





COVID-19 Cases in Montana by Date of Illness Onset, 2020 [N=743]

County of Residence	Number of Cases	Number of Deaths	Community Transmission*
Cascade	25	2	Yes
Custer	22		
Dawson	2		
Deer Lodge	2 3		
Fergus	2		
Flathead	48	2	Yes
Gallatin	213	2	Yes
Glacier	7		
Golden Valley	3		
Hill	1		
Jefferson	3		
Lake	12		
Lewis and Clark	24		Yes
Liberty	1		
Lincoln	7	1	
Madison	8	1	
Meagher	1		
Missoula	49	1	Yes
Musselshell	1		
Park	9		
Pondera	2		
Ravalli	17		
Richland	8		
Roosevelt	7		
Rosebud	7		
Silver Bow	11		
Stillwater	4		
Toole	31	6	
Valley	1	-	
Wheatland	1		
Yellowstone	126	4	Yes
Total	743	21	

* Community transmission - a community has identified cases who are unable to be linked with other known cases or travel. This status has been determined after consultation between state and local health departments.

Number of Cases (percent of total)
91 (12%)
651 (88%)
1 (< 1%)
743

Age Group	Number of Cases (percent of total)
0-9 years	24 (3%)
10-19	57 (7%)
20-29 years	133 (18%)
30-39 years	130 (17%)
40-49 years	92 (12%)
50-59 years	113 (15%)
60-69 years	118 (16%)
70-79 years	55 (7%)
80+ years	21 (3%)
Totaĺ	743
Sex	Number of Cases (percent of total)
Female	375 (50%)
Male	368 (50%)
Total	743

Race and Ethnicity White American Indian, Alaska Native, Native Hawaiian, ar Asian Black or African American Other Race Undetermined/Under investigation Total Among those with ethnicity specified: Hispanic/Latino Not Hispanic/Latino Total	nd Pacific Islander	Number of Cases (percent of total) 573 (77%) 105 (14%) 1 (<1%) 3 (<1%) 11 (1%) 50 (7%) 743 56 (8%) 629 (92%) 683
Current Status of Cases Hospitalized Deceased Recovering Recovered and released from isolation Total number of cases	Number of Cas 15 (2%) 21 (3%) 141 (19%) 566 (76%) 743	ses (percent of total)

These tables include out-of-state cases who were diagnosed in Montana, as well as Montana residents whether they were diagnosed in MT or another state.